

Prairie View A&M Foundation exists to develop a culture of philanthropy among Prairie View A&M University Alumni and Friends, while supporting the University to provide world-class Education, Research, Athletics and Community Outreach.

A Note from our Vice-Chariman

Dear Friends

The Prairie View A&M Foundation is again pleased to present the 2018-2019 Financial Report and Audit for your review. We have completed another year of modest growth and continued fiscal control.

The seven Trustees added to the Board in the prior year have shown that their talents fit the needs of the Board. Their contributions have been monumental and substantial in helping grow the revenue, reach and support to Prairie View A&M University.

We continue to improve the interface with the University's Office of Development, as well as improve the efficiencies within our own staffing and work processes. Finding and getting the needed support to the Students and the University is our top priority. The Foundation's efforts have shifted to support the President's priorities of increased faculty strength, student success and improved financial aid. Growth is reflected in these areas from donations received from Alumni private donors and grants written by the University passed through the Prairie View A&M Foundation.

We thank each of you for your support throughout the year and ask that you continue to keep PVAMF on your giving list.

Thank you,

Vice-Chariman of Operations

Prairie View A&M Foundation

Prairie View A&M Foundation Trustees




Chairman and President




Vice Chair/Vice President Strategy



Vice Chair/Vice President Operations



Secretary




Treasurer



MARVIN D. **BRAILSFORD**

Emeritus




Emeritus



















Emeritus











The Prairie View A&M Foundation envisions Alumni supporting and ensuring this University of "first class" continues as a beacon of hope and a threshold to greatness—"The Legacy Continues..."

(A Texas Nonprofit Corporation)

Independent Auditor's Report and Financial Statements

December 31, 2019 and 2018

(A Texas Nonprofit Corporation)

TABLE OF CONTENTS

DECEMBER 31, 2019 AND 2018

	Page <u>Number</u>
INDEPENDENT AUDITOR'S REPORT	1
FINANCIAL STATEMENTS	
Statements of Financial Position	3
Statement of Activities – 2019	4
Statement of Activities – 2018	5
Statement of Functional Expenses – 2019	6
Statement of Functional Expenses – 2018	7
Statements of Cash Flows	8
NOTES TO THE FINANCIAL STATEMENTS	9



INDEPENDENT AUDITOR'S REPORT

To the Board of Trustees of Prairie View A&M Foundation

We have audited the accompanying financial statements of the Prairie View A&M Foundation (the "Foundation"), a Texas nonprofit corporation, which comprise the statements of financial position as of December 31, 2019 and 2018, and the related statements of activities, functional expenses and statements of cash flows for the years then ended, and the related notes to the financial statements.

Management's Responsibility for the Financial Statements

Management is responsible for the preparation and fair presentation of these financial statements in accordance with accounting principles generally accepted in the United States of America; this includes the design, implementation, and maintenance of internal control relevant to the preparation and fair presentation of financial statements that are free from material misstatement, whether due to fraud or error.

Auditor's Responsibility

Our responsibility is to express an opinion on these financial statements based on our audits. We conducted our audits in accordance with auditing standards generally accepted in the United States of America. Those standards require that we plan and perform the audit to obtain reasonable assurance about whether the financial statements are free of material misstatement.

An audit involves performing procedures to obtain audit evidence about the amounts and disclosures in the financial statements. The procedures selected depend on the auditor's judgment, including the assessment of the risks of material misstatement of the financial statements, whether due to fraud or error. In making those risk assessments, the auditors consider internal control relevant to the Foundation's preparation and fair presentation of the financial statements in order to design audit procedures that are appropriate in the circumstances, but not for the purpose of expressing an opinion on the effectiveness of the Foundation's internal control. Accordingly, we express no such opinion. An audit also includes evaluating the appropriateness of accounting policies used and the reasonableness of significant accounting estimates made by management, as well as evaluating the overall presentation of the financial statements.

4828 Loop Central, Suite 1000 Houston, TX 77081 Phone: 713.968.1600 Fax: 713.968.1601

We believe that the audit evidence we have obtained is enough and appropriate to provide a basis for our audit opinion.

MJ

Opinion

In our opinion, the financial statements referred to above present fairly, in all material respects, the financial position of the Foundation as of December 31, 2019 and 2018, and the changes in its net assets and its cash flows for the years then ended in conformity with accounting principles generally accepted in the United States of America.

Houston, Texas July 15, 2020

McConnell of Jones

(A Texas Nonprofit Corporation)

STATEMENTS OF FINANCIAL POSITION

AS OF DECEMBER 31, 2019 AND 2018

	2019	2018
ASSETS		
Current Assets:		
Cash	\$ 1,021,162	\$ 1,112,061
Investments	392,997	105,182
Promises to give	116,791	286,061
Other receivables	7,846	7,846
Total current assets	1,538,796	1,511,150
Noncurrent Assets:		
Promises to give, net of unamortized discount	-	37,601
Property and equipment, net	6,551	2,112
Total noncurrent assets	6,551	39,713
TOTAL ASSETS	\$ 1,545,347	\$ 1,550,863
LIABILITIES AND NET ASSETS		
Current Liabilities:		
Accounts payable and accrued liabilities	\$ 1,241	\$ 2,687
Related party payable	173,156	245,730
Total current liabilities	174,397	248,417
Total liabilities	174,397	248,417
Net Assets:		
Net assets without donor restrictions	635,056	382,499
Net assets with donor restrictions	735,894	919,947
Total net assets	1,370,950	1,302,446
TOTAL LIABILITIES AND NET ASSETS	\$ 1,545,347	\$ 1,550,863

(A Texas Nonprofit Corporation)

STATEMENT OF ACTIVITIES

	Net assets without donor restrictions	Net assets with donor restrictions	Total
REVENUES			
Contributions	\$ 299,092	400,376	\$ 699,468
Investment loss	41,307	-	41,307
Gala revenue net of direct donor benefits \$66,476	160,033	-	160,033
Net assets released from restrictions	584,429	(584,429)	
TOTAL REVENUES AND SUPPORT	1,084,861	(184,053)	900,808
EXPENSES			
Program Services:			
Distribution to the University	584,429		584,429
Total program services	584,429		584,429
Support Services:			
General and administrative expenses	247,875		247,875
Total support services	247,875		247,875
TOTAL EXPENSES	832,304		832,304
CHANGE IN NET ASSETS	252,557	(184,053)	68,504
NET ASSETS, BEGINNING OF YEAR	382,499	919,947	1,302,446
NET ASSETS, END OF YEAR	\$ 635,056	\$ 735,894	\$ 1,370,950

(A Texas Nonprofit Corporation)

STATEMENT OF ACTIVITIES

	Net assets without don restriction	or donor	Total
REVENUES			
Contributions	\$ 301,4	50 653,268	\$ 954,718
In-kind revenue	1	10 -	110
Investment income	(5,5	35) -	(5,535)
Gala revenue net of direct donor benefits \$43,889	151,1		151,111
Other income	1,9	- 01	1,901
Net assets released from restrictions	831,1	50 (831,150)	
TOTAL REVENUES AND SUPPORT	1,280,1	87 (177,882)	1,102,305
EXPENSES			
Program Services:			
Distribution to the University	831,1	50 -	831,150
Total program services	831,1	50 -	831,150
Support Services:			
General and administrative expenses	256,3	36 -	256,336
Total support services	256,3	36 -	256,336
TOTAL EXPENSES	1,087,4	86 -	1,087,486
CHANGE IN NET ASSETS	192,7	01 (177,882)	14,819
NET ASSETS, BEGINNING OF YEAR NET ASSETS, END OF YEAR	189,7 \$ 382,4		1,287,627 \$ 1,302,446
THE TANKE OF THE CO.	Ψ 302, 1	Ψ /1/,/-1	Ψ 1,302, 170

(A Texas Nonprofit Corporation)

STATEMENT OF FUNCTIONAL EXPENSES

	2019							
			A	dministration				
	F	Program		& Support	Ft	ındraising		TOTAL
Distributions to University - Sports Complex	\$	156,196	\$	-	\$	-	\$	156,196
Distributions to University - Scholarships		427,834		-		-		427,834
Distributions to University - Athletics		399		-		-		399
Accounting and audit services		-		74,325		-		74,325
Fundraising fees and expenses		-		-		23,332		23,332
Outside contract services		-		14,399		16,480		30,879
Bank charges and fees		-		7,294				7,294
Printing, postage and office supplies		-		2,391		3,739		6,130
Telephone and telecommunications		-		3,411		119		3,530
Payroll and related expenses		-		28,727		42,611		71,338
Insurance		-		1,046		-		1,046
Web development		-		-		1,355		1,355
Marketing and advertising		-		-		19,177		19,177
Conference, convention and meetings		-		1,103		750		1,853
Travel, meals and entertainment		-		3,462		296		3,758
Others		<u>-</u>		3,858		_		3,858
Total expenses	\$	584,429	\$	140,016	\$	107,859	\$	832,304

(A Texas Nonprofit Corporation)

STATEMENT OF FUNCTIONAL EXPENSES

^	n	4	n

	2018						
			A	dministration			
	1	Program		& Support	Fu	ndraising	TOTAL
Distributions to University - Sports Complex	\$	156,103	\$	-	\$	-	\$ 156,103
Distributions to University - Scholarships		673,507		-		-	673,507
Distributions to University - Athletics		1,540		-		-	1,540
Accounting and audit services		-		56,725		-	56,725
Fundraising fees and expenses		-		-		30,311	30,311
Outside contract services		-		150		-	150
Bank charges and fees		-		11,810			11,810
Printing, postage and office supplies		-		7,062		5,065	12,127
Telephone and telecommunications		-		2,778		-	2,778
Payroll and related expenses		-		30,279		41,125	71,404
Insurance		-		1,040		177	1,217
Web development		-		-		5,530	5,530
Marketing and advertising		-		2,505		42,131	44,636
Conference, convention and meetings		-		282		-	282
Travel, meals and entertainment		-		2,429		4,774	7,203
Others		-		3,665		8,498	12,163
Total expenses	\$	831,150	\$	118,725	\$	137,611	\$ 1,087,486

(A Texas Nonprofit Corporation)

STATEMENTS OF CASH FLOWS

FOR THE YEARS ENDED DECEMBER 31, 2019 AND 2018

	2019		 2018	
CASH FLOWS FROM OPERATING ACTIVITIES				
Change in net assets	\$	68,504	\$ 14,819	
Adjustments to reconcile change in net assets to net cash provided by operating activities:				
Amortization of discount on promises to give		(4,959)	(12,662)	
Decrease in promises to give		211,830	123,592	
Decrease in other receivables		=	1,899	
Decrease in accounts payable and accrued liabilities		(1,446)	(24,353)	
Increase/(decrease) in related party payable		(72,574)	 38,721	
Total adjustments		132,851	127,197	
Net cash provided by operations	\$	201,355	\$ 142,016	
CASH FLOWS FROM INVESTING ACTIVITIES				
Sales of investments		112,599	133,812	
Purchases of investments		(400,414)	(128,744)	
Purchases of fixed assets		(4,439)		
Net cash provided by/(used in) investing activities		(292,254)	 5,068	
NET CHANGE IN CASH		(90,899)	147,084	
CASH, BEGINNING OF YEAR		1,112,061	964,977	
CASH, END OF YEAR	\$	1,021,162	\$ 1,112,061	

(A Texas Nonprofit Corporation)

NOTES TO THE FINANCIAL STATEMENTS

FOR THE YEARS ENDED DECEMBER 31, 2019 AND 2018

1. NATURE OF ACTIVITIES AND SUMMARY OF SIGNIFICANT ACCOUNTING POLICIES

Organization and Business

Prairie View A&M Foundation (the "Foundation") is a Texas nonprofit corporation established in February 2009. The Foundation was formed to solicit, receive, invest, administer and recognize gifts which support the educational, research and service missions of Prairie View A&M University (the "University"). The Foundation operates for the exclusive benefit of the University. The Foundation is primarily supported by private gifts, bequests and donations from individuals and private organizations.

Basis of Accounting

The financial statements of the Foundation are prepared on the accrual basis of accounting in accordance with accounting principles generally accepted in the United States of America (U.S. GAAP).

Financial Statement Presentation

The Foundation's financial statements are presented in accordance with the Financial Accounting Standards Board's (FASB) Accounting Standards Codification (ASC) Topic 958-205, *Not-For-Profit Entities, Presentation of Financial Statements*. Under FASB ASC Topic 958-205, the Foundation is required to report information regarding its financial position and activities according to three classes of net assets:

Net assets without donor restrictions – These are resources that are not subject to donor-imposed stipulations and can be used for the general operations of the Foundation.

Net assets with donor restrictions – These are resources that are subject to donor-imposed stipulations that may or will be met, either by actions of the Foundation and/or the passage of time.

In addition, the Foundation is required by FASB ASC Topic 958-205 to present statements of activities, functional expenses and cash flows.

Revenue Recognition

Revenues from contributions, donations and other sources are recognized as unrestricted or restricted revenues when received or unconditionally promised by a third party. Conditional promises to give cash or other assets are not recognized until received. Development fees are recognized as unrestricted revenues when related contributions are received. Revenues from

(A Texas Nonprofit Corporation)

NOTES TO THE FINANCIAL STATEMENTS

FOR THE YEARS ENDED DECEMBER 31, 2019 AND 2018

special events are recognized when the events are held. Interest income is recognized when earned based on passage of time.

Contributions and Promises to Give

Contributions received are recorded as unrestricted or restricted support depending on the existence and/or nature of any donor restrictions. Contributions that are restricted by the donor are reported as increases in net assets without donor restrictions if the restrictions expire (that is, when a stipulated time restriction ends, or purpose restriction is accomplished) in the reporting period in which the revenue is recognized. All other donor-restricted contributions are reported as increases in net assets with donor restrictions, depending on the nature of the restrictions. When a restriction expires, net assets with donor restrictions are reclassified to net assets without donor restrictions upon satisfaction of the time or purpose restrictions and reported in the statement of activities as net assets released from restrictions. When both restricted and unrestricted resources are available for use, it is the Foundation's policy to use restricted resources first, then unrestricted resources as they are needed.

The Foundation uses the allowance method to estimate uncollectible receivables from unconditional promises to give. The allowance is based on management's experience, third-party contracts, analysis of specific promises made and other circumstances, which may affect the ability of third parties to meet their obligations. Promises to give are considered impaired if full principal payments are not received in accordance with the contractual terms. It is the Foundation's policy to charge off uncollectible promises to give against allowances when management determines the promise to give will not be collected. All promises to give as of December 31, 2019 and 2018 were unconditional and considered fully collectible.

In-Kind Contributions and Contributed Services

In accordance with FASB ASC 958-605, *Not-For-Profit Entities, Revenue Recognition*, the Foundation recognizes donated services as contributions in the financial statements if such services (a) create or enhance nonfinancial assets or (b) require specialized skills and are performed by people with those skills and would otherwise be purchased by the Foundation. Donated services are recorded at their estimated values at the date of the donation.

Certain individuals volunteer their time and perform a variety of tasks that assist the Foundation in its operations. The Foundation records the value of contributed services when there is an objective basis available to measure the value. During the years ended December 31, 2019 and 2018, the Foundation did not have any contributed services meeting the criteria for recognition in the financial statements, and accordingly, no value was recorded.

Receipts of in-kind goods and services are presented as both revenue and expense in the accompanying financial statements and are recorded as non-cash contributions at their estimated fair value at the date of performance of service or receipt of donation. The Foundation has not

(A Texas Nonprofit Corporation)

NOTES TO THE FINANCIAL STATEMENTS

FOR THE YEARS ENDED DECEMBER 31, 2019 AND 2018

received any non-cash contributions of significant value during the years ended December 31, 2019 and 2018.

Cash and Cash Equivalents

The Foundation considers all monies in banks and highly liquid investments with maturities of three months or less from the date of purchase to be cash and cash equivalents. The carrying values of any cash and cash equivalents are deemed to approximate their fair values because of the short maturities of those financial instruments. The Foundation had no cash equivalents for the years ended December 31, 2019 and 2018.

Liquidity and Availability of Financial Assets

The following table reflects the Foundation's financial assets as of the statement of financial position date, reduced by amounts not available for general use because of contractual or donor-imposed restrictions within one year of the statement of financial position date.

	 2019	2018
Financial assets, at year end	\$ 1,538,796	\$ 1,548,751
Less those unavailable for general expenditures		
within one year, due to:		
Contractual or donor-imposed restrictions:		
Cash restricted for program operations	(735,894)	(919,947)
Receivables to be collected after one year		(37,601)
Financial assets available to meet cash need for		
general expenditures within one year	\$ 802,902	\$ 591,203

As part of the Foundation's liquidity management plan, it has a policy to structure its financial assets to be available as its general expenditures, liabilities and other obligations come due. Any remainder excess cash is invested.

Investments

The Foundation carries investments in marketable securities with readily determinable fair values and all investments in equity securities at their fair values based on quoted prices in active markets in the statement of financial position. Realized and unrealized gains and losses are included in the change in net assets in the accompanying statement of activities. Investment income and gains restricted by donors are reported as increases in net assets with donor restrictions until the restrictions are met either by passage of time or by use.

(A Texas Nonprofit Corporation)

NOTES TO THE FINANCIAL STATEMENTS

FOR THE YEARS ENDED DECEMBER 31, 2019 AND 2018

Property and Equipment

Property and equipment are generally recorded at cost or, if donated, at their estimated fair value at the date of donation. Such donations are reported as an increase in net assets without donor restrictions unless the donor has restricted the donated assets to a specific purpose. Assets donated with explicit restrictions regarding their use and contributions of cash that must be used to acquire or maintain property and equipment are reported as restricted contributions. There were no donated assets received by the Foundation during the years ended December 31, 2019 and 2018. The Foundation does not presently have any assets which have donor-imposed restrictions. The Foundation follows the policy of capitalizing all expenditures for property, improvements, furniture and fixtures, and office and computer equipment in excess of \$1,000. Property and equipment items are depreciated using the straight-line method based on their estimated useful lives. Maintenance and repairs are charged to operations when incurred. Major improvements and renewals that extend the life of the asset are capitalized.

Income Taxes

The Foundation is a nonprofit corporation that is exempt from federal income taxes under Section 501(c)(3) of the U.S. Internal Revenue Code ("Code") and comparable State law. Accordingly, contributions to the Foundation are tax deductible within the limitations prescribed by the Code. The Foundation has also been classified as a publicly supported organization which is not a private foundation under Section 509(a) of the Code. Therefore, the Foundation has made no provision for federal income taxes in the accompanying financial statements.

The Foundation applies the provisions of FASB ASC 740, *Income Taxes*, which prescribes a recognition threshold and measurement attribute for financial statement recognition and measurement of a tax position taken or expected to be taken in a tax return. FASB ASC 740 also provides guidance on de-recognition, classification, interest and penalties, accounting in interim periods, disclosure, and transition. The Foundation believes that it has appropriate support for any tax positions taken, and as such, does not have any uncertain tax positions that are material to the financial statements.

<u>Functional Allocation of Expenses</u>

The costs of providing the Foundation's programs and activities have been summarized on a functional basis in the statement of activities and in the statement of functional expenses. Accordingly, certain costs have been allocated amongst the programs and supporting services benefited by various reasonable bases. Fundraising expenses are expenses that do not support programs and are paid to raise funds for the Foundation. Management and general expenses include those expenses that are not directly identifiable with any other specific function but provide for the overall support and direction of the Foundation.

(A Texas Nonprofit Corporation)

NOTES TO THE FINANCIAL STATEMENTS

FOR THE YEARS ENDED DECEMBER 31, 2019 AND 2018

Use of Estimates

The preparation of financial statements in conformity with accounting principles generally accepted in the United States of America requires management to make certain estimates and assumptions that affect certain reported amounts of assets and liabilities and disclosure of contingent assets and liabilities as of the date of the financial statements and the reported amounts of revenues and expenses during the reporting period. Accordingly, actual results could differ from those estimates.

Reclassifications

Certain amounts in the prior year financial statements have been reclassified to conform to the current year presentation. Such reclassifications have no effect on the change in net assets as previously stated in the prior year financial statements.

New Accounting Pronouncements

Not-for- Profit Entities (Topic 958) — In June 2018, the FASB issued ASU No. 2018-08, Clarifying the Scope and the Accounting Guidance for Contributions Received and Contributions Made, to clarify, improve and provide a more robust framework to determine when a transaction should be accounted for as a contribution or as an exchange transaction. It also provides additional guidance about how to determine whether a contribution is conditional. This FASB update will be effective for the Foundation depending on whether the Foundation is a resource recipient or a resource provider. For transactions in which the Foundation will be a resource recipient, it will be effective for its 2019 annual financial statements. For transactions in which the Foundation will be a resource provider, it will be effective for its 2020 annual financial statements. Management is currently evaluating the impact this update will have on the Foundation's financial statements.

Not-for- Profit Entities (**Topic 825**) – In January 2016, the FASB issued ASU 2016-01 – *Financial Instruments - Overall, Recognition and Measurement of Financial Assets and Financial Liabilities* for enhancing the reporting model for financial instruments to provide users of financial statements with more decision-useful information. This update became effective for the Organization's 2019 annual financial statements. Accordingly, management implemented this new accounting pronouncement in the current year with no significant impact on the Foundation's financial statements.

Not-for- Profit Entities (**Topic 230**) – In August 2016, the FASB issued ASU 2016-15 – *Statement of Cash Flows: Classification of Certain Cash Receipts and Cash Payments*, which clarified guidance on certain cash flow classification issues. This update became effective for the Organization's 2019 annual financial statements. Accordingly, management implemented this new accounting pronouncement in the current year with no significant impact on the Foundation's financial statements.

(A Texas Nonprofit Corporation)

NOTES TO THE FINANCIAL STATEMENTS

FOR THE YEARS ENDED DECEMBER 31, 2019 AND 2018

Not-for- Profit Entities (**Topic 230**) – In November 2016, the FASB issued ASU No. 2016-18, *Statement of Cash Flow: Restricted Cash*, which requires that a statement of cash flows explain the change during the period in the total cash, cash equivalents, and amounts generally described as restricted cash or restricted cash equivalents. This update became effective for the Foundation's 2019 annual financial statements. Accordingly, management implement this new accounting pronouncement in the current year with no significant impact on the Foundation's financial statements.

2. CONCENTRATIONS

Custodial credit risk is the risk that, in the event of the failure of a depository financial institution, the Foundation will not be able to recover its deposits. Although the Foundation does not have a formal deposit policy for custodial credit risk, it maintains deposits at federally insured banks and strives to minimize its exposure to custodial credit risk by maintaining deposits at institutions with demonstrated financial strength. Balances in accounts at the banks are insured by the Federal Deposit Insurance Corporation (FDIC) up to \$250,000 per bank. The total cash maintained by the Foundation in all banks as of December 31, 2019 and 2018 was \$942,065 and \$950,711, respectively, of which \$692,065 and \$700,711 was uninsured by the FDIC as of December 31, 2019 and 2018, respectively. Management believes that this credit risk exposure was mitigated by the financial strength of the banking institution in which the deposits are held.

3. PROMISES TO GIVE

The following table sets forth the components of promises to give as of December 31, 2019 and 2018:

	Due within one		Due within one Due in one to five				
2019	year			years	Total		
Promises to give	\$	116,791	\$		\$	116,791	
Promises to give, net	\$	116,791	\$		\$	116,791	
						_	
	Due within one		Due in one to five				
	Due	within one	Due in	n one to five			
2018	Due	e within one year	Due in	one to five years		Total	
2018 Promises to give	Due		Due in		\$	Total 328,621	
	Due	year	Due in	years	\$		
Promises to give	Due \$	year	Due in	years 42,560	\$	328,621	

(A Texas Nonprofit Corporation)

NOTES TO THE FINANCIAL STATEMENTS

FOR THE YEARS ENDED DECEMBER 31, 2019 AND 2018

Promises to give with due dates extending beyond one year are discounted using a prime rate prevailing at the date of donation. The effective prime rate as of and during the years ended December 31, 2018 was 5.35%. On December 31, 2019 there was no unamortized discount.

4. FAIR VALUE MEASUREMENTS

U.S. GAAP requires that certain assets and liabilities be reported at fair value and establishes a hierarchy that prioritizes inputs used to measure fair value. Fair value is the price that would be received to sell an asset or paid to transfer a liability in an orderly transaction between market participants at the reporting date.

Certain financial assets of the Foundation are measured at fair value on a recurring basis. The three levels of the fair value hierarchy are as follows:

Level 1-Quoted prices (unadjusted) are available in active markets for identical assets or liabilities as of the reporting date. Active markets are those in which transactions for the asset or liability occur in sufficient frequency and volume to provide pricing information on an ongoing basis.

Level 2 – Pricing inputs include quoted prices for similar assets and liabilities in active markets, and inputs other than quoted prices that are observable for the asset or liability, either directly or indirectly, for substantially the full term of the financial instrument.

Level 3 – Pricing inputs include significant inputs that are generally less observable or from unobservable sources. These inputs may be used with internally developed methodologies that result in management's best estimate of fair value.

The fair value measurement level of an asset or liability within the fair value hierarchy is based on the lowest level of any input that is significant to the fair value measurement.

Financial instruments measured at fair value on a recurring basis at December 31, 2019 were as follows:

Level 1	Level 2	Level 3	Total	
\$ 236,555	\$ -	\$ -	\$ 236,555	
156,442	-	-	156,442	
\$ 392,997	\$ -	\$ -	\$ 392,997	
	\$ 236,555 156,442	\$ 236,555 \$ - 156,442 -	\$ 236,555 \$ - \$ - 156,442	

(A Texas Nonprofit Corporation)

NOTES TO THE FINANCIAL STATEMENTS

FOR THE YEARS ENDED DECEMBER 31, 2019 AND 2018

Financial instruments measured at fair value on a recurring basis at December 31, 2018 were as follows:

	Level 1	Level 2	Level 3	Total
Stocks	\$ 61,904	\$ -	\$ -	\$ 61,904
Mutual Funds	43,278			43,278
Total	\$ 105,182	\$ -	\$ -	\$ 105,182

Investments are exposed to various risks such as interest rate risks, market and credit risks. Because of these risks, it is at least reasonably possible that changes in the values of investment securities will occur in the near term and such changes could materially affect the amounts reported in the statement of financial position and the statement of activities.

5. PROPERTY AND EQUIPMENT

The following is a summary of property and equipment, less accumulated depreciation, as of December 31, 2019 and 2018:

	2019		2018		
Equipment	\$	21,575	\$	17,136	
Accumulated depreciation		(15,024)		(15,024)	
Property and equipment, net	\$	6,551	\$	2,112	

(A Texas Nonprofit Corporation)

NOTES TO THE FINANCIAL STATEMENTS

FOR THE YEARS ENDED DECEMBER 31, 2019 AND 2018

6. NET ASSETS WITH DONOR RESTRICTIONS

Net assets with donor restrictions are available for the following purposes:

	December 31,			
	2019		2018	
Building of Sports Complex	\$	355,865	\$	427,630
Scholarships		364,431		478,080
Athletics		15,598		14,237
	\$	735,894	\$	919,947

7. RELATED PARTY TRANSACTIONS

The University in cooperation with the Foundation has desired to significantly expand its development efforts, thus, expanding private support and increase discretionary funds for the University. To accomplish these objectives, it was mutually agreed between the Texas A&M University System, the University and the Foundation to apply a one-time six percent (6%) development fee (the "fee") on all gifts to the University and/or the Foundation with certain exceptions. The fee is taken from the first available income from endowed gifts and from the principal of non-endowed gifts. Eighty-five percent (85%) of the fee is used to support the Foundation's operations and fifteen percent (15%) is used to support the University's development activities. The University maintains a "Development Account" for this purpose. The portion of the fees due to the Foundation for contributions collected by the University on behalf of the Foundation is deposited in the Development Account. The portion of the fees due to the University for contributions collected by the Foundation is directly withdrawn by the University from the Development Account. Any remaining balance in the Development Account belongs to the Foundation and can be used by the Foundation to support its operations. The total development fee paid to the Foundation amounted to \$159,097 and \$131,973 for the years ended December 31, 2019 and 2018, respectively. The Foundation utilizes a portion of the fee amount for its operations. The Foundation has a payable outstanding of \$173,156 and \$245,730 to remit donations to the University for the years ended December 31, 2019 and 2018.

In February 2012, the Foundation entered into an agreement with the Board of Regents of the University to lease office space and utilities (excluding telephone and internet) in the University's College of Nursing building located in Houston, Texas. The initial lease agreement expired on August 31, 2012 but was extended for four additional one-year periods until August 31, 2016. In September 2016, the Foundation entered into a new lease agreement with the Board of Regents of the University with similar terms like the prior agreement. The new lease agreement expired August 31, 2017 and was renewed by the University through August 31, 2021. In consideration for the Foundation's support of the educational undertakings of the University, all rent has been waived.

(A Texas Nonprofit Corporation)

NOTES TO THE FINANCIAL STATEMENTS

FOR THE YEARS ENDED DECEMBER 31, 2019 AND 2018

The Board of Trustees of the Foundation has mutually agreed to support the Foundation by making cash and in-kind contributions. Pursuant to this commitment, the Foundation has received \$118,422 and \$152,745 in cash contributions from certain members of the Board of Trustees for the years ended December 31, 2019 and 2018, respectively.

8. SUBSEQUENT EVENTS

The spread of a novel strain of coronavirus (COVID-19) in the first quarter of 2020 has caused significant volatility in US markets. There is significant uncertainty around the breadth and duration of business disruptions related to COVID-19, as well as its impact on the U.S. economy. The extent of the impact of COVID-19 on the Foundation's operational and financial performance will depend on certain developments, including the duration and spread of the outbreak, and the impact on donors, employees and vendors, all of which are uncertain and cannot be determined at this time. Annual gala is the biggest source of donation for the Foundation and for 2020 this gala was postponed to 2021 due to COVID-19 concerns and Foundation is resorting to online events to bring in revenue in place of gala.

Management has evaluated subsequent events through July 15, 2020, the date financial statements were available to be issued. No changes were made, or are necessary to be made, to the financial statements, as a result of this evaluation.

2019 Performance Metrics

ADMINISTRATIVE RATIO

General and Admin Costs/Total Expenses

General and Admin Costs \$140,016

Total \$247,875 56.5%

FUDING COST RATIO

Fundraising Expenses/Contributions

Fundraising Expenses &329.: 7;

Total Donations & 22.: 2: 34%

SUPPORT RATIO

Funds back to the University/Total Expenses

Funds back to the University \$584,429

Total Expenses \$247,875 2.36 times

Help us win and continue our legacy!

Make a recurring donation online at www.pvamf.org





Prairie View A&M Foundation

6436 Fannin St.

Room 112

Houston, TX 77030

If you have questions call us at: 800.707.8138

www.pvamf.org

 $\ \, {\mathbb O}\,$ 2018 Prairie View A&M University Foundation. All rights reserved.