

**OFF STREET**PARKING
SOLUTIONS



## PAY-ON-FOOT - SLIMLINE AUTOMATIC PAY STATION

INCORPORATING LPR TECHNOLOGY.



Provides casual users an unmanned parking payment service prior to exit.









With full integration with smart License plate recognition technology, our pay-on-foot slimline pay stations can be configured for ticketed or ticketless parking. They offer a range of payment options to better cater to customer needs, driving payment compliance and generating revenue.



### **BENEFITS**

- · Secure metal cabinet
- · Fast unmanned payment for casual users.
- · Issues a digital SMS receipt.
- Improves payment collection methods
- · Facilitate efficient car park operation.

### **FACILITIES**

- · Barcode Receipt Laser Scanner
- · Receipt / Exit Pass Printer
- Custom Corporate Decal available on front face
- Optional in-built VoIP Intercom
- Free standing or Wall Mounted

### **EMV CERTIFIED EFTPOS PAYMENT METHOD WITH:**

- PayWave Tap&Go credit card reader,
- Insert manual credit card reader, plus
- Optional Pin Pad for use with Debit cards

### **SPECIFICATIONS**

### **Enclosure Dimensions:**

H-1750mm x W-600mm x D-70mm

### **Enclosure Type:**

Zinc Plated Steel finished in Silver finish and black powder coat rear

### Front Door Facia:

Black Glass & Zinc Plated, finished Steel

### Power Supply:

240 Vac 50 Hz, Single Phase.

### Communication:

TCP/IP LAN or RS485.

### **Driver Display:**

17" LCD Colour Monitor.

### **Driver Assistance:**

- In built 2 way hands free audio intercom
- Push button for audio Help.

Has a provision for an Intercom Module to enable communication by drivers with the local handset.



### **TICKETING SOLUTION**

Enables controlled Free Parking for periods of time: 1 -2 hours to genuine customers. Any re-entries by same vehicle registration within the free period of parking are flagged and a charge can be applied after the accumulated free period is used. Thereby stopping the abuse of all day parking without consequences.

### **CONFIGURATIONS TICKETING SOLUTIONS:**

- Low cost thermal barcode disposable paper tickets
- · Durable Fan Folded tickets,
- · Ticketless systems using licence plate recognition and touch screen interface.

### **TICKETLESS SOLUTION**

Vehicle registration numbers are captured on entry via LPR cameras which are transmitted to the CDS server.

Motorist can now pay either at the preferred Pay Station kiosk prior to leaving, using credit card, pay wave or mobile Parki App using the CDS touch screen or alternatively when leaving the carpark at the exit

Permanent registered users now have the convenience of drive-in/drive-out without having to stop at the exit station on leaving with automatic activation of boom

Casual users can either pay at the APS or at the exit station.

If payment is made at the APS the boom gate activates automatically for the casual user on exit.

### **PAYMENT SOLUTIONS:**

- · Accepts multiple payment methods: credit card, pay-wave and Parki App
- Fast unmanned payment for casual car park
- · Issues a digital reciept via SMS







**CREDIT CARD** 



PARKI APP





### **TICKETED PARKING**





### STEP 1

### CAR PARK ENTRY

- · Casual parker takes Ticket at Entry Station
- LPR cameras record car registration plate
- · Boom gate opens to allow entry to car park



- LPR cameras record car registration plate
- · Boom gate open automatically if customer has paid at the APS
- If customer has not paid, the boomgate stays down until payment is made at the exit station.



### STEP 2

### PAYMENT AT APS

- · Customer scans ticket at APS and pays the displayed fee
- Customer returns to their car and drives to the nearest exit lane.

## **TICKETLESS PARKING**





### STEP 1

### CAR PARK ENTRY

- · LPR cameras record car registration plate plus entry time and dtae
- · Boom gate opens to allow entry to car park



### EXIT CARPARK

- · LPR cameras record car registration plate
- Boom gate open automatically if customer has paid at the APS
- If customer has not paid, the boomgate stays down until payment is made at the exit station.



### STEP 2

### PAYMENT AT APS

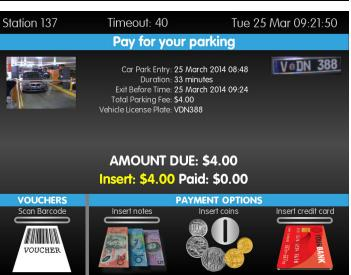
- Customer uses touch screen at APS to confirm their car by entering their car registration number or selecting their car from a photo.
- Customer and pays the displayed fee, then returns to their car and drives to the nearest exit lane.









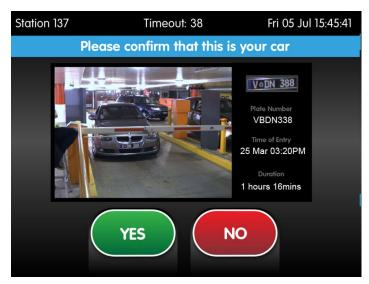


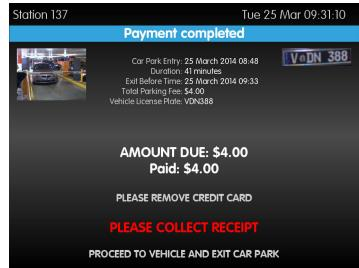
# TOUCH SCREEN The touch screen provides the instructions to guide the customer through the payment process.

When used with the PARKi Ticketless LPR Solution the screen allows the customer to easily select the LPR image of their car on entry to confirm the amount of time they have used the carpark.

They are then guided through the payment process.

Upon exit the LPR recognises the customers licence plate and the boomgate opens automatically.





CALL US ON +613 9696 0622 TODAY TO UNLOCK THE POWER OF YOUR CARPARK WITH PARKI.

