

INSTRUCTIONS FOR USE OF THE CATALOG

ACCESS THE SUMMARY AND CHOOSE THE DESIRED PRODUCT. TO RETURN TO THE MENU, CLICK ON 'PRODUCTS | LI-VING' OR ON THE LOGO AT THE BOTTOM OF THE PAGE.

SUMÁRIO

S U M M A R Y S U M A R I O

ALL PRODUCTS | ALPHABETICAL ORDER

A	F	M	0	V
AFFETTO	FOLK	MAKO	OLDEN	VALENTINO
ÁRGILA	FLAKE	MALI	0	VISION
ATLAS		MAORI	Р	
	G	MIR	PACIFIC	Υ
В	GANESHA	MONOLITOS	PALOS	YAK
BAY		MONDRIAN SOFÁ	PIZANNE	YAK CAMA
BERK		MONDRIAN APARADOR	PUPA	
BOTERO		MONDRIAN ESCRIVANINHA	POUSO	Z
BUBUIA	IMAGO	MONDRIAN CENTRO DE MESA		Z E N I T H
		MORPHOS	R	
С	K	MULLINS	ROCKY	
CLOUD	KUYA	MUSH	K O O K I	
COCOON			S	
	L	N	SHEN	
E	LENÇÓIS MARANHENSES	NAUMAI	SHIRE	
EVANS	LENÇÓIS MARANHENSES OUTDOOR	NEMO	3111K L	
ESIA	L	NIDRA	Т	
	LUME		TORUS	
	LUCA		10105	



SUMÁRIO

S U M M A R Y S U M A R I O

COLEÇÃO METASER | 2024

FLAKE | BUBUIA | POLTRONA POUSO | POLTRONA AFFETTO | KUYA | MONOLITOS | POLTRONA BOTERO ZENITH | ÁRGILA | MESA MUSH | POLTRONA CLOUD | POLTRONA LI | CHAISE VISION

PRODUTOS PONTUAIS | 2023

FOLK | LUCA | ESIA

COLEÇÃO METAMORFOSE | 2022

ATLAS | COCOON | IMAGO | LENÇÓIS MARANHENSES OUTDOOR | LUME | MORPHOS | NAUMAI | PALOS PUPA | SHIRE | TORUS | YAK CAMA

COLEÇÃO TRANSFORMAR | 2020

GANESHA | NIDRA | SHEN |

COLEÇÃO OCEANOS | 2019

BAY | MAKO | NEMO | PACIFIC ROCKY



SUMÁRIO

S U M M A R Y S U M A R I O

COLEÇÃO EQUUS | 2018

MALI | OLDEN | PIZZANE

COLEÇÃO EXPRESSÕES | 2017

BERK | MAORI | YAK

COLEÇÕES ANTERIORES

EVANS | LENÇÓIS MARANHENSES | MIR | MULLINS | VALENTINO

COLEÇÃO METASER LINHA MONDRIAN

SOFÁ MONDRIAN | MESA DE CENTRO MONDRIAN | APARADOR | ESCRIVANINHA



NETASER



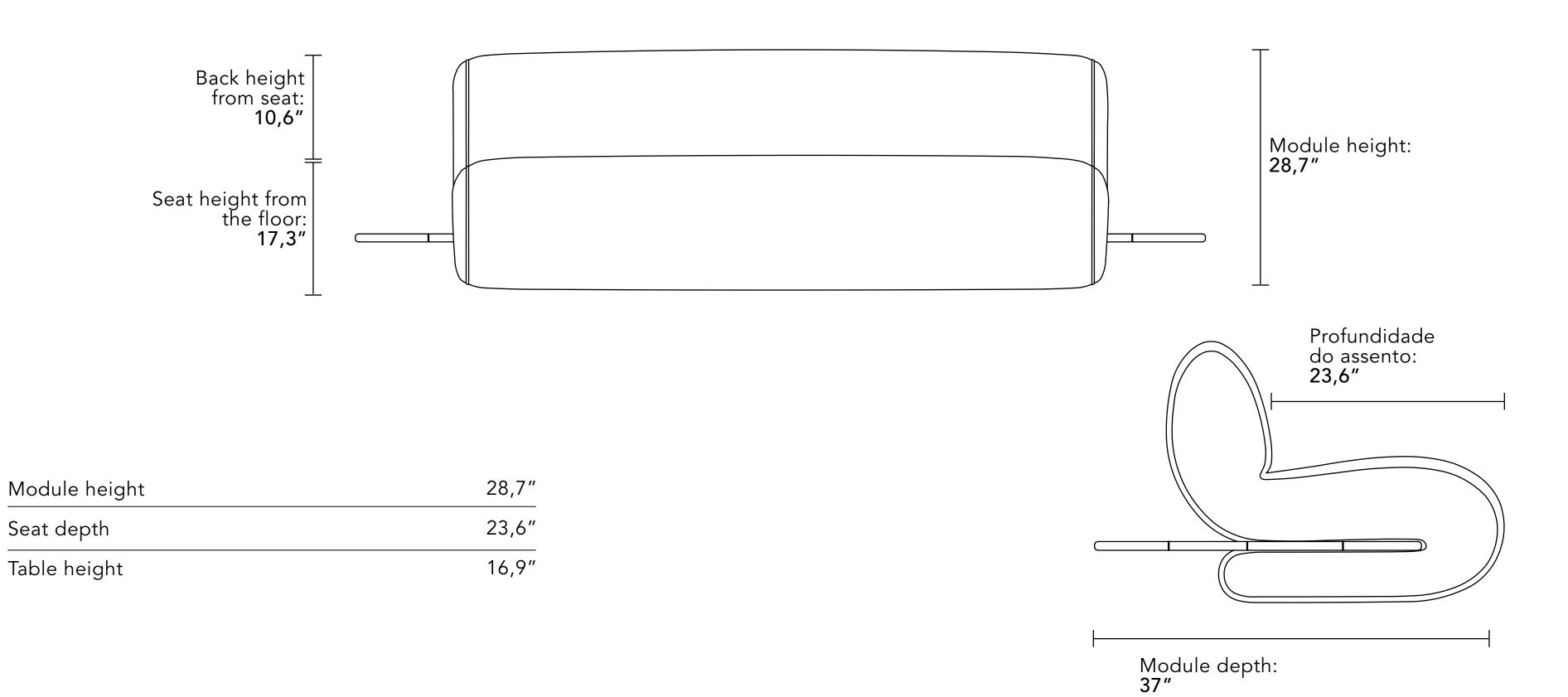


Designed by Larissa Diegoli, the Juruá Sofa translates the curves of the world's most winding river into an organic and inviting design. Its fluid contour, the solid wood deck, and the side table with a Pirarucu leather top evoke the riverbanks of the Amazon, combining functionality, sustainability, and Brazilian identity. A piece that transforms any space with comfort, presence, and meaning.

DESIGNED BY LARISSA DIEGOLI

GENERAL MEASUREMENTS

As it is a handcrafted product, variations in the provided measurements may occur. Bell'Arte reserves the right to make modifications to the product without prior notice.

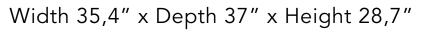


JURUÁ ARMCHAIR

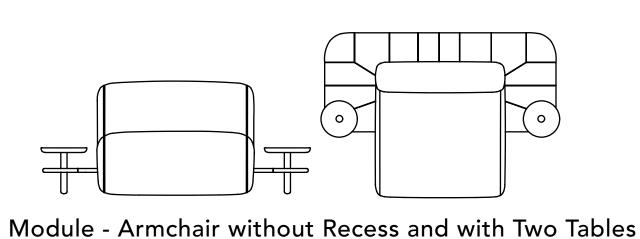
AVAILABLE MODULES

As it is a handcrafted product, variations in the provided measurements may occur. Bell'Arte reserves the right to make modifications to the product without prior notice.

Front View | Top View Module - Armchair For metallic finish

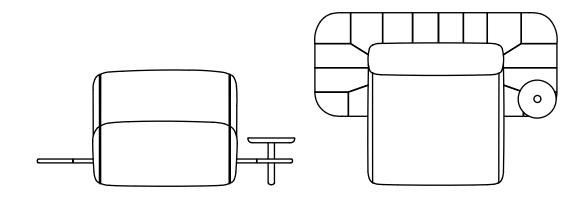


Front View | Top View



Width 63" x Depth 1,14 x Height 28,7"

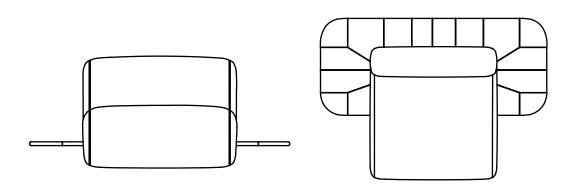
Front View | Top View



Module - Armchair without Recess with a Table

Width 63" x Depth 44,8" x Height 28,7"

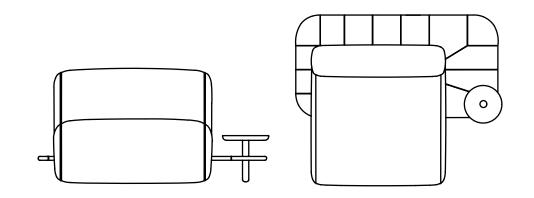
Front View | Top View



Module - Armchair without Recess and without Table

Width 63" x Depth 44,8" x Height 28,7"

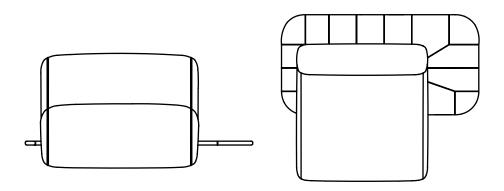
Front View | Top View



Module - Armchair with Recess and with a Table

Width 53,1" x Depth 44,8" x Height 28,7"

Front View | Top View

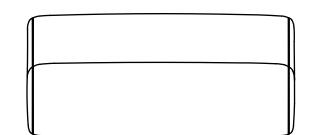


Module - Armchair with Recess and without Table

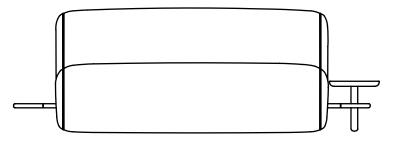
Width 53,1" x Depth 44,8" x Height 28,7"

AVAILABLE MODULES

As it is a handcrafted product, variations in the provided measurements may occur. Bell'Arte reserves the right to make modifications to the product without prior notice.

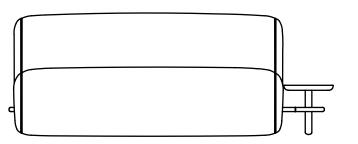


Module - Armless 1 Seat For metallic finish
1 Seat of 63"
1 Seat of 70,8"
1 Seat of 78,7"
1 Seat of 86,6"
1 Seat of 94,4"
1 Seat of 102,3"
1 Seat of 110,2"
1 Seat of 118,1"
1 Seat of 125,9"
1 Seat of 133,8"
1 Seat of 141,7"
1 Seat of 149,6"
1 Seat of 157,4"



Module - Raised Platform without Recess and with a Table

1 Seat of 63" + Platform of 19,6" = 82,6"
1 Seat of 70,8" + Platform of 19,6" = 90,5"
1 Seat of 78,7" + Platform of 19,6" = 98,4"
1 Seat of 86,6" + Platform of 19,6" = 106,3"
1 Seat of 94,4" + Platform of 19,6" = 114,1"
1 Seat of 102,3" + Platform of 19,6" = 122"
1 Seat of 110,2" + Platform of 19,6" = 129,9"
1 Seat of 118,1" + Platform of 19,6" = 137,7"
1 Seat of 125,9" + Platform of 19,6" = 145,6"
1 Seat of 133,8" + Platform of 19,6" = 153,5"
1 Seat of 141,7" + Platform of 19,6" = 161,4"
1 Seat of 149,6" + Platform of 19,6" = 169,2"
1 Seat of 157,4" + Platform of 19,6" = 177,1"



Module - Raised Platform with Recess and with a Table

1 Seat of 63" + Platform of 11" = 74"
1 Seat of 70,8" + Platform of 11" = 81,8"
1 Seat of 78,7" + Platform of 11" = 89,7"
1 Seat of 86,6" + Platform of 11" = 97,6"
1 Seat of 94,4" + Platform of 11" = 105,4"
1 Seat of 102,3" + Platform of 11" = 113,3"
1 Seat of 110,2" + Platform of 11" = 121,2"
1 Seat of 118,1" + Platform of 11" = 129,1"
1 Seat of 125,9" + Platform of 11" = 136,9"
1 Seat of 133,8" + Platform of 11" = 144,8"
1 Seat of 141,7" + Platform of 11" = 152,7"
1 Seat of 149,6" + Platform of 11" = 160,6"
1 Seat of 157,4" + Platform of 11" = 168,4"

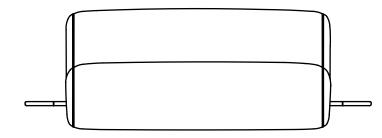
AVAILABLE MODULES

As it is a handcrafted product, variations in the provided measurements may occur. Bell'Arte reserves the right to make modifications to the product without prior notice.



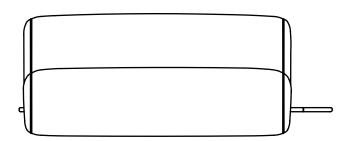
Module - Raised Platform without Recess and with Two Tables

1 Assento de 1,60m + Platform of 19,6" = 82,6"
1 Assento de 70,8" + Platform of 19,6" = 90,5"
1 Assento de 78,7" + Platform of 19,6" = 98,4"
1 Assento de 86,6" + Platform of 19,6" = 106,3"
1 Assento de 94,4" + Platform of 19,6" = 114,1"
1 Assento de 102,3" + Platform of 19,6" = 122"
1 Assento de 110,2" + Platform of 19,6" = 129,9"
1 Assento de 118,1" + Platform of 19,6" = 137,7"
1 Assento de 125,9" + Platform of 19,6" = 145,6"
1 Assento de 133,8" + Platform of 19,6" = 153,5"
1 Assento de 141,7" + Platform of 19,6" = 161,4"
1 Assento de 149,6" + Platform of 19,6" = 169,2"
1 Assento de 157,4" + Platform of 19,6" = 177,1"



Module - Raised Platform without Recess and without Table

1 Assento de 1,60m + Platform of 19,6" = 82,6"
1 Assento de 70,8" + Platform of 19,6" = 90,5"
1 Assento de 78,7" + Platform of 19,6" = 98,4"
1 Assento de 86,6" + Platform of 19,6" = 106,3"
1 Assento de 94,4" + Platform of 19,6" = 114,1"
1 Assento de 102,3" + Platform of 19,6" = 122"
1 Assento de 110,2" + Platform of 19,6" = 129,9"
1 Assento de 118,1" + Platform of 19,6" = 137,7"
1 Assento de 125,9" + Platform of 19,6" = 145,6"
1 Assento de 133,8" + Platform of 19,6" = 153,5"
1 Assento de 141,7" + Platform of 19,6" = 161,4"
1 Assento de 149,6" + Platform of 19,6" = 169,2"
1 Assento de 157,4" + Platform of 19,6" = 177,1"



Module - Raised Platform with Recess and without Table

date italiood i lactoriii with itooobb and without
1 Assento de 63" + Platform of 11" = 74"
1 Assento de 70,8" + Platform of 11" = 81,8"
1 Assento de 78,7" + Platform of 11" = 89,7"
1 Assento de 86,6" + Platform of 11" = 97,6"
1 Assento de 94,4" + Platform of 11" = 105,4"
1 Assento de 102,3" + Platform of 11" = 113,3"
1 Assento de 110,2" + Platform of 11" = 121,2"
1 Assento de 118,1" + Platform of 11" = 129,1"
1 Assento de 125,9" + Platform of 11" = 136,9"
1 Assento de 133,8" + Platform of 11" = 144,8"
1 Assento de 141,7" + Platform of 11" = 152,7"
1 Assento de 149,6" + Platform of 11" = 160,6"
1 Assento de 157,4" + Platform of 11" = 168,4"

TECHNICAL INFORMATION

Frame Wood: Certified reforestation wood (Plywood panels) Dried in a kiln with controlled humidity.

Frame Assembly: Non-oxidizing clamps and special adhesive are used at the wood joints to ensure the frame remains firm and resistant.

Foam:

Certified foam in accordance with ISO 9001 standards, produced without CFC.

Comfort System: Woven elastic webbing with high-carbon content helical springs.

Seats:

Fixed - Hiper Flex foam [density 29 kg/m³], Soft foam [density 35 kg/m³].

Backrests:

Fixed - Hiper Flex foam [density 29 kg/m³], Soft foam [density 35 kg/m³].

Feet:

0.02mm rubber feet.

Removable Parts: Raised platforms and tables.







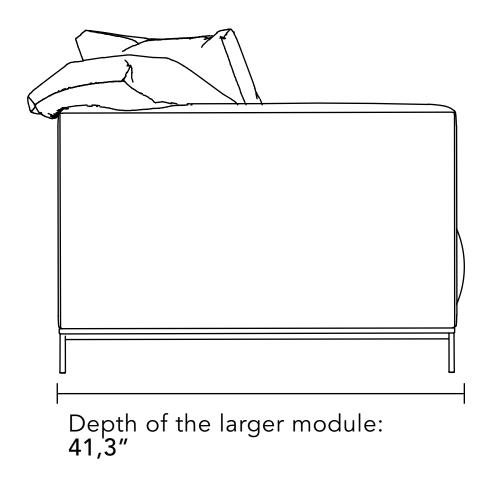


A collection with a rational soul, inspired by the painter Piet Mondrian and his artistic movement, Neoplasticism, whose principles are based on absolute geometric rigor and the adoption of pure geometric shapes. Practicality and attention to quality, ergonomics, and comfort prevail in the Mondrian products. As a result, we have the support provided by rigid and linear structures in contrast with rounded upholstery that offers comfort, all with a high level of customization: from the finish of the structures to the height of the seats and the type of armrests. The pieces in the collection, ranging from living room to bedroom, include a modular sofa system, chaise-longue, armchairs, coffee tables, sideboards, desks, nightstands, and a bed.

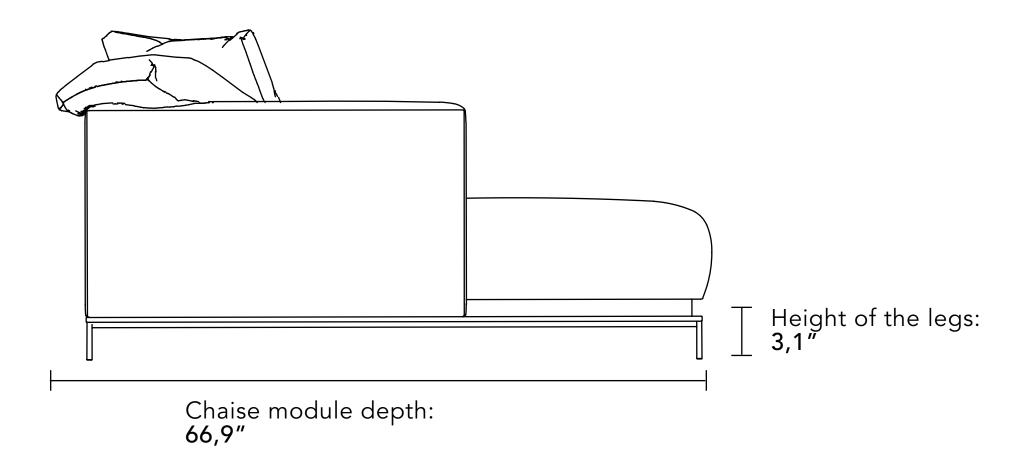
SIGNED BY RICARDO BELLO DIAS

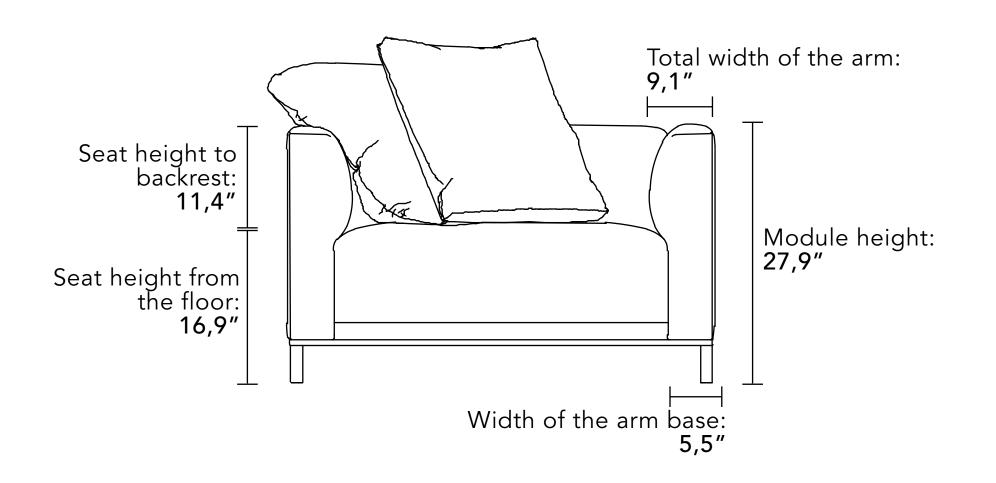
GENERAL MEASUREMENTS

As it is a handcrafted product, variations in the provided measurements may occur. Bell'Arte reserves the right to make modifications to the product without prior notice.



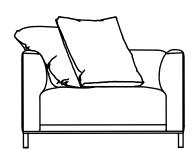
Seat depth	37,4"
Chaise seat depth	57,9"
Width of the wide arm	9,1"
Width of the laminated arm	1,6"
Depth of the smaller module	37,4"





AVAILABLE MODULATIONS

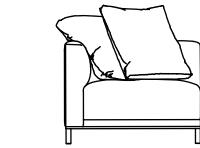
As it is a handcrafted product, variations in the provided measurements may occur. Bell'Arte reserves the right to make modifications to the product without prior notice.



Module - Armchair with 2 Wide Arms

1 Seat of 35,4" + 2 Arms of 5,5" = 46,5" 1 large cushion + 1 decorative cushion 23,6"x23,6"

Depth: 37,4" or 41,3"



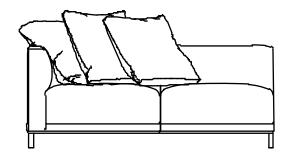
Module - 1 Wide Arm 1 Seat

1 Seat of 31,5" + 1 Arm of 5,5" = 37,0" 1 large cushion + 1 decorative cushion 23,6"x23,6"

1 Seat of 35,4" + 1 Arm of 5,5" = 40,9"1 large cushion + 1 decorative cushion $23,6" \times 23,6"$

1 Seat of 39,4" + 1 Arm of 5,5" = 44,9" 1 large cushion + 1 decorative cushion 23,6"x23,6"

Depth: 37,4" or 41,3"



Module - 1 Wide Arm 2 Seats

2 Seats of 31,5" + 1 Arm of 5,5" = 68,5" 1 large cushion + 2 decorative cushions 23,6"x23,6"

2 Seats of 35,4" + 1 Arm of 5,5" = 76,4"1 large cushion + 2 decorative cushions $23,6" \times 23,6"$

2 Seats of 39,4" + 1 Arm of 5,5" = 84,3" 1 large cushion + 2 decorative cushions 23,6"x23,6"

Depth: 37,4" or 41,3"



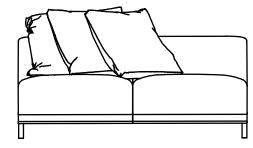
Module - No Arm 1 Seat

1 Seat of 31,5" 1 large cushion + 1 decorative cushion 23,6"x23,6"

1 Seat of 35,4" 1 large cushion + 1 decorative cushion 23,6"x23,6"

1 Seat of 39,4" 1 large cushion + 1 decorative cushion 23,6"x23,6"

Depth: 37,4" or 41,3"



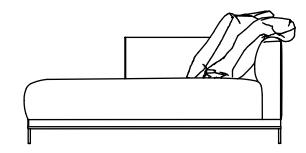
Module - No Arm 2 Seats

2 Seats of 31,5" = 62,9"1 large cushion + 2 decorative cushions $23,6" \times 23,6"$

2 Seats of 35.4'' = 70.9''1 large cushion + 2 decorative cushions $23.6'' \times 23.6''$

2 Seats of 39,4" = 78,7"1 large cushion + 2 decorative cushions $23,6" \times 23,6"$

Depth: 37,4" or 41,3"

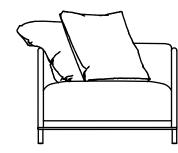


Module - Chaise with 1 Wide Arm

1 Seat of 31,5" + 1 Arm of 5,5" = 37,0" 1 large cushion + 1 decorative cushion 23,6"x23,6"

1 Seat of 35,4" + 1 Arm of 5,5" = 40,9"1 large cushion + 1 decorative cushion $23,6" \times 23,6"$

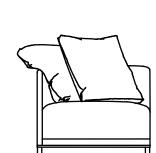
1 Seat of 39,4" + 1 Arm of 5,5" = 44,9" 1 large cushion + 1 decorative cushion 23,6"x23,6"



Module - Armchair with 2 Narrow Laminated Arms 1 Seat

1 Seat of 35,4" + 2 Arms of 1,6" = 38,6" 1 large cushion + 1 decorative cushion 23,6"x23,6"

Depth: 37,4" or 41,3"



Module - 1 Narrow Laminated Arm 1 Seat

1 Seat of 31,5" + 1 Arm of 1,6" = 33,1" 1 large cushion + 1 decorative cushion 23,6"x23,6"

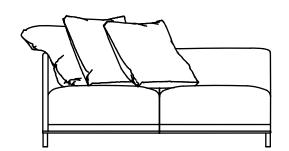
1 Seat of 35,4" + 1 Arm of 1,6" = 37,0" 1 large cushion + 1 decorative cushion 23,6"x23,6"

1 Seat of 39,4" + 1 Arm of 1,6" = 40,9" 1 large cushion + 1 decorative cushion 23,6"x23,6"

Depth: 37,4" or 41,3"

AVAILABLE MODULATIONS

As it is a handcrafted product, variations in the provided measurements may occur. Bell'Arte reserves the right to make modifications to the product without prior notice.




Module - 1 Narrow Laminated Arm - 2 Seats

2 Seats of 31.5" + 1 Arm of 1.6" = 64.5"1 large cushion + 2 decorative cushions $23.6" \times 23.6"$

2 Seats of 35,4" + 1 Arm of 1,6" = 72,4"1 large cushion + 2 decorative cushions $23,6" \times 23,6"$

2 Seats of 39,4" + 1 Arm of 1,6" = 80,3" 1 large cushion + 2 decorative cushions 23,6"x23,6"

Depth: 37,4" or 41,3"

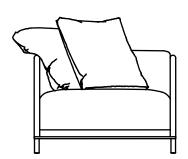


Module - Chaise - 1 Narrow Laminated Arm

1 Seat of 31,5" + 1 Arm of 1,6" = 33,1" 1 large cushion + 1 decorative cushion 23,6"x23,6"

1 Seat of 35,4" + 1 Arm of 1,6" = 37,0" 1 large cushion + 1 decorative cushion 23,6"x23,6"

1 Seat of 39,4" + 1 Arm of 1,6" = 40,9" 1 large cushion + 1 decorative cushion 23,6"x23,6"



Armchair with 2 Narrow Mixed Arms - 1 Seat

1 Seat of 35,4" + 2 Arms of 1,6" = 38,6" 1 large cushion + 2 decorative cushions 23,6"x23,6"

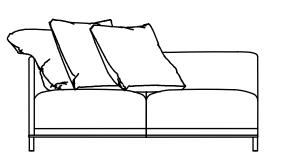


Module - 1 Narrow Mixed Arm - 1 Seat

1 Seat of 31,5" + 1 Arm of 1,6" = 33,1" 1 large cushion + 1 decorative cushion 23,6"x23,6"

1 Seat of 35,4" + 1 Arm of 1,6" = 37,0" 1 large cushion + 1 decorative cushion 23,6"x23,6"

1 Seat of 39,4" + 1 Arm of 1,6" = 40,9" 1 large cushion + 1 decorative cushion 23,6"x23,6"



Module - 1 Narrow Mixed Arm - 2 Seats

2 Seats of 31,5" + 1 Arm of 1,6" = 64,5" 1 large cushion + 2 decorative cushions 23,6"x23,6"

2 Seats of 35,4" + 1 Arm of 1,6" = 72,4" 1 large cushion + 2 decorative cushions 23,6"x23,6"

2 Seats of 39,4" + 1 Arm of 1,6" = 80,3" 1 large cushion + 2 decorative cushions 23,6"x23,6"



Module - Chaise with 1 Narrow Mixed Arm

1 Seat of 31,5" + 1 Arm of 1,6" = 33,1" 1 large cushion + 1 decorative cushion 23,6"x23,6"

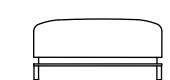
1 Seat of 35,4" + 1 Arm of 1,6" = 37,0" 1 large cushion + 1 decorative cushion 23,6"x23,6"

1 Seat of 39,4" + 1 Arm of 1,6" = 40,9" 1 large cushion + 1 decorative cushion 23,6"x23,6"



Module - Square Puff

Puff 41,3" x 41,3"



Module - Rectangular Puff

Puff 31,5" x 23,6"

Puff 35,4" x 23,6"

Puff 39,4" x 23,6"



Module - Corner - No Arm

1 Seat of 31,5" + Backrest of 9,8" = 41,3" 1 large cushion + 1 decorative cushion 23,6"x23,6"

TECHNICAL INFORMATION

Structure

Certified reforested wood (Eucalyptus Grandis and multilaminated panels) dried in a kiln with controlled humidity.

Structure Assembly
At the joints of the wood, non-oxidizing clamps and special glue are used to maintain the structure firm and resistant.

Foam

Foams certified according to ISO 9001 standard, produced without CFC.

Comfort System
Woven elastic straps with high-carbon steel spring coils.

Seats

Fixed - Hiper Flex foam (density 29 kg/m³), Soft foam (density 35 kg/m³), and 120g polyester fiber pad.

Backrests

Fixed - Hiper Flex foam (density 29 kg/m³), Soft foam (density 35 kg/m³), and 120g polyester fiber pad.

Feet

Laminated carbon steel

Partes Desmontáveis Non-removable







MONDRIAN SIDEBOARD



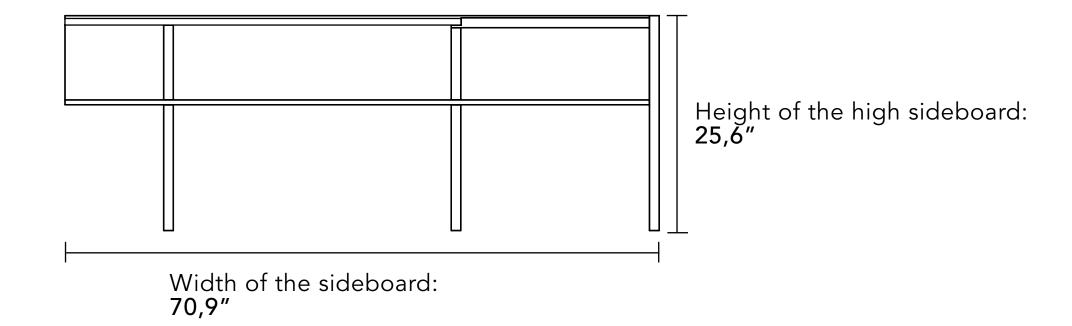
A collection with a rational soul, inspired by the painter Piet Mondrian and his artistic movement, Neoplasticism, whose principles are based on absolute geometric rigor and the adoption of pure geometric shapes. Practicality and attention to quality, ergonomics, and comfort prevail in the Mondrian products. As a result, we have the support provided by rigid and linear structures in contrast with rounded upholstery that offers comfort, all with a high level of customization: from the finish of the structures to the height of the seats and the type of armrests. The pieces in the collection, ranging from the living room to the bedroom, include a modular sofa system, chaise-longue and armchairs, coffee tables, sideboards, desks, nightstands, and a bed.

SIGNED BY RICARDO BELLO DIAS

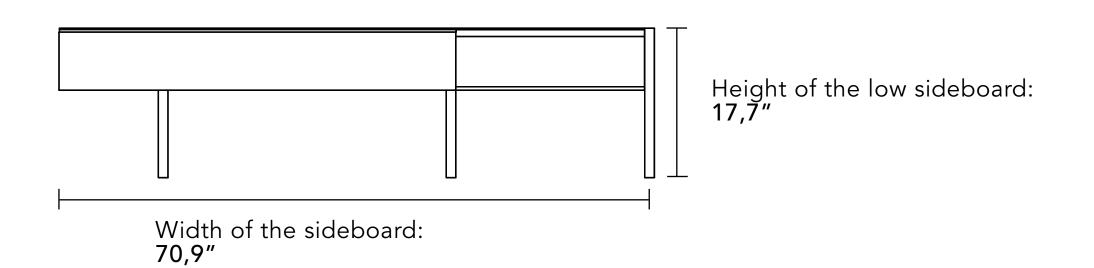
GENERAL MEASUREMENTS | LIVING

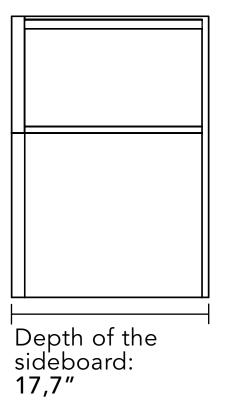
MONDRIAN SIDEBOAR

GENERAL MEASUREMENTS



The Mondrian sideboard is available in two versions: high and low.

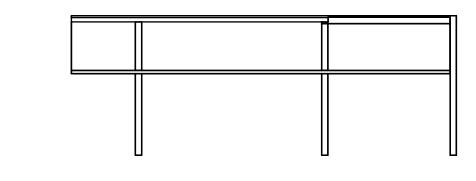




h

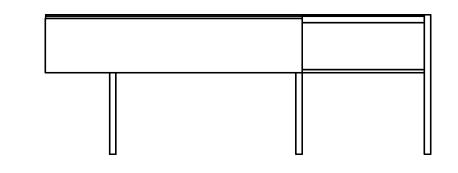
MONDRIAN SIDEBOAR

GENERAL MEASUREMENTS



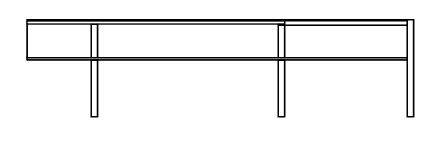
High Sideboard without Mondrian Door

Width 70,9" x Depth 17,7" x Height 25,6"



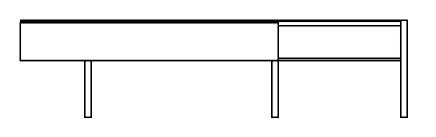
High Sideboard with Mondrian Door

Width 70,9" x Depth 17,7" x Height 25,6"



Low Sideboard without Mondrian Door

Width 70,9" x Depth 17,7" x Height 17,7"



Low Sideboard with Mondrian Door

Width 70,9" x Depth 17,7" x Height 17,7"

MONDRIAN SIDEBOAR

TECHNICAL INFORMATION

Structure: Certified reforested wood (multilaminated panels) dried in a kiln with controlled humidity.

Structure Assembly
Non-oxidizing clamps and special glue are used at the joints of the wood to keep the structure firm and resistant.

Feet Nylon feet

Removable Parts Structure and Top







MONDRIAN DESK

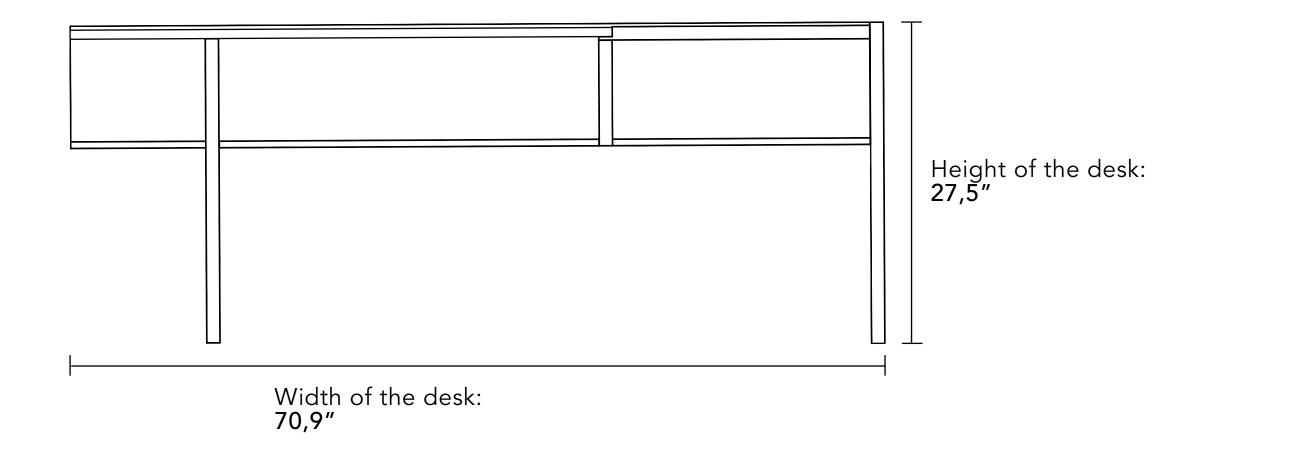



A collection with a rational soul, inspired by the painter Piet Mondrian and his artistic movement, Neoplasticism, whose principles are based on absolute geometric rigor and the adoption of pure geometric shapes. Practicality and attention to quality, ergonomics, and comfort prevail in the Mondrian products. As a result, we have the support provided by rigid and linear structures in contrast with rounded upholstery that offers comfort, all with a high level of customization: from the finish of the structures to the height of the seats and the type of armrests. The pieces in the collection, ranging from the living room to the bedroom, include a modular sofa system, chaise-longue and armchairs, coffee tables, sideboards, desks, nightstands, and a bed.

SIGNED BY RICARDO BELLO DIAS

MONDRIAN DESK

GENERAL MEASUREMENTS





Depth of the sideboard:

MONDRIAN DESK

TECHNICAL INFORMATION

Structure: Certified reforested wood (multilaminated panels) dried in a kiln with controlled humidity.

Structure Assembly
Non-oxidizing clamps and special glue are used at the joints of the wood to keep the structure firm and resistant.

Feet Nylon feet

Removable Parts Structure and Top







MONDRIAN COFFEE TABLE

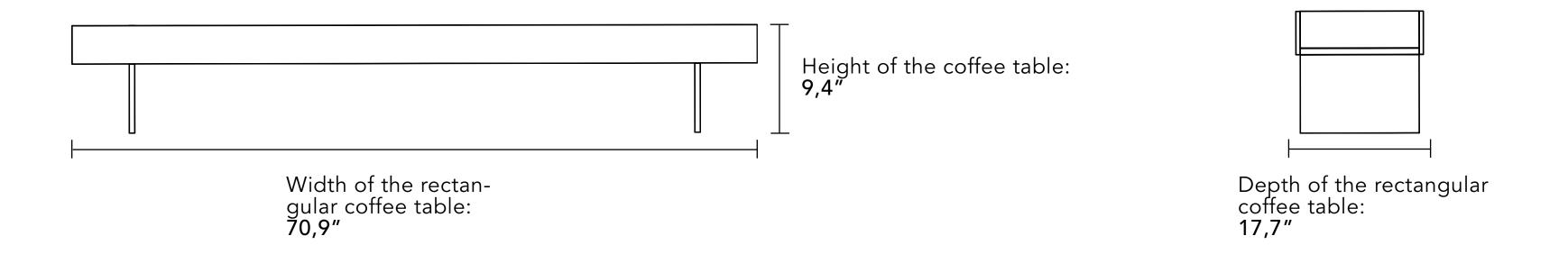


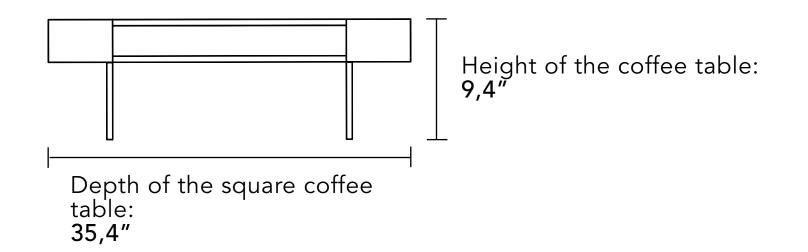
A collection with a rational soul, inspired by the painter Piet Mondrian and his artistic movement, Neoplasticism, whose principles are based on absolute geometric rigor and the adoption of pure geometric shapes. Practicality and attention to quality, ergonomics, and comfort prevail in the Mondrian products. As a result, we have the support provided by rigid and linear structures in contrast with rounded upholstery that offers comfort, all with a high level of customization: from the finish of the structures to the height of the seats and the type of armrests. The pieces in the collection, ranging from the living room to the bedroom, include a modular sofa system, chaise-longue and armchairs, coffee tables, sideboards, desks, nightstands, and a bed.

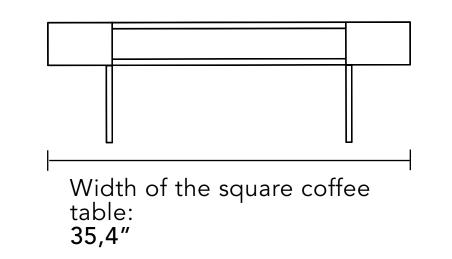
SIGNED BY RICARDO BELLO DIAS

MONDRIAN COFFEE TABLE

GENERAL MEASUREMENTS







MONDRIAN COFFEE TABLE

TECHNICAL INFORMATION

Structure: Certified reforested wood (multilaminated panels) dried in a kiln with controlled humidity.

Structure Assembly: Non-oxidizing clamps and special glue are used at the joints of the wood to keep the structure firm and resistant.

Feet: Nylon feet

Removable Parts: Structure and Top







AFFETTO ARMCHAIR

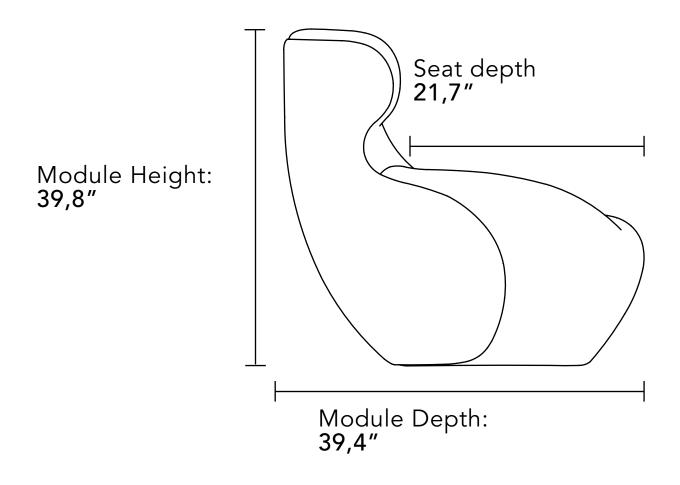


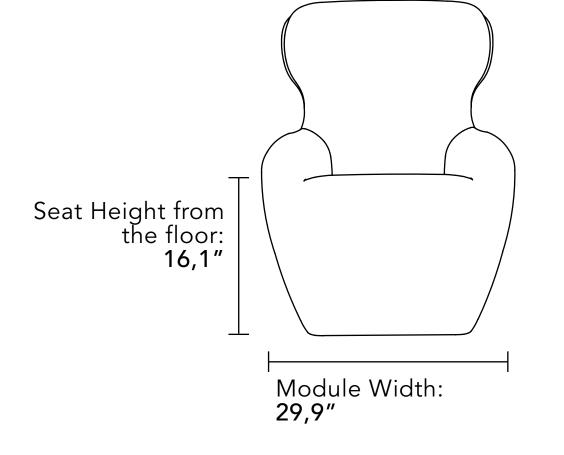
The Affetto Armchair is a piece of furniture that symbolizes a maternal embrace, inspired by Italian affection. With design and functionality tailored for nursing moments or a reading space, the armchair combines aesthetics with ergonomic support, featuring a gentle rocking system. The 'cloud' fabric amplifies the sensory experience, making it ideal for different environments, adding both aesthetic and emotional value.

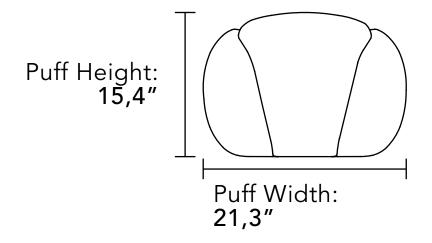
SIGNED BY CRYSTIAN FREIBERGER

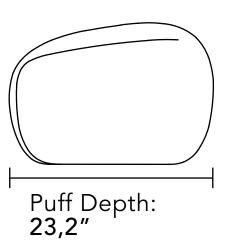
AFFETTO ARMCHAIR

GENERAL MEASUREMENTS









AFFETTO ARMCHAIR

GENERAL MEASUREMENTS



AFFETTO ARMCHAIR

TECHNICAL INFORMATION

Structure

Fiberglass and certified reforested wood (Eucalyptus Grandis and multilaminated panels), dried in a kiln with controlled humidity.

Structure Assembly
Non-oxidizing clamps and special glue are used at the joints of
the wood to maintain the structure firm and resistant.

Foam

Foams certified according to ISO 9001 standard, produced without CFC.

Comfort System

Woven elastic straps with high-carbon spring coils.

Seats

Fixed - HR foam (density 45 kg/m³), Soft foam (density 35 kg/m³), and 120g polyester fiber pad.

Backrests


Fixed - foam (density 20 kg/m³) and 120g polyester fiber pad.

Feet

Fixed base with aluminum rocking mechanism

Removable Parts

Non-removable







CLOUD ARMCHAIR

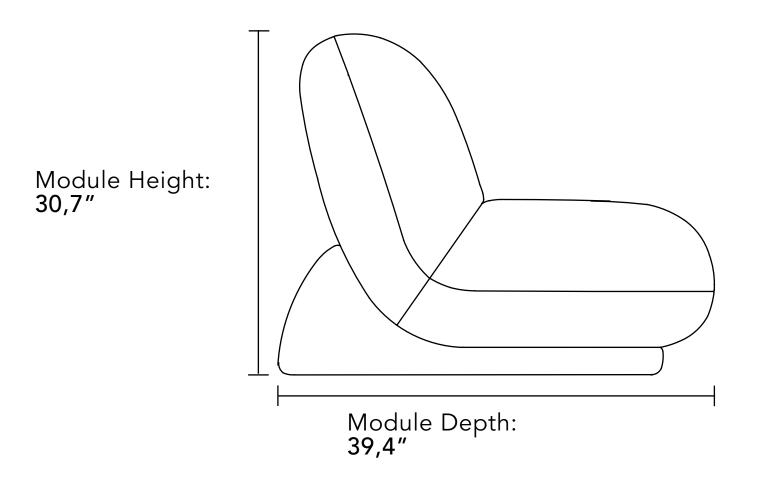


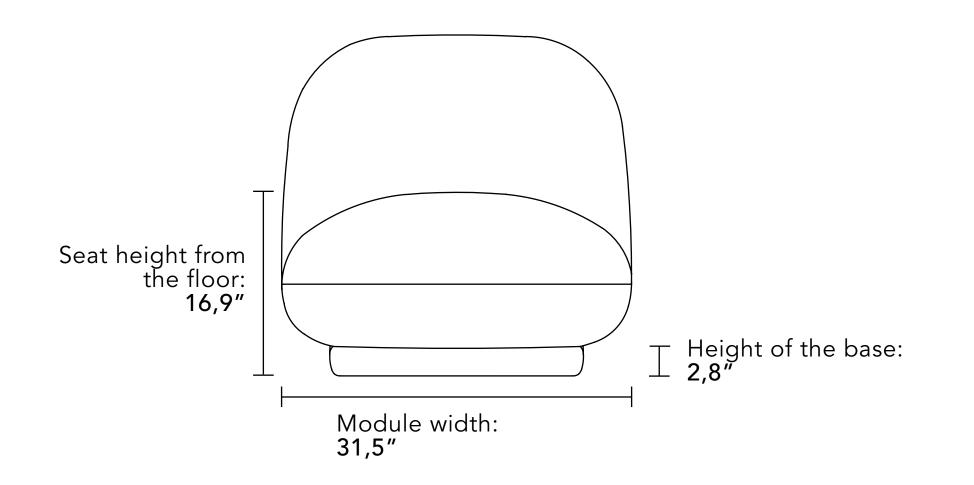
The Cloud Armchair, inspired by the natural and ethereal beauty of clouds, combines contemporary design with natural forms. Its upholstery resembles sheepskin, providing tactile comfort, while the sturdy base simulates rocks, creating a visual contrast. This art piece elevates any space, blending organic and linear lines, rich textures, and natural elements, offering not just a seat but an experience of harmony with nature.

SIGNED BY CRYSTIAN FREIBERGER

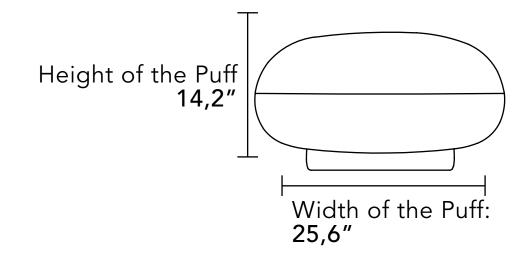
CLOUD ARMCHAIR

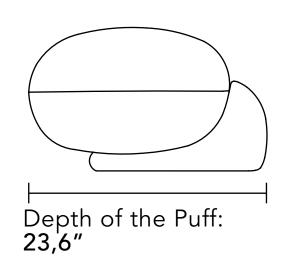
GENERAL MEASUREMENTS





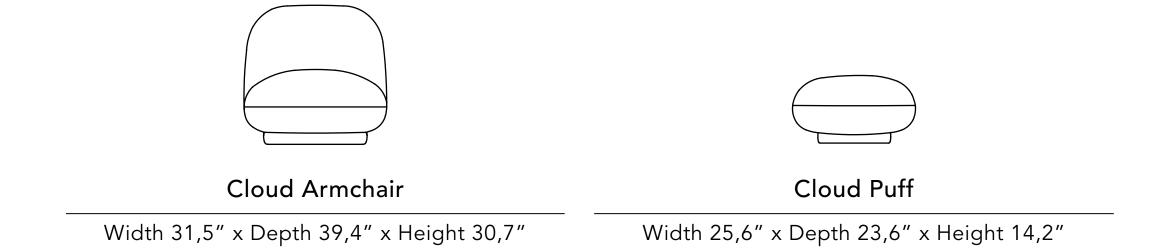
Height of the upholstered base	3,9"
Width of the backrest (with upholstered base)	17,7"
Seat depth	23,6"





CLOUD ARMCHAIR

GENERAL MEASUREMENTS



CLOUD ARMCHAIR

TECHNICAL INFORMATION

Structure

Certified reforested wood (Eucalyptus Grandis and multilaminated panels), dried in a kiln with controlled humidity.

Structure Assembly
Non-oxidizing clamps and special glue are used at the joints of
the wood to keep the structure firm and resistant.

Foam

Foams certified according to ISO 9001 standard, produced without CFC.

Comfort System
Woven elastic straps with high-carbon spring coils.

Seats

Fixed - Hiper Flex foam (density 29 kg/m³), Soft foam (density 35 kg/m³), and 120g polyester fiber pad

Backrests

Fixed - Hiper Flex foam (density 29 kg/m³), foam (density 20 kg/m³), and 120g polyester fiber pad

Feet

Polypropylene feet

Removable Parts

Non-removable







LI ARMCHAIR

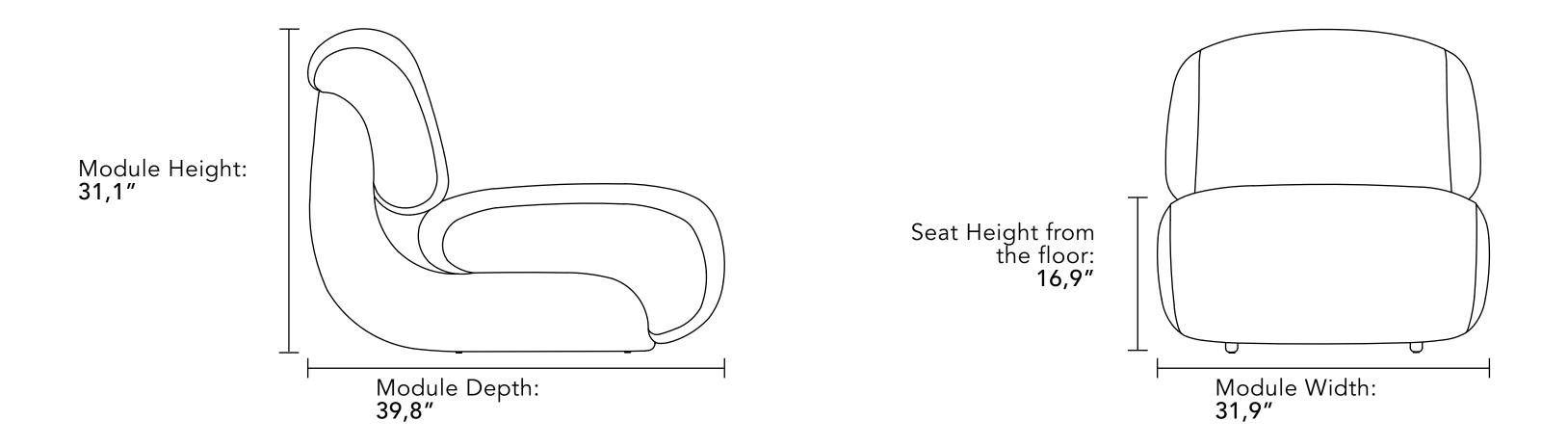


The Li armchair and pouf, when combined, function as a single piece: a chaise lounge to sit comfortably and enjoy relaxing moments, or, when used separately, an armchair that embodies a more sophisticated style, with a seamless design and a double solid wood structure that connects the backrest and seat, adding a touch of contemporary modernism.

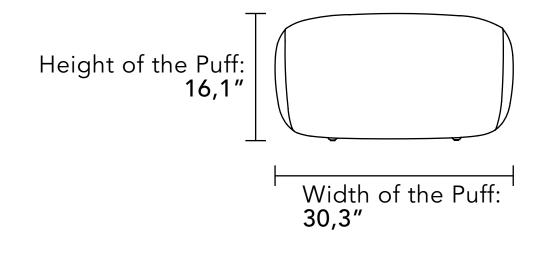
SIGNED BY LARISSA DIEGOLI

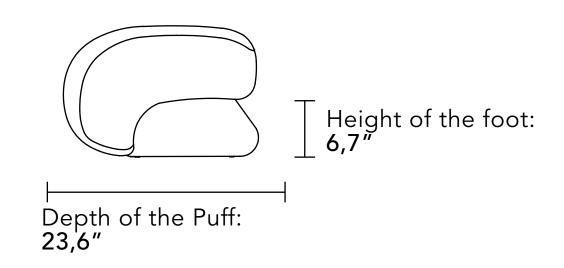
LI ARMCHAIR

GENERAL MEASUREMENTS



Height of the foot	7,1"
Width of the backrest	13,0"
Seat depth	24,8"





ARMCHAIR

TECHNICAL INFORMATION

Structure
Certified reforested wood (Eucalyptus Grandis and multilaminated panels), dried in a kiln with controlled humidity.

Structure Assembly
Non-oxidizing clamps and special glue are used at the joints of the wood to keep the structure firm and resistant.

Foam

Foams certified according to ISO 9001 standard, produced without CFC.

Comfort System
Woven elastic straps.

Seats

Fixed - Hiper Flex foam (density 29 kg/m³), Soft foam (density 35 kg/m³), and 120g polyester fiber pad.

Backrests

Fixed - Hiper Flex foam (density 29 kg/m³), Soft foam (density 35 kg/m³), and 120g polyester fiber pad.

Solid wood base in Jequitibá

Removable Parts

Non-removable







POUSO ARMCHAIR



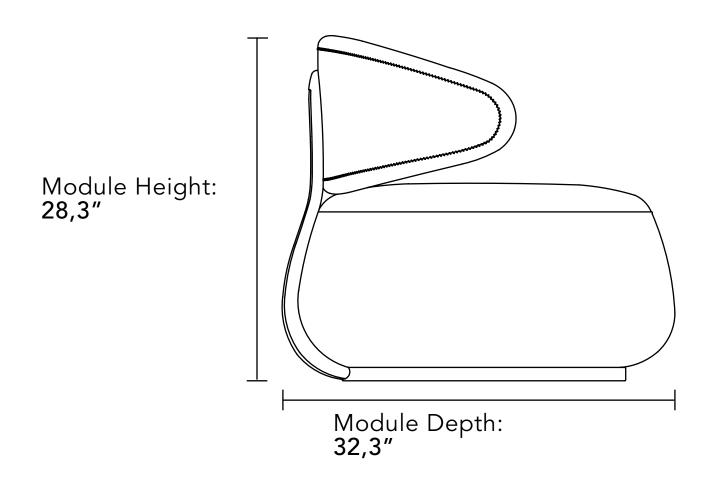
Designed to be a blend between a pouf and an armchair, the Pouso swivel armchair is a flight of creative freedom over conventions. Its creators, Leonardo Lattavo and Pedro Moog, find in the idea of hybridity one of their main creative strategies. With various upholstery options, this compact armchair, made with solid wood and upholstery, is extremely versatile and adapts well to any environment.

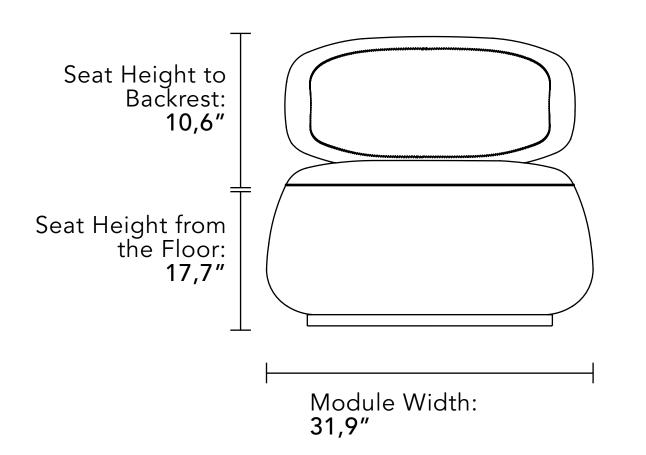
SIGNED BY LATTOOG

POUSO ARMCHAIR

GENERAL MEASUREMENTS

As it is a handcrafted product, variations in the provided measurements may occur. Bell'Arte reserves the right to make modifications to the product without prior notice.





Seat depth 25,2"

POUSO ARMCHAIR

TECHNICAL INFORMATION

Structure

Certified reforested wood (Eucalyptus Grandis and multilaminated panels), dried in a kiln with controlled humidity.

Structure Assembly
Non-oxidizing clamps and special glue are used at the joints of
the wood to keep the structure firm and resistant.

Foam

Foams certified according to ISO 9001 standard, produced without CFC.

Comfort System
Woven elastic straps.

Seats

Fixed - Hiper Flex foam (density 29 kg/m³), Soft foam (density 35 kg/m³), and 120g polyester fiber padr

Backrests

Fixed - Hiper Flex foam (density 29 kg/m³), Soft foam (density 35 kg/m³), and foam (density 28 kg/m³), and 120g polyester fiber pad.

Feet

Rotating base made of carbon steel in black with fabric covering.

Removable Parts

Non-removable







BOTERO ARMCHAIR

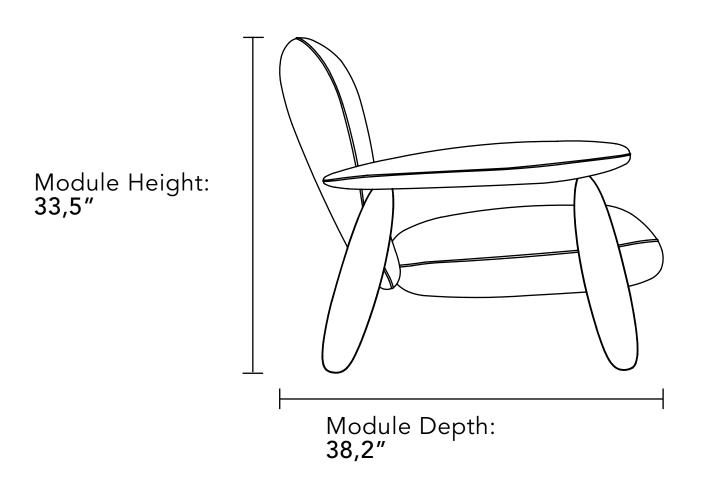


The design of the Botero armchair is inspired by the work of the renowned Colombian painter Fernando Botero. The most striking feature of Botero's paintings is the portrayal of chubby and voluminous bodies. This is often seen as a critique of human greed, yet always infused with humor. Keeping this in mind, the designers bring together two distinct worlds: the unmistakable lines of Scandinavian furniture (which heavily utilizes wood) combine with the current aesthetic that values abundant, organic, curvaceous, and upholstered volumes. The result is an iconic, fully upholstered piece that brings fresh air to the high-end furniture market.

SIGNED BY LATTOOG

BOTERO ARMCHAIR

GENERAL MEASUREMENTS



Seat Height to Backrest: 19,7" Seat Height from the Floor: 18,1"	
	Module Width: 35,4"

Seat depth	35,8"
Width	35,4"
Width of the arm	4,3"
Width of the backrest	26,4"

BOTERO ARMCHAIR

TECHNICAL INFORMATION

Structure
Galvanized carbon steel and multilaminated panels, dried in a kiln with controlled humidity.

Structure Assembly
Non-oxidizing clamps and special glue are used at the joints of
the panels to keep the structure firm and resistant.

Foam Soft foam (density 35 kg/m³) and foam (density 33 kg/m³).


Comfort System Woven elastic straps.

Seats
Fixed - Soft foam (density 35 kg/m³) and 120g polyester fiber pad.

Backrests

Fixed - Soft foam (density 35 kg/m³) and 120g polyester fiber pad.





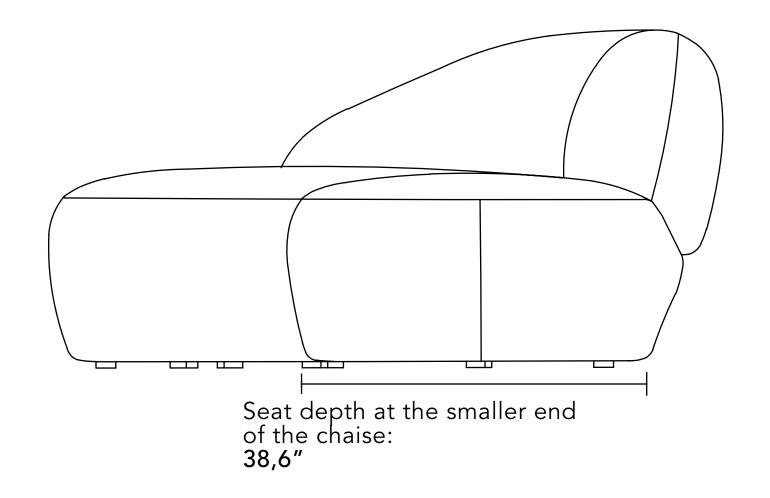




The Zenith Sofa, inspired by the astronomical term "zenith" – which represents the point in the sky directly above an observer – is a piece with striking design and style. With its innovative aesthetics and exceptional comfort, it balances form and function. Transformative, it redefines spaces with its bold design, serving not only as furniture but as a central piece of elegance and sophistication.

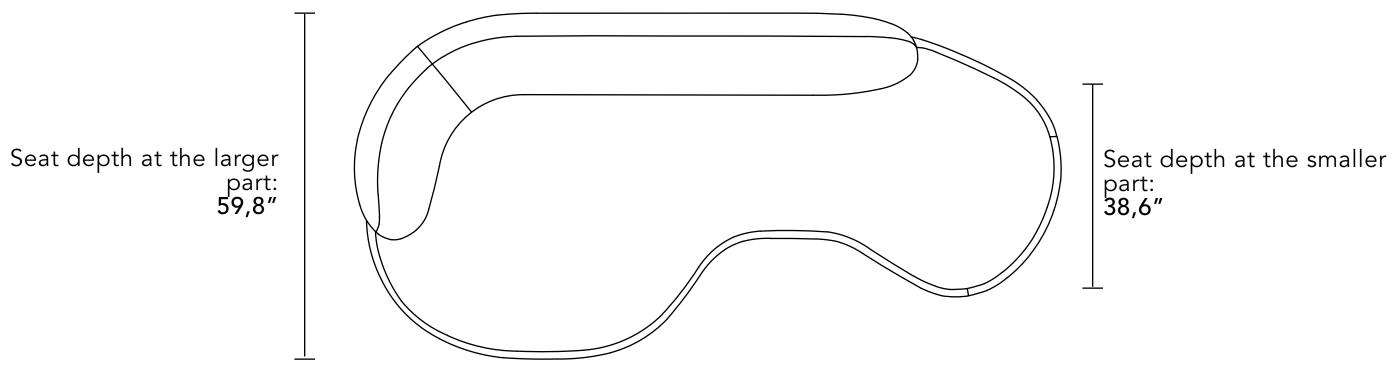
SIGNED BY CRYSTIAN FREIBERGER

GENERAL MEASUREMENTS



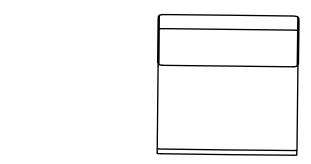
Seat height to backrest: 13,0"	
Seat height from the floor:	Module height: 29,9"

Height of the foot	1,2"
Chaise seat depth	55,1"
Backrest	13,4"



GENERAL MEASUREMENTS

As it is a handcrafted product, variations in the provided measurements may occur. Bell'Arte reserves the right to make modifications to the product without prior notice.



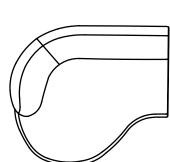
Module - Armrest-Free 1 Seat

1 Seat of 39,4"	
1 Seat of 43,3"	
1 Seat of 47,2"	



Module - Corner

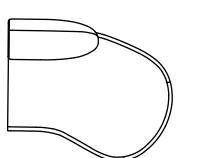
1	Seat	of	51,2	2"
1	Seat	of	66,9	7"



Module - Chaise

1 Chaise seat of 65,8"
1 Chaise seat of 73,6"

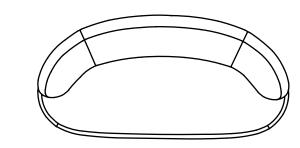
1 Chaise seat of 81,5"



Module - Armrest-Free 1 Seat Puff End

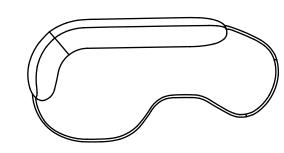
Module - Armiest-Free Fredt Full End
1 Seat of 50,0"
1 Seat of 57,9"
1 Seat of 65,8"
1 Seat of 73,6"
1 Seat of 81,5"
1 Seat of 89,4"

1 Seat of 97,0"



Module - 2 Arms - 1 Seat

1 Seat of 86,6"	
1 Seat of 102,4"	
1 Seat of 118,1"	




Module - Chaise + 1 Seat Puff End

1 Seat of 123,6"
1 Seat of 131,5"
1 Seat of 139,4"

Modules with top view

GENERAL MEASUREMENTS

As it is a handcrafted product, variations in the provided measurements may occur. Bell'Arte reserves the right to make modifications to the product without prior notice.



Modules with front view

INFORMATIONS TECHNICAL

Structure

Certified reforestation wood (Eucalyptus Grandis and multilayered plates) dried in an oven with controlled humidity.

Structure Assembly
In the joints of the wood, non-oxidizing staples and special glue are used to keep the structure firm and resistant.

Foam

Foams certified according to ISO 9001, produced without CFC.

Comfort System
Elastic webbing with helicoidal springs with high carbon content.

Seats

Fixed - Hiper Flex foam (density 29 kg/m³), Soft foam (density 35 kg/m³) and 120gr polyester fiber mat.

Backrests

Fixed - Hiper Flex foam (density 29 kg/m³), Soft foam (density 35 kg/m³) and polyester fiber mat (120gr).

Feet Made from solid wood.

Removable Parts

Does not disassemble







FLAKE SOFA

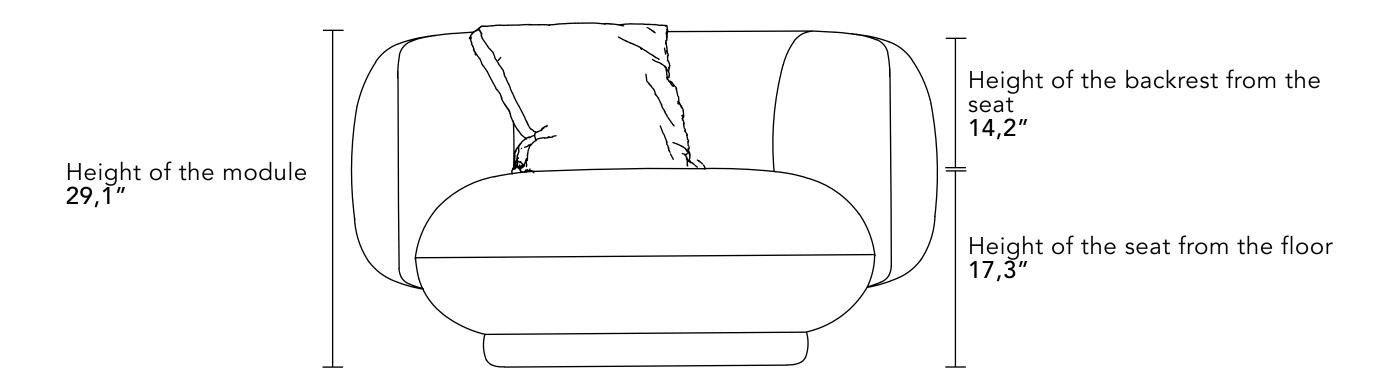


Inspired by snowflakes, the Flake Sofa and Armchair are a study of form and aesthetics. With a structure divided into three parts, they capture the ephemeral beauty of the flakes. The organic design suggests lightness, while the boucle fabric upholstery provides a rich tactile experience. These pieces are more than just furniture; they are artistic expressions that combine modernity with natural elements.

SIGNED BY CRYSTIAN FREIBERGER

FLAKE SOFA

GENERAL MEASUREMENTS

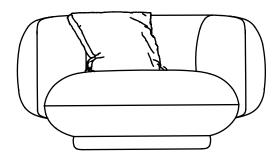


Height of the foot	0,98"
Width of the backrest	11,8"
Width of the armrest	11,8"
Depth to backrest (smaller side)	25,6"
Depth to backrest (larger side)	28,7"
Depth	41,0"

FLAKE SOFA

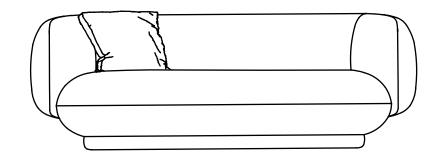
GENERAL MEASUREMENTS

As it is a handcrafted product, variations in the provided measurements may occur. Bell'Arte reserves the right to make modifications to the product without prior notice.



Module - Armchair - 2 Arms - 1 Seat

1 Seat of 27,6" + 2 Arms of 11,8" = 51,2" 1 Decorative pillow 19,7"x19,7"



Module - 2 Arms - 1 Seat

1 Seat of $61.0'' + 2$ Arms of $11.8'' = 84.6''$
1 Decorative pillow 19,7"x19,7"

1 Seat of 68,9" + 2 Arms of 11,8" = 92,5" 1 Decorative pillow 19,7"x19,7"

1 Seat of 76,8" + 2 Arms of 11,8" = 100,4" 3 Decorative pillows 19,7"x19,7"

1 Seat of 84,6" + 2 Arms of 11,8" = 108,3" 3 Decorative pillows 19,7"x19,7"

1 Seat of 92,5" + 2 Arms of 11,8" = 116,1" 3 Decorative pillows 19,7"x19,7"

FLAKE SOFA

TECHNICAL INFORMATION

Structure:

Certified reforestation wood (Eucalyptus Grandis and Multilaminated Plates), dried in a kiln with controlled humidity.

Structure Assembly: In the joints of the wood, non-oxidizing staples and special glue are used to maintain the structure firm and resistant.

Foam:

Foams certified according to ISO 9001 standards, produced without CFC.

Comfort System: Elastic webbing with high-carbon steel springs.

Seats:

Fixed - Soft foam [density 35 kg/m³] and 120g polyester fiber filling.

Backrests:

Fixed - Soft foam [density 35 kg/m³], foam [density 28 kg/m³], soft foam [density 20 kg/m³] and 120g polyester fiber filling.

Feet:

Wooden feet with rubber pads.

Removable Parts: Non-removable.







ÁRGILA SOFA

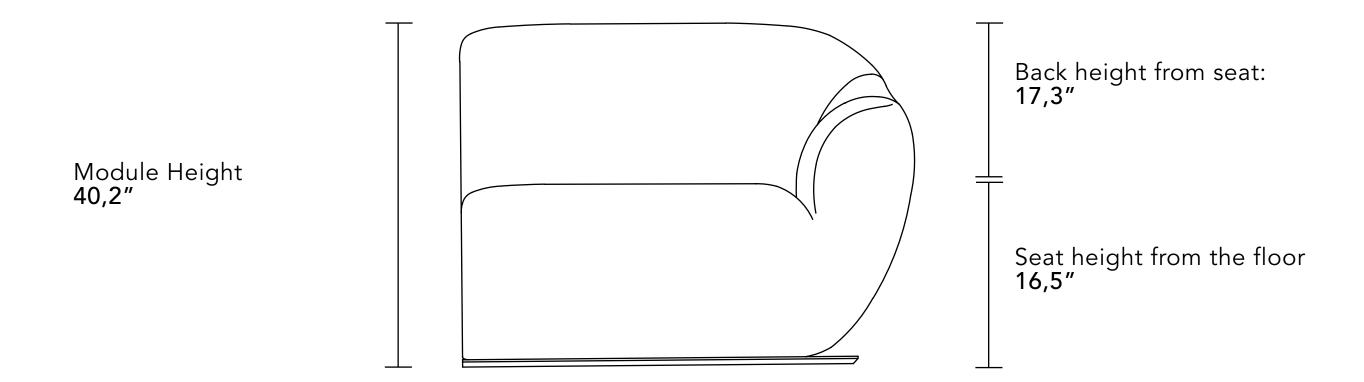


The plasticity of clay, which when molded can take on organic and delicate shapes, inspired the project. The Árgila sofa meets the basic requirements to be present in any environment. Its versatility is evident in its compact dimensions, despite offering perfect ergonomics that provide support and a very comfortable seating experience. With a clean, compact design and rounded lines, it offers a light and fluid appearance. The natural wood veneer base, in addition to warming the piece, completes the composition.

SIGNED BY LARISSA DIEGOLI

ÁRGILA SOFA

GENERAL MEASUREMENTS

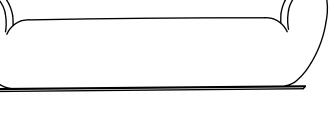


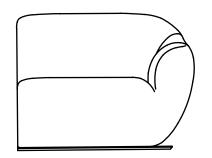
Seat depth	25,2"
Leg height	1,2"

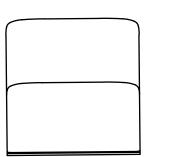
ÁRGILA SOFA

GENERAL MEASUREMENTS









Module - 2 Arms - 1 Seat
1 Seat of 61,8" + 2 Arms of 11" = 83,9"
1 Seat of 69,7" + 2 Arms of 11" = 91,7"
1 Seat of 77,6" + 2 Arms of 11" = 99,6"
1 Seat of 85,4" + 2 Arms of 11" = 107,5"
1 Seat of 93,3" + 2 Arms of 11" = 115,4"
1 Seat of 101,2" + 2 Arms of 11" = 123,2"

Module - 1 Arm - 1 Seat
1 Seat of 30,7" + 1 Arm of 11" = 41,7"
1 Seat of 34,6" + 1 Arm of 11" = 45,7"
1 Seat of 38,6" + 1 Arm of 11" = 49,6"
1 Seat of 42,5" + 1 Arm of 11" = 53,5"
1 Seat of 46,5" + 1 Arm of 11" = 57,5"
1 Seat of 50,4" + 1 Arm of 11" = 61,4"

Module - NO Arms - 1 Seat
1 Seat of 30,7"
1 Seat of 34,6"
1 Seat of 34,6"
1 Seat of 42,5"
1 Seat of 46,5"
1 Seat of 50,4"

ÁRGILA SOFA

TECHNICAL INFORMATION

Structure:

Certified reforested wood (Eucalyptus Grandis and Laminated Plates), dried in a kiln with controlled humidity.

Frame Assembly: Non-oxidizing clips and special glue are used at the joints of the woods to maintain a firm and resistant structure.

Foam:

Foams certified according to ISO 9001, produced without CFC.

Comfort System: Elastic webbing woven with helical springs with high carbon content.

Seats:

Fixed - Hiper Flex foam [density 29 kg/m³], Soft foam [density 35 kg/m³], and 120g polyester fiber blanket.

Backrests:

Fixed - Hiper Flex foam [density 29 kg/m³], foam [density 28 kg/m³], Soft foam [density 20 kg/m³], and 120g polyester fiber blanket.

Feet:

Laminated base

Removable Parts:

Body and Laminated Base







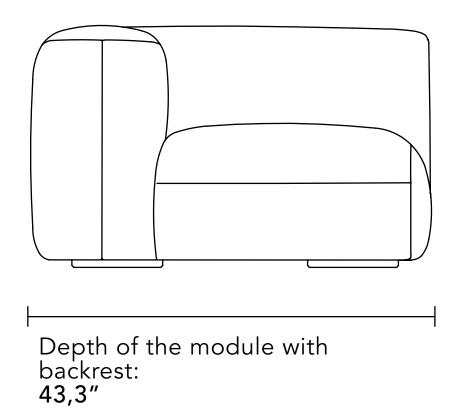


O Sofá Bubuia, inspirado na palavra indígena "bubuia", reflete relaxamento e serenidade. Com um sistema inovador de conforto, utilizando uma combinação de diferentes tipos de espumas, e versatilidade de composição, este sofá oferece uma experiência de assento única, evocando a sensação de flutuar. Ele pode ser configurado de várias maneiras, incluindo arranjos em ilha, que permitem sua colocação no centro de ambientes, servindo como um elo de integração entre diferentes espaços. Ideal para ambientes modernos, ele é uma expressão de design inteligente, proporcionando um refúgio de paz e conforto.

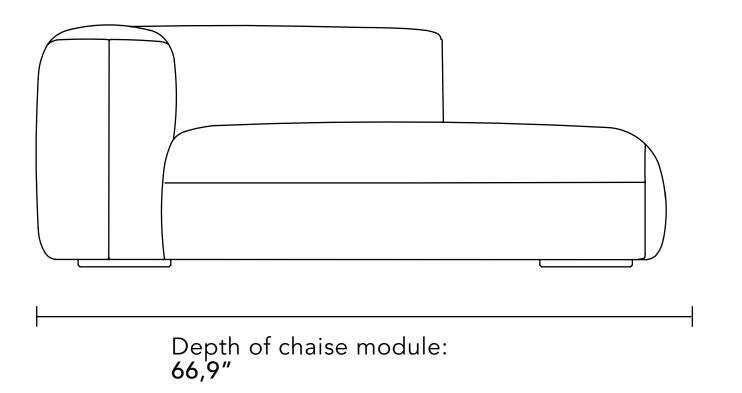
SIGNED BY CRYSTIAN FREIBERGER

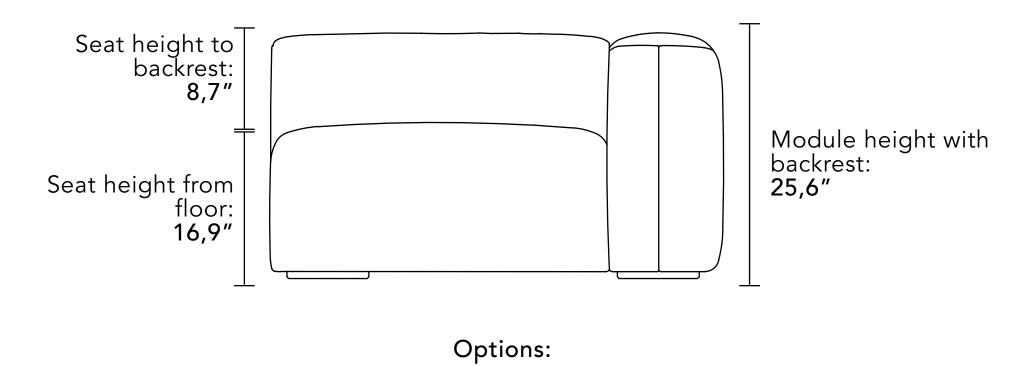
GENERAL MEASUREMENTS

As it is a handcrafted product, variations in the provided measurements may occur. Bell'Arte reserves the right to make modifications to the product without prior notice.



Height of the leg	0,16"
Width of the backrest	11,8"
Width of the armrest	11,8"
Depth of the module without backrest	31,5"








USB (M) Induction Charger

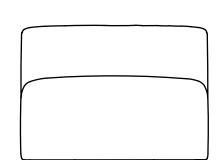


AVAILABLE MODULATIONS



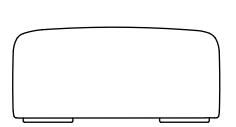
Module - 1 Arm -	1	Seat - '	1	Backrest
------------------	---	----------	---	----------

1 Seat of 35,4" + 1 Arm of 11,8" = 47,2"
1 Seat of 39,4" + 1 Arm of 11,8" = 51,2"
1 Seat of 43,3" + 1 Arm of 11,8" = 55,1"



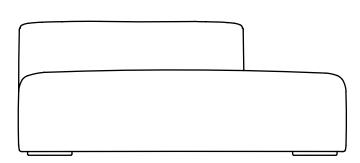
Module - No Arm - 1 Seat - 1 Backrest

1 Seat of 35,4"	
1 Seat of 39,4"	
1 Seat of 43,3"	



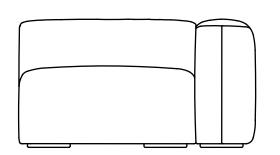
Module - No Arms - No Backrest - 1 Seat

1 Seat of 35,4"
1 Seat of 39,4"
1 Seat of 43,3"



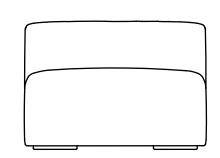
Module - No Arm - 1 Seat - 1 Backrest - Puff 19,6"

1 Seat of 35,4" + Puff 19,7" = 55,1"
1 Seat of 39,4" + Puff 19,7" = 59,1"
1 Seat of 43 3" + Puff 19 7" = 63 0"



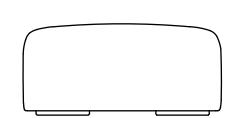
Module - Chaise - Arm - 1 Backrest - 1 Seat

1 Seat of 35,4" + 1 Arm of 11,8" = 47,2"	
1 Seat of 39,4" + 1 Arm of 11,8" = 51,2"	
1 Seat of 43,3" + 1 Arm of 11,8" = 55,1"	



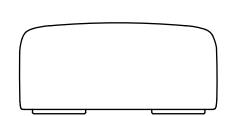
Module - Chaise - Without Arm - 1 Seat

1 Seat of 35,4"
1 Seat of 39,4"
1 Seat of 43,3"



Module - Chaise - Without Arms - 1 Seat

1 Seat of 35,4"	
1 Seat of 43,3"	
1 Seat of 47,2"	

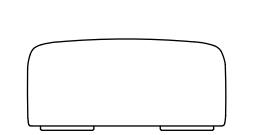


Module - Puff - 1 Seat - Depth 23,6"

1 Seat of 35,4"
1 Seat of 39,4"
1 Seat of 43,3"

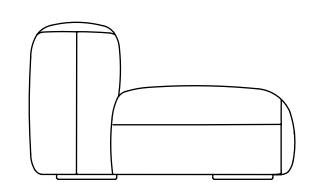
AVAILABLE MODULATIONS

As it is a handcrafted product, variations in the provided measurements may occur. Bell'Arte reserves the right to make modifications to the product without prior notice.



Module - Without Arms - 1 Seat - Without Backrest

1 Seat of 35,4" + Puff of 19,7" = 55,1"
1 Seat of 39,4" + Puff of 19,7" = 59,1"
1 Seat of 43,3" + Puff of 19,7" = 63,0"
1 Seat of 47,2" + Puff of 19,7" = 66,9"
1 Seat of 51,2" + Puff of 19,7" = 70,9"
1 Seat of 55,1" + Puff of 19,7" = 74,8"



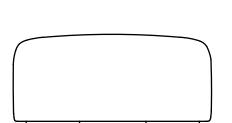
Module - 1 Arm - Without Backrest - 1 Seat

1 Seat of 35,4" + 1 Arm of 11,8" = 47,2"
1 Seat of 39,4" + 1 Arm of 11,8" = 51,2"
1 Seat of 43,3" + 1 Arm of 11,8" = 55,1"





23,6" x 35,4"




Module - Puff - 1 Seat - 43,3" Depth

1 Seat of 35,4"
1 Seat of 39,4"
1 Seat of 43,3"



Module - Pillow

23,6" x 23,6"



Module - Cabinet with drawer | Cabinet with drawer and Multi-plug Tower

Width 17,7" x Depth 42,1" x Height 13"

TECHNICAL INFORMATION

Structure

Certified reforested wood (Eucalyptus Grandis and Multilaminate Planks), dried in an oven and with controlled humidity.

Structure Assembly
Non-oxidizing fasteners and special glue are used at the joints of
the wood to keep the structure firm and resistant.

Foam

Foams certified according to ISO 9001, produced without CFC.

Seats

Fixed - Hiper Flex foam [density 29 kg/m³], visco foam [density 45 kg/m³], foam [density 35 kg/m³] and polyester fiber mat 120gr

Backrests

Fixed - Hiper Flex foam [density 29 kg/m³], Soft foam [density 20 kg/m³], foam [density 28 kg/m³] and polyester fiber mat 120gr

Feet

Black carbon steel - Epoxy

Removable Parts Does not dismantle







MONOLITOS SOFA

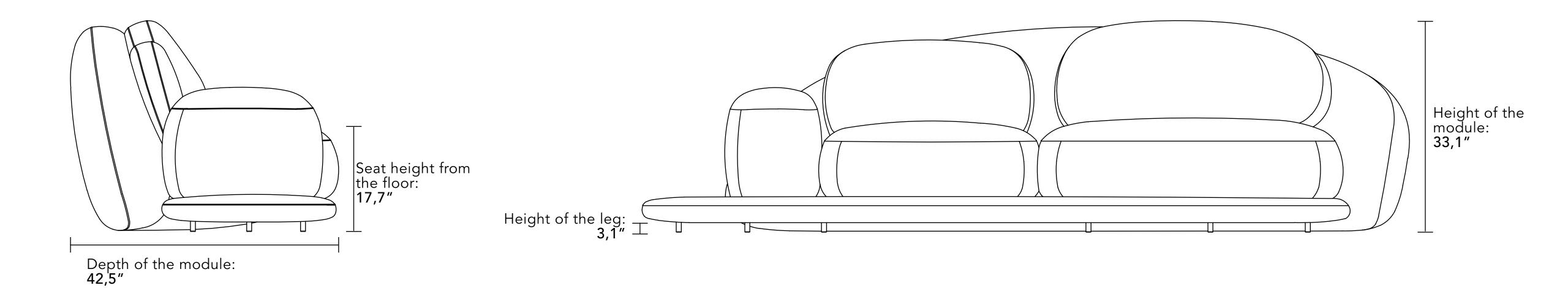


The Monolitos Sofa marks the beginning of the partnership between Bell'Arte and the Lattoog Studio. Following a recurring strategy in the creative process of designers Leonardo Lattavo and Pedro Moog, the concept of this sofa is anchored in forms found in nature: river stones (pebbles) are here translated into ergonomic and soft shapes that give life to this sofa. Complemented by other elements such as amorphous bases, curved backrests, and side tables, a wide range of sizes and compositions becomes available. Furthermore, poufs in various sizes serve as large "soft stones," expanding the possibilities for compositions. The result is a sculptural sofa that stands out for its organic and ample appearance, inviting relaxation, balance, and tranquility.

SIGNED BY LATTOOG

MONOLITOS SOFA

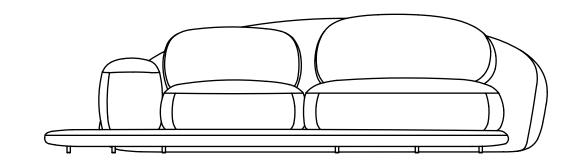
GENERAL MEASUREMENTS



MONOLITOS SOFA

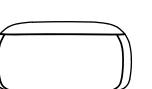
AVAILABLE MODULATIONS

As it is a handcrafted product, variations in the provided measurements may occur. Bell'Arte reserves the right to make modifications to the product without prior notice.



Monolitos - 1 Arm - 2 Seats

- 1 Larger seat 41,3" + 1 Smaller seat 27,6" + 1 Arm 15,0" + Support table 28,0" = 112,6"
- 1 Larger seat 49,2" + 1 Smaller seat 27,6" + 1 Arm 15,0" + Support table 28,0" = 119,6"
- 1 Larger seat 57,1" + 1 Smaller seat 27,6" + 1 Arm 15,0" + Support table 28,0" = 127,6"



Monolitos - Puff

Width 25,2" x Depth 21,3" x Height 16,1"

Width 31,9" x Depth 23,6" x Height 17,7"

Width 40,2" x Depth 26,4" x Height 18,5"

MONOLITOS SOFA

TECHNICAL INFORMATION

Structure Material

Multilayer plywood dried in a kiln with controlled humidity.

Structure Assembly
In the joints of the plywood, non-oxidizing staples and special glue are used to keep the structure firm and resistant.

Foams certified according to ISO 9001, produced without CFC.

Comfort System
Elastic webbing woven with cone-shaped springs with a high carbon content.

Seats

Fixed - Hiper Flex foam (29 kg/m³ density), Soft foam (35 kg/m³ density), and 120gr polyester fiber mat.

Backrests


Fixed - Hiper Flex foam (29 kg/m³ density), Soft foam (35 kg/m³ density), D20 Soft foam (20 kg/m³ density), and 120gr polyester fiber mat.

Legs

Laminated/painted steel legs

Removable Parts

Does not disassemble







KUYA SOFA

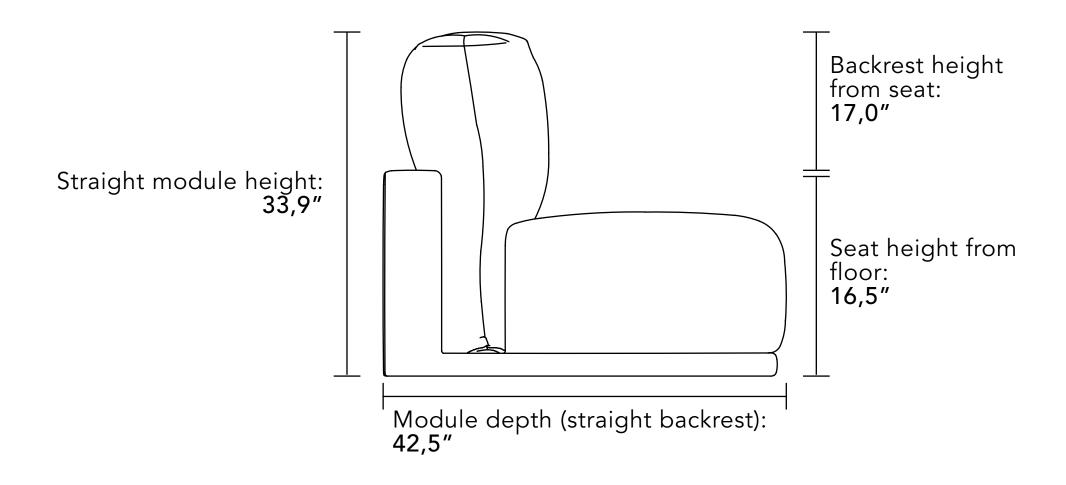


The Kuya Sofa, inspired by the Tupi-Guarani word "Kuya" (shelter), is a refuge within the home. At first glance, its back cushions may seem ordinary, but they reveal an intelligent mechanism system that allows the cushions to be raised at the top, transforming them into stable headrests. This feature is not just a design detail; it is an innovation created to provide maximum comfort, perfectly adapting to each user's needs. The Kuya's aesthetic is also noteworthy, its appearance invites rest and relaxation, complementing spaces with its elegant simplicity and welcoming charm.

SIGNED BY CRYSTIAN FREIBERGER

KUYA SOFA

GENERAL MEASUREMENTS

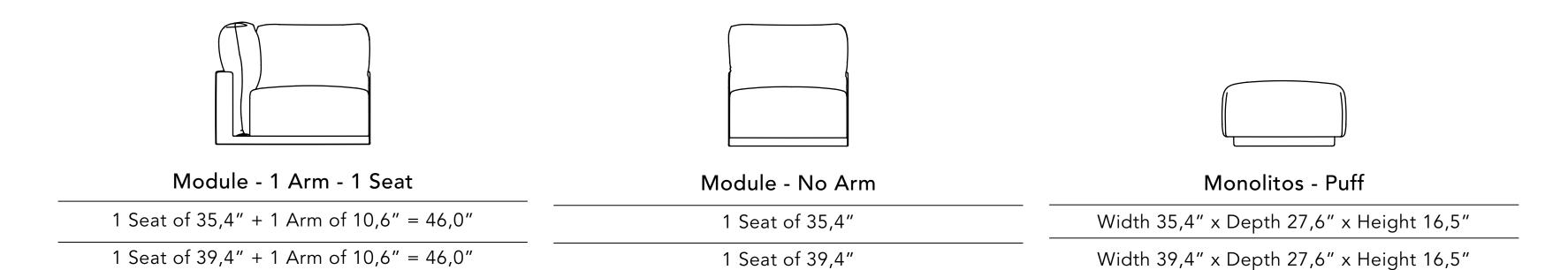


Height of the reclined module: 29,5"	Module depth (straight backrest):
	Module depth (straight backrest): 45,7"

Seat depth	26,8
Leg height	1,2"

KUYA SOFA

AVAILABLE MODULATIONS



KUYA SOFA

TECHNICAL INFORMATION

Structure

Certified reforested wood (Eucalyptus Grandis and Plywood Sheets) dried in a kiln and with controlled humidity.

Structure Assembly
Non-oxidizing clamps and special glue are used at the wood
joints to maintain the structure firm and resistant.

Foam

Foams certified according to ISO 9001, produced without CFC.

Comfort System Elastic webbing with helicoidal springs with a high carbon content.

Seats

Fixed - Hiper Flex foam [density 29 kg/m³], Soft foam [density 35 kg/m³], and 120g polyester fiber padding.

Backrests

Fixed - Hiper Flex foam [density 29 kg/m³], Soft foam [density 28 kg/m³], and 120g polyester fiber padding.

Backrest Cushion and Armrest Cushion: Fixed - Hiper Flex foam [density 29 kg/m³], visco foam [density 43 kg/m³], Soft foam [density 28 kg/m³], and 120g polyester fiber padding.

Sofa Legs: Made of solid wood

Removable Parts

Does not disassemble







MUSH TABLE



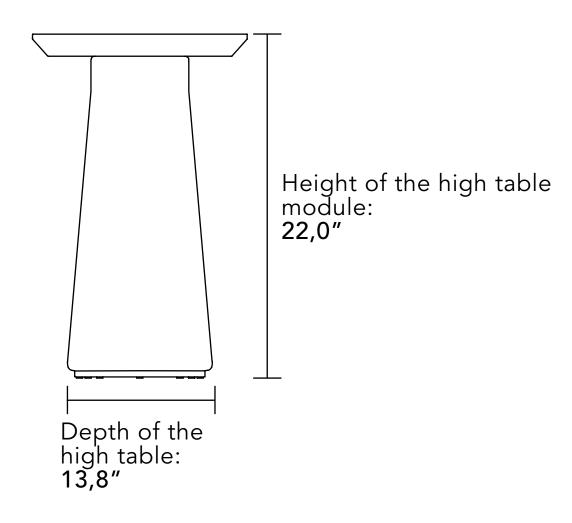
The Mush Table is inspired by nature, more specifically by the shape of mushrooms. Its top, reminiscent of a mushroom cap, and the base, resembling the stem, make this table a unique and striking piece. The foam-covered base not only mimics the texture of a mushroom but also adds a cozy touch — a feature rarely seen in side tables. The top, made of natural wood veneer, features a sophisticated detail: a specially designed recess to accommodate a stitched leather insert. This element is not only aesthetic but also a celebration of the brand's DNA, incorporating upholstery and stitching into side tables, highlighting attention to detail and quality. This combination of materials and design results in a table that is not only functional but also a statement piece, perfect for spaces seeking exclusivity and elegance.

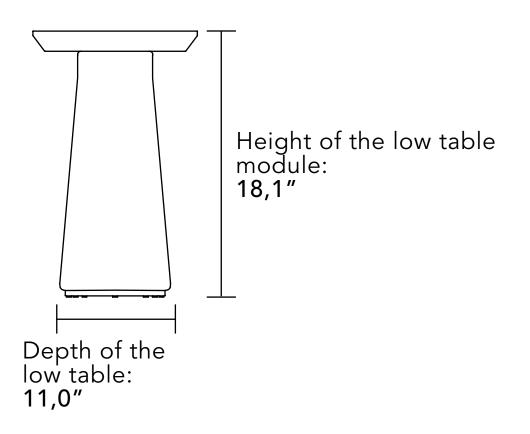
SIGNED BY CRYSTIAN FREIBERGER

MUSH

TABLE

GENERAL MEASUREMENTS





MUSHTABLE

TECHNICAL INFORMATION

Body and Top Structure: Reforestation woods (mdf and multilayered boards), ecologically correct procedure with controlled humidity.

Structure Assembly
In the joints of the woods, non-oxidizing clamps and special glue are used to maintain the structure firm and resistant.

Feet Nylon Base







VISION CHAISE



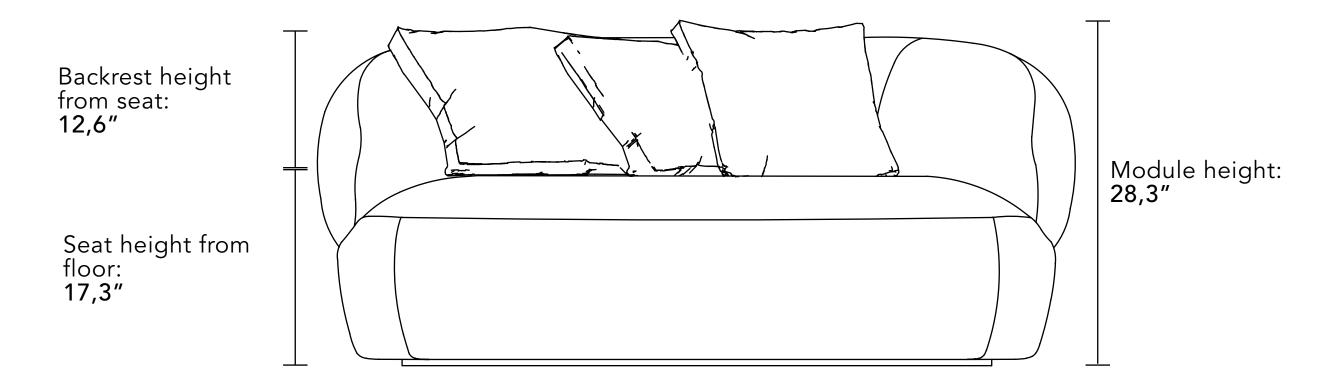
The Vision Chaise, designed by Crystian Freiberger, is an ode to authenticity and freedom of perspective, embodying the essence of the METASER Collection by Bell'Arte. This piece not only enriches the space with its 360° rotating aesthetic, but also invites reflection on our true essence, serving as a poetic reminder to see and live beyond the visible.

SIGNED BY CRYSTIAN FREIBERGER

VISION CHAISE

GENERAL MEASUREMENTS

As it is a handcrafted product, variations in the provided measurements may occur. Bell'Arte reserves the right to make modifications to the product without prior notice.



Base height 1,9"

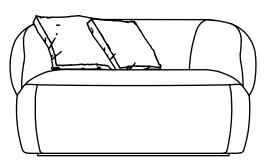
VISION CHAISE

AVAILABLE MODULATIONS

As it is a handcrafted product, variations in the provided measurements may occur. Bell'Arte reserves the right to make modifications to the product without prior notice.

Vision Independent Chaise - 3 Cushions

Width: 66,9" x Depth: 66,9" x Height: 28,3" 3 Decorative Cushions 23,6" x 19,7"



Vision Independent Chaise - 2 Cushions

Width 51,2" x Depth 59,1" x Height 28,3" 2 Decorative Cushions 23,6" x 19,7"

VISION CHAISE

TECHNICAL INFORMATION

Structure:

Certified reforested wood (Eucalyptus Grandis and multilayered boards) dried in a kiln with controlled humidity.

Structure Assembly: Non-oxidizing staples and special glue are used at the joints of the woods to maintain the structure firm and resistant.

Foam:

Foams certified according to ISO 9001, produced without CFC.

Comfort System: Elastic springs interwoven with helicoidal coils with a high carbon content.

Seats:

Fixed - Hiper Flex foam (density 29 kg/m³), Soft foam (density 35 kg/m³), and 120gr polyester fiber pad.

Backrests:

Fixed - Hiper Flex foam (density 29 kg/m³), Soft foam (density 35 kg/m³), foam (density 20 kg/m³), and 120gr polyester fiber pad.

Feet:

Rotating base in carbon steel.

Removable Parts:

Non-removable.







FOLK SOFA



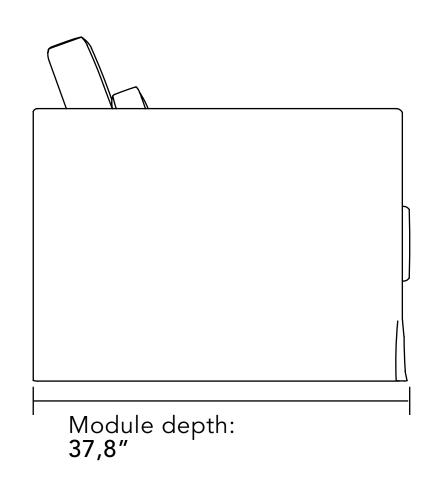
Inspired by the laid-back and full of personality style that its name reflects, the Folk sofa has firm yet elegant lines, hidden behind its cover. This same cover provides, in addition to the casual look, incredible practicality, especially for party and gathering spots like gourmet balconies, for example. The surprising comfort and enveloping sensation that the Folk sofa offers are only possible due to its seat cushions made with pocket springs surrounded by high-quality, specially dense foams.


SIGNED BY RICARDO BARDDAL

FOLK SOFA

GENERAL MEASUREMENTS

As it is a handcrafted product, variations in the provided measurements may occur. Bell'Arte reserves the right to make modifications to the product without prior notice.



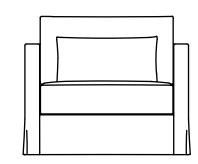


Seat depth	25,2"
Arm height from seat	9,4"
Arm height from floor	28,0"
Leg height	1,2"
Arm width	3,9"

FOLK SOFA

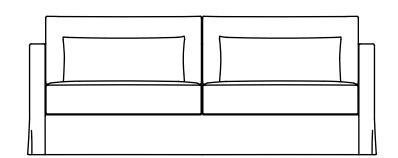
AVAILABLE MODULATIONS

As it is a handcrafted product, variations in the provided measurements may occur. Bell'Arte reserves the right to make modifications to the product without prior notice.



Module - 2 Arms - 1 Seat

1 Seat of 35,4" + 2 Arms of 3,9" = 43,3"



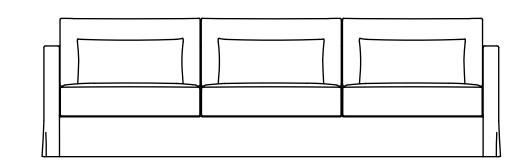
Module - 2 Arms - 2 Seats (Split Structure)

2 Seats of 35,4" + 2 Arms of 3,9" = 78,7"

2 Seats of 39,4" + 2 Arms of 3,9" = 86,6"

2 Seats of 43.3" + 2 Arms of 3.9" = 94.5"

2 Seats of 47,2" + 2 Arms of 3,9" = 102,4"



Module - 2 Arms - 3 Seats (Split Structure)

3 Seats of 35,4" + 2 Arms of 3,9" = 114,2"

FOLK SOFA

TECHNICAL INFORMATION

Structure: Certified reforested wood (Eucalyptus Grandis and OSB boards) dried in a kiln with controlled humidity.

Structure Assembly
Galvanized staples and special glue are used in the joints to keep the structure firm and resistant.

Foam

Foams certified according to ISO 9001, produced without CFC.

Comfort System
Pocket springs over elastic straps interlaced with Bonnell springs.

Seats Loose - foam [D-26 Soft] covered with polyester fiber.

Backrests

Fixed - foam [D-28] covered with polyester fiber.

Loose - foam [Hiper Flex D-26 / D-20 Soft] covered with polyester fiber.

Fixed - foam [D-28] covered with polyester fiber.

Feet Wood - [1,2"] in height.

Removable Parts Seats and feet.







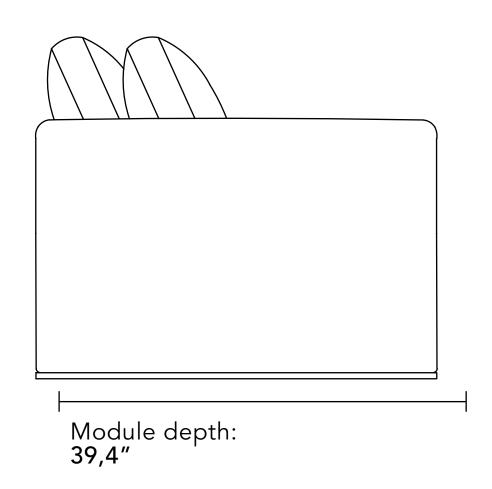


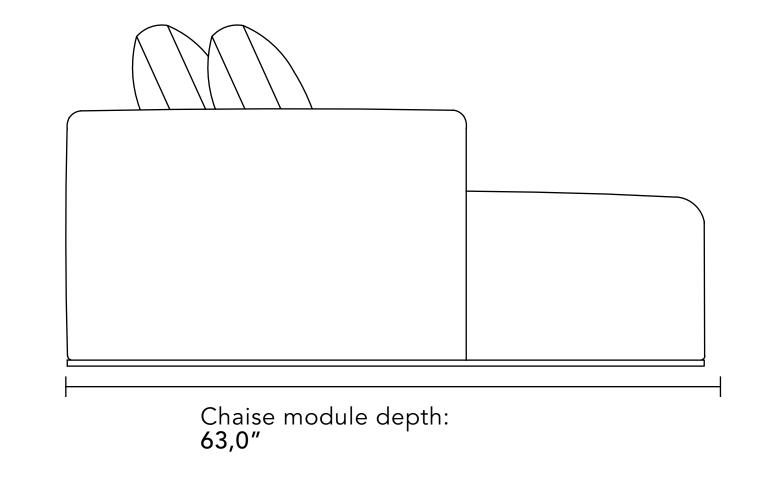
A well-aligned, timeless, and very versatile model. Its clean and minimalistic lines prioritize comfort and functionality. Its front/back modularity was designed to meet the needs of both large and small spaces, ensuring the perfect integration of environments.

SIGNED BY LARISSA DIEGOLI

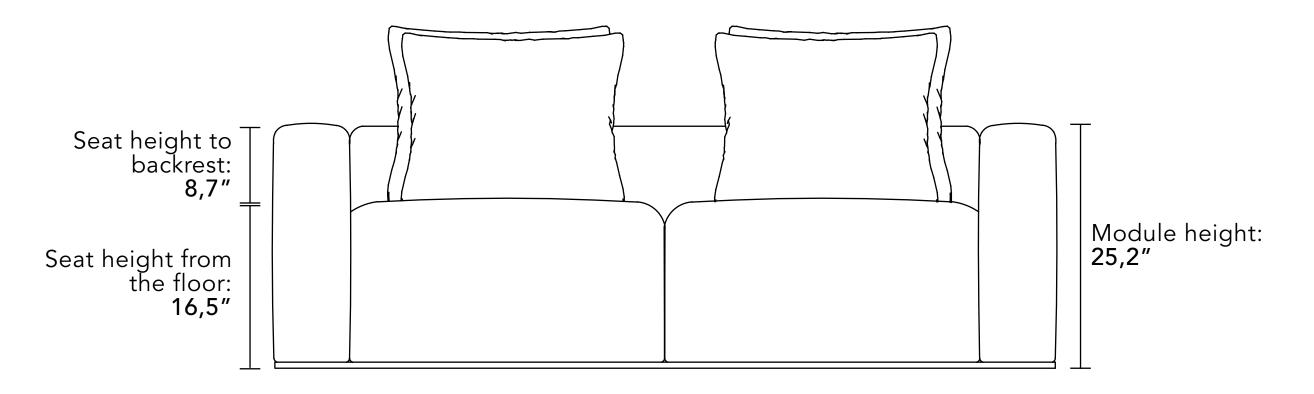
GENERAL MEASUREMENTS

As it is a handcrafted product, variations in the provided measurements may occur. Bell'Arte reserves the right to make modifications to the product without prior notice.



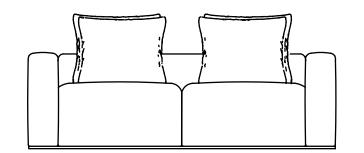


Seat depth	30,7"
Arm height from seat	8,7"
Arm height from floor	25,2"
Leg height	1,6"
Arm width	7,9"



AVAILABLE MODULATIONS

As it is a handcrafted product, variations in the provided measurements may occur. Bell'Arte reserves the right to make modifications to the product without prior notice.



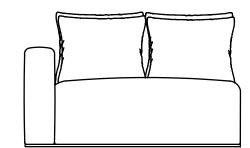
Module - 2 Arms - 2 Seats - 1 Backrest

2 Seats of 31.5" + 2 Arms of 7.9" = 78.7"

 $\overline{2 \text{ Seats of } 35,4" + 2 \text{ Arms of } 7,9" = 86,6"}$ 2 Cushions of 19,7"x17,7" + 1 Large Decorative Cushion of 23,6"x17,7"

2 Seats of 39.4'' + 2 Arms of 7.9'' = 94.5''2 Cushions of 19,7"x17,7" + 1 Large Decorative Cushion of 23,6"x17,7"

2 Seats of 43.3'' + 2 Arms of 7.9'' = 102.4''2 Cushions of 19,7"x17,7" + 1 Large Decorative Cushion of 23,6"x17,7"



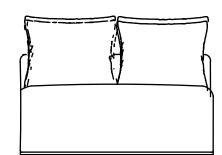
Module - 1 Arm - 1 Seat - 1 Seat

1 Seat of 47.2'' + 1 Arm of 7.9'' = 55.1''2 Cushions of 19,7"x17,7" + 1 Large Decorative Cushion of 23,6"x17,7" 2 Cushions of 19,7"x17,7" + 1 Large Decorative Cushion of 23,6"x17,7"

1 Seat of 55,1" + 1 Arm of 7,9" = 62,9"2 Cushions of 19,7"x17,7" + 1 Large Decorative Cushion of 23,6"x17,7"

> 1 Seat of 62.9'' + 1 Arm of 7.9'' = 70.9''5 Cushions of 19,7" x 17,7"

1 Seat of 70.9'' + 1 Arm of 7.9'' = 78.7''2 Cushions of 19,7"x17,7" + 2 Large Decorative Cushions of 23,6"x17,7"



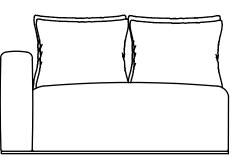
Module - No Arm - 1 Seat - 1 Backrest

1 Seat of 47,2"

1 Seat of 55,1" 2 Cushions of 19,7"x17,7" + 1 Large Decorative Cushion of 23,6"x17,7"

> 1 Seat of 62,9" 5 Cushions of 19,7" x 17,7"

1 Seat of 70,9" 1 Large Cushion + 2 Decorative Cushions of 23,6" x 23,6"



Module - 1 Arm - 1 Seat - No Backrest

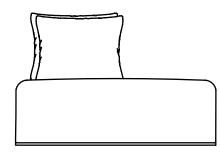
1 Seat of 47.2'' + 1 Arm of 7.9'' = 55.1''2 Cushions of 19,7"x17,7" + 1 Large Decorative Cushion of 23,6"x17,7"

1 Seat of 55,1" + 1 Arm of 7,9" = 62,9"2 Cushions of 19,7"x17,7" + 1 Large Decorative Cushion of 23,6"x17,7"

> 1 Seat of 62.9'' + 1 Arm of 7.9'' = 70.9''5 Cushions of 19,7" x 17,7"

1 Seat of 70.9'' + 1 Arm of 7.9'' = 78.7''2 Cushions of 19,7"x17,7" + 2 Large Decorative Cushions of 23,6"x17,7"

Module depth - 31,5" or 39,4"

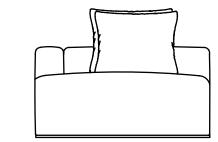


Module - No Arm - 1 Seat + Puff - No Backrest (With cut)

1 Seat of 35.4'' + Puff of 19.7'' = 55.1''1 Cushion of 19,7"x17,7" + 1 Large Decorative Cushion of 23,6"x17,7"

> 1 Seat of 43.3'' + Puff of 19.7'' = 62.9''3 Decorative Cushions of 19,7" x 17,7"

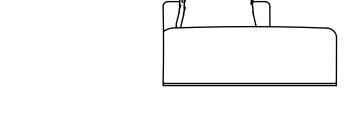
1 Seat of 51,2" + Puff of 19,7" = 70,9"1 Cushion of 19,7"x17,7" + 2 Large Decorative Cushions of 23,6"x17,7"



Module - Chaise

1 Seat of 39.4'' + 1 Arm of 7.9'' = 47.2''2 Cushions of 19,7"x17,7" + 1 Large Decorative Cushion of 23,6"x17,7"

1 Seat of 47,2" + 1 Arm of 7,9" = 55,1"2 Cushions of 19,7"x17,7" + 2 Large Decorative Cushions of 23,6"x17,7"

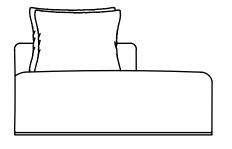


Module - No Arm - 1 Seat + Puff - 1 Backrest

1 Seat of 35.4'' + Puff of 19.7'' = 55.1''1 Cushion of 19,7"x17,7" + 1 Large Decorative Cushion of 23,6"x17,7"

> 1 Seat of 43,3" + Puff of 19,7" = 62,9"3 Decorative Cushions of 19,7" x 17,7"

1 Seat of 51,2" + Puff of 19,7" = 70,9"1 Cushion of 19,7"x17,7" + 2 Large Decorative Cushions of 23,6"x17,7"



Module - No Arm - 1 Seat + Puff - 1 Backrest


1 Seat of 35.4'' + Puff of 19.7'' = 55.1''1 Cushion of 19,7 x17,7" + 1 Large Decorative Cushion of 23,6"x17,7"

> 1 Seat of 43.3" + Puff of 19.7" = 62.9"3 Decorative Cushions of 19,7" x 17,7"

1 Seat of 51,2" + Puff of 19,7" = 70,9"1 Cushion of 19,7"x17,7" + 2 Large Decorative Cushions of 23,6"x17,7"

AVAILABLE MODULATIONS

As it is a handcrafted product, variations in the provided measurements may occur. Bell'Arte reserves the right to make modifications to the product without prior notice.

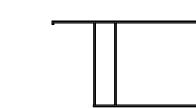


Module - 1 Arm - 1 Seat + Puff - 1 Backrest

1 Seat of 35,4" + Puff of 19,7" + 1 Arm of 7,9" = 62,9" 1 Cushion of 19,7"x17,7" + 1 Large Decorative Cushion of 23,6"x17,7"

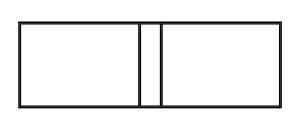
1 Seat of 43,3" + Puff of 19,7" + 1 Arm of 7,9" = 70,9" 3 Cushions of 19,7" x 17,7"

1 Seat of 51,2" + Puff of 19,7" + 1 Arm of 7,9" = 78,7" 2 Cushions of 19,7"x17,7" + 1 Large Decorative Cushion of 23,6"x17,7"



Overlaid Table

Width 39,4" x Depth 15,7" x Height 21,7"




Large Table

Width 66,9" x Depth 15,7" x Height 21,7"

Width 74,8" x Depth 15,7" x Height 21,7"

Width 82,7" x Depth 15,7" x Height 21,7"



Side Table

Width 39,4" x Depth 29,5" x Height 21,7"

TECHNICAL INFORMATION

Structure

Certified reforested wood (Eucalyptus Grandis and OSB boards), dried in a kiln and with controlled humidity.

Structure Assembly
Galvanized staples and special glue are used at the wood joints to keep the structure firm and resistant.

Foam

Foams certified according to ISO 9001 standards, produced without CFC.

Comfort System Elastic straps.

Seats

Fixed - foam [D-35 Soft] covered with polyester fiber.

Backrests

Fixed - foam [D-28] covered with polyester fiber.

Loose - siliconized fiber.

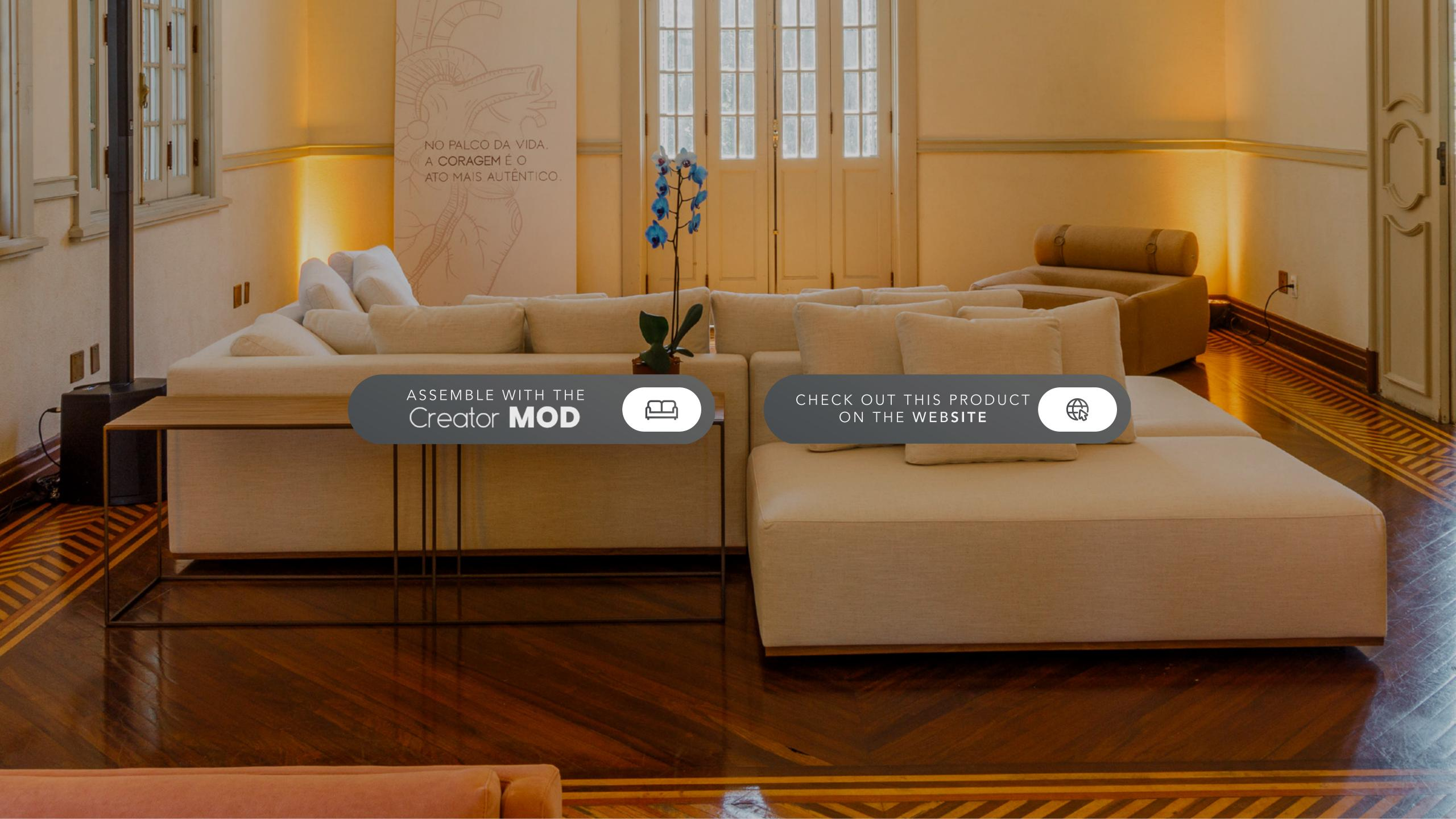
Fixed - foam [D-28] covered with polyester fiber.

Legs Wood - [1,6"] in height.

Removable Parts

Seats, backrests, arms, and legs







ESIA SOFA



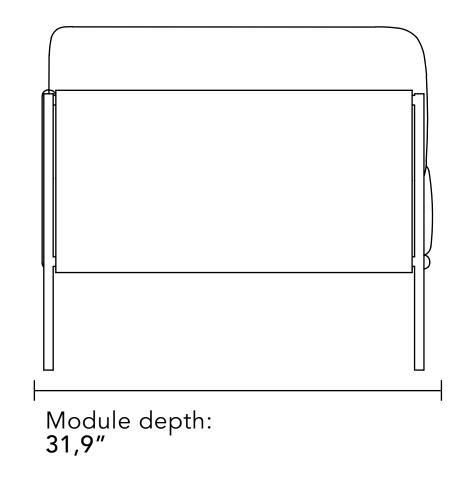
With light and sleek lines, the Esia sofa surprises with great comfort and perfect ergonomics, thanks to the careful combination of high-quality foam and elastic straps. A light and discreet metal structure, wrapped in leather details, gives the sofa a special charm - yet without unnecessary excesses. A sofa designed to complement residential and corporate spaces that combine laid-back elegance with sophistication.

SIGNED BY RICARDO BARDDAL

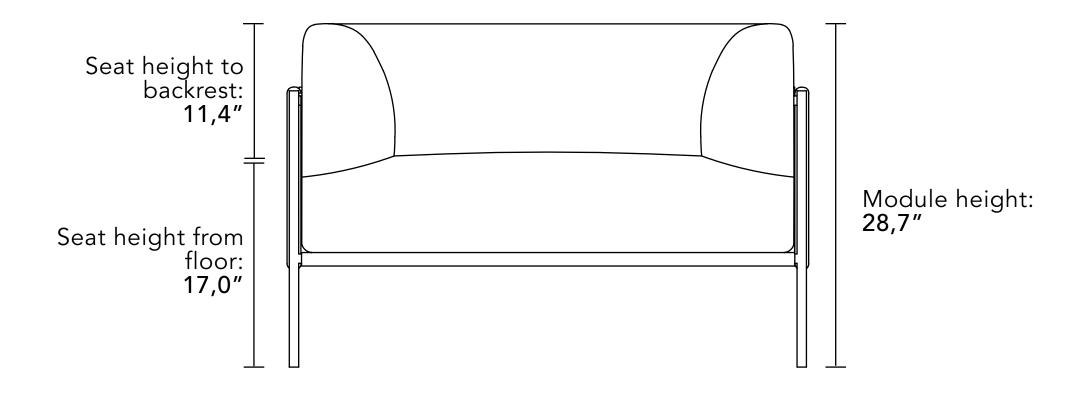
ESIA SOFA

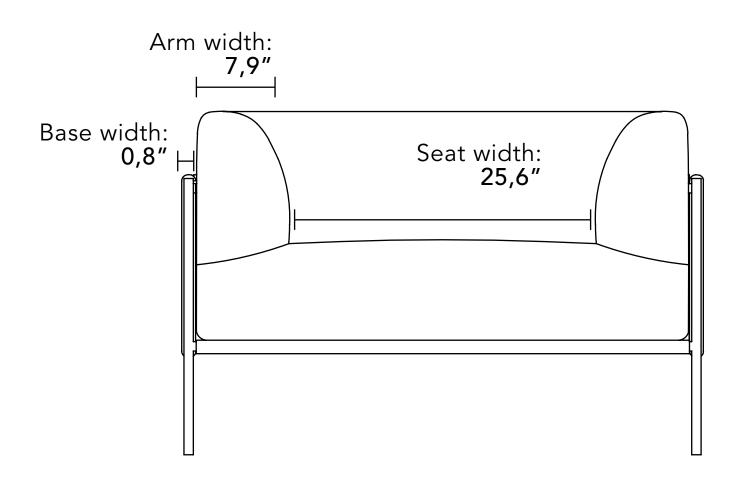
GENERAL MEASUREMENTS

As it is a handcrafted product, variations in the provided measurements may occur. Bell'Arte reserves the right to make modifications to the product without prior notice.



Seat depth	22,4"
Arm height from floor	28,7"
Leg height	9,1"
Arm width	7,9"

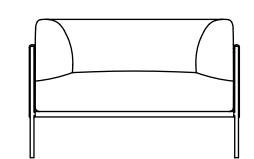




ESIA SOFA

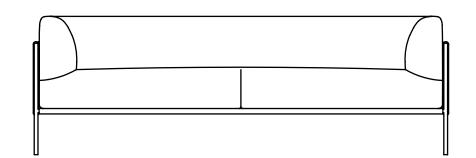
AVAILABLE MODULATIONS

As it is a handcrafted product, variations in the provided measurements may occur. Bell'Arte reserves the right to make modifications to the product without prior notice.



Module - 2 Arms - 1 Seat

1 Seat of 41,7" + 2 Bases of 0,8" = 43,3"



Module - 2 Arms - 1 Seat

2 Spats of 38 6"	+ 2 Bases of 0.8" = 78.7"
2 Seats 01 30,0	T Z Dases OI 0,0 - /0,/

2 Seats of
$$42.5'' + 2$$
 Bases of $0.8'' = 86.6''$

2 Seats of
$$46.5'' + 2$$
 Bases of $0.8'' = 94.5''$

2 Seats of
$$50,4" + 2$$
 Bases of $0,8" = 102,4"$

ESIA SOFA

TECHNICAL INFORMATION

Structure Certified reforestation wood (Eucalyptus Grandis and OSB boards) dried in a kiln with controlled humidity.

Structure Assembly
In the joints of the wood, galvanized staples and special glue are used to keep the structure firm and resistant.

Foam

Foams certified according to ISO 9001, produced without CFC.

Comfort System
Pocket springs on elastic belts.

Seats
Fixed - foam [D-35 Soft] covered with polyester fiber.

Backrests

Fixed - foam [Hiper Flex D-26 / D-20 Soft] covered with polyester fiber.

Arms

Fixed - foam [Hiper Flex D-26 / D-20 Soft] covered with polyester fiber.

Base Base Galvanized steel - [9,1"] high.

Removable Parts
Seats, backrests, and base.







coleção

METAMORFOSE



ATLAS SOFA



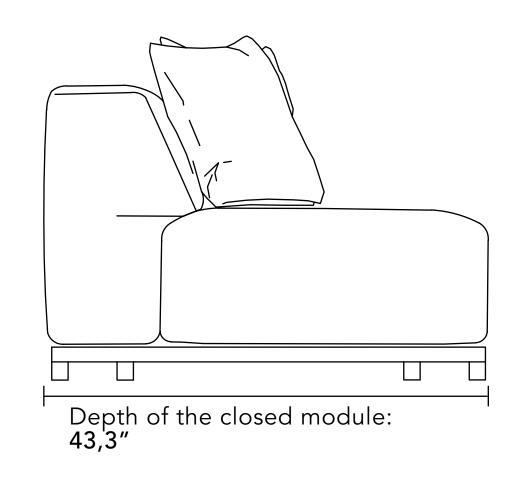
Inspired by the Atlas butterfly species, known for its impressive size and exuberant beauty, the Atlas sofa features low backrests and retractable seats that expand abundantly to offer ample comfort without moderation. The comfort aspect is visually reflected in the casual appearance of the upholstery.


SIGNED BY EVERTON SOUZA

ATLAS SOFA

GENERAL MEASUREMENTS

As it is a handcrafted product, variations in the provided measurements may occur. Bell'Arte reserves the right to make modifications to the product without prior notice.





Depth of the open module	58,3"
Height of the feet	3,1"
Arm width	9,8"

USB

Motor Kit

Options:

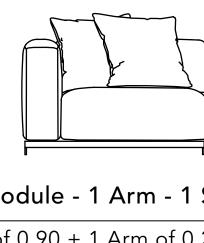


Voice Command

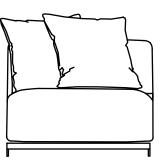
ATLAS SOFA

AVAILABLE MODULATIONS

As it is a handcrafted product, variations in the provided measurements may occur. Bell'Arte reserves the right to make modifications to the product without prior notice.



Module - 1 Arm - 1 Seat
1 Seat of 0,90 + 1 Arm of 0,25 = 45,3" 2 Decorative Pillow 19,7" x 19,7"
1 Seat of 1,00 + 1 Arm of 0,25 = 49,2" 2 Decorative Pillow 19,7" x 19,7"
1 Seat of 1,10 + 1 Arm of 0,25 = 53,1" 2 Decorative Pillow 19,7" x 19,7"
1 Seat of 1,20 + 1 Arm of 0,25 = 57,1" 2 Decorative Pillow 19,7" x 19,7"
1 Seat of 1,30 + 1 Arm of 0,25 = 61,0" 2 Decorative Pillow 19,7" x 19,7"
1 Seat of 1,40 + 1 Arm of 0,25 = 64,9" 2 Decorative Pillow 19,7" x 19,7"



Module - No Arms - 1 Seat		
1 Seat of 3 2 Decorative Pillow	•	
1 Seat of 3 2 Decorative Pillow	•	
1 Seat of 4 2 Decorative Pillow	•	
1 Seat of 4 2 Decorative Pillow	•	
1 Seat of 5 2 Decorative Pillow	•	
1 Seat of 2 2 Decorative Pillow	•	

ATLAS SOFA

TECHNICAL INFORMATION

Structural Composition
Certified reforestation wood (Eucalyptus Grandis and laminated boards) dried in a kiln with controlled humidity.

Structure Assembly
Galvanized staples and special glue are used in the wood joints to keep the structure firm and resistant.

Foam

Foams certified according to ISO 9001, produced without CFC.

Comfort System
Woven elastic webbing with high-carbon steel springs.

Seats

Fixed - Hiper Flex foam [density 30 kg/m³] and Soft foam [density 35 kg/m³] covered with polyester fiber.

Backrests

Fixed - Hiper Flex foam [density 30 kg/m³] and Soft foam [density 35 kg/m³] covered with polyester fiber.

Base

Carbon steel - [0,08m] in height.

Removable Parts Base.







COCOON CHAISE



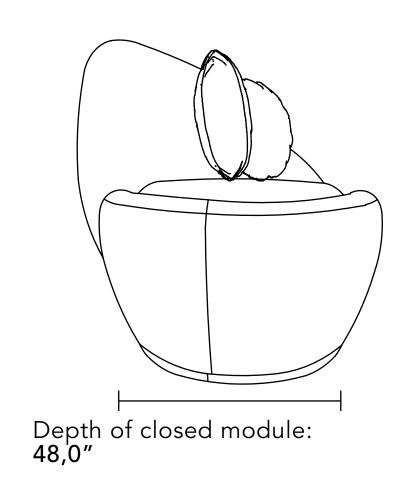
The Cocoon chaise offers a fully modern and updated approach to relaxation and entertaining. With an oval shape and a spiral curved backrest, the piece has movement despite its bulky and futuristic design. Its comfort system includes elastic webbing and layers of high-quality foam, while its feet are made of waterproof MDF wood, enhancing its durability. It comfortably accommodates up to 3 people.

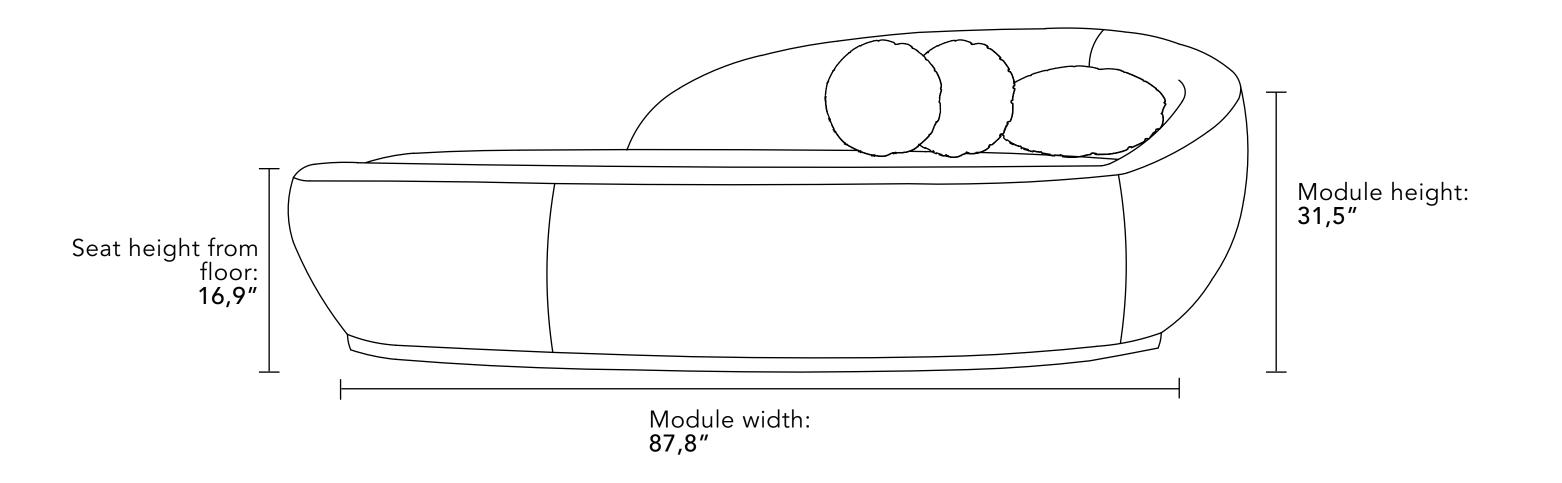
SIGNED BY EVERTON SOUZA

COCOON CHAISE

GENERAL MEASUREMENTS

As it is a handcrafted product, variations in the provided measurements may occur. Bell'Arte reserves the right to make modifications to the product without prior notice.





Base height:

0,1"

COCOON CHAISE

TECHNICAL INFORMATION

Structure

Certified reforestation wood (Eucalyptus Grandis and multilayered plates) dried in a kiln and with controlled humidity.

Structure Assembly
In the joints of the woods, galvanized staples and special glue are used to maintain the structure firm and resistant.

Foam

Foams certified according to ISO 9001, produced without CFC.

Comfort System
Elastic belts woven with coil springs with high carbon content.

Seats

Fixed – Hiper Flex foam [density 30 kg/m³] and Soft foam [density 35 kg/m³] covered with polyester fiber.

Backrests

Fixed – Hiper Flex foam [density 30 kg/m³] and Soft foam [density 35 kg/m³] covered with polyester fiber.

Base MDF Hydro base.

Removable Parts

Not removable.







IMAGO SOFA



An icon of the Metamorphosis Collection, the Imago sofa represents the brand's maturity as it begins a new cycle in the design of increasingly timeless pieces, made with noble raw materials of high durability, and crafted using sustainable processes and handmade by our skilled artisans.

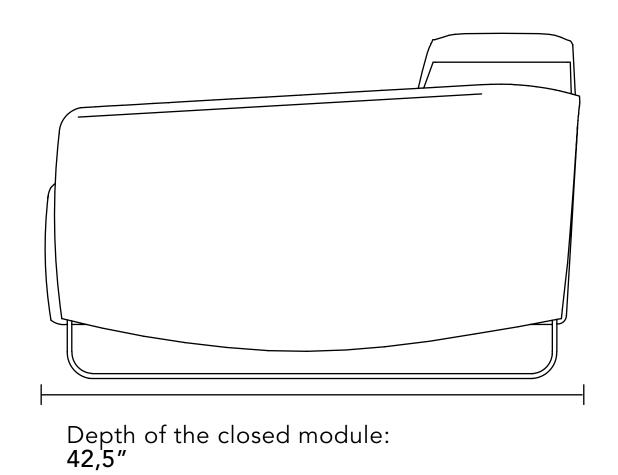
Fully articulated, the upholstery features an ultra-modern and original retractable device, hidden within the structure until activated to provide support for the body and head. The organic and curved arms are another highlight of the model, also available in a two-module version.

SIGNED BY **STUDIO INTERACTIVE DESIGN**

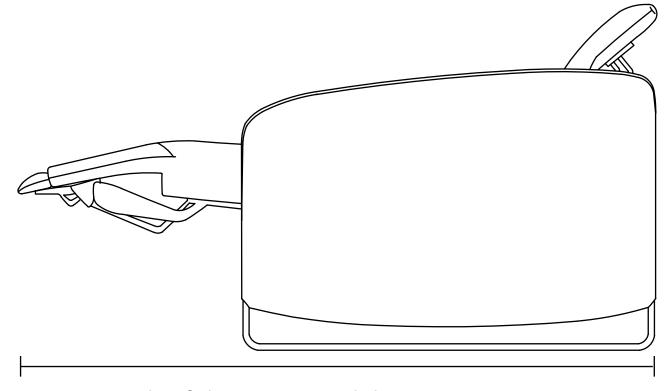
IMAGO SOFA

GENERAL MEASUREMENTS

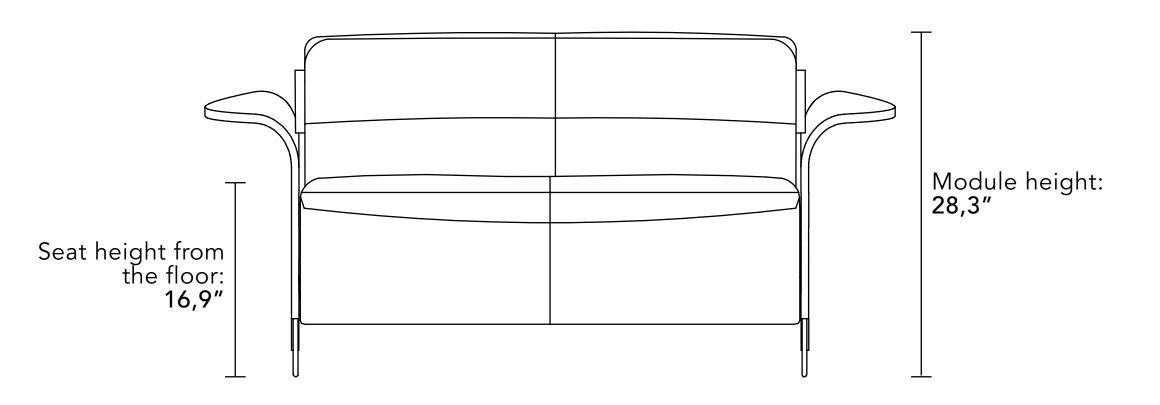
As it is a handcrafted product, variations in the provided measurements may occur. Bell'Arte reserves the right to make modifications to the product without prior notice.



Height of the open module	36,6"
Height of the arm	22,4"
Width of the arm	7,9"
Height of the foot	3,9"



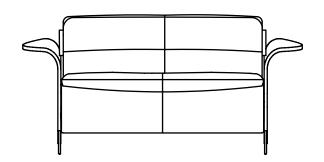
Depth of the open module: 65,4"



IMAGO SOFA

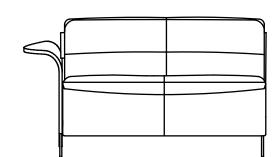
AVAILABLE MODULATIONS

As it is a handcrafted product, variations in the provided measurements may occur. Bell'Arte reserves the right to make modifications to the product without prior notice.



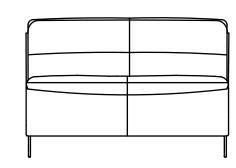
Module - 2 Arms

1 Seat of 37,4" + 2 Arms of 7,9" = 53,1"
1 Seat of 41,3" + 2 Arms of 7,9" = 57,1"
1 Seat of 45,3" + 2 Arms of 7,9" = 61,0"



Module - 1 Arm

1 Seat of 37,4" + 1 Arm of 0,20 = 45,3"	
1 Seat of 41,3" + 1 Arm of 0,20 = 49,2"	
1 Seat of 45.3" + 1 Arm of 0.20 = 53.1"	



Module - Without Arm

1 Seat of 37,4"
1 Seat of 41,3"
1 Seat of 45,3"

Options:





IMAGO SOFA

TECHNICAL INFORMATION

Structure

Timbers from certified reforestation (Eucalyptus and Laminated Boards), eco-friendly procedures, and controlled humidity. Automated mechanism with adjustable positioning for the seat, backrest, and foot support.

Structure Assembly
The wood joints are held by non-oxidizing staples, and special glue is used to ensure a sturdy and resistant structure, with metal components.

Foam

Foams certified according to ISO 9001 standards, produced without CFC.

Comfort System
Elastic webbing with springs.

Seats

Fixed – foam [density 35 kg/m³] covered with polyester fiber.

Backrests

Fixed – foam [density 20 kg/m³] covered with polyester fiber.

Feet

Steel.

Removable Parts

Non-removable.







SOFA LENÇÓIS MARANHENSES OUTDOOR

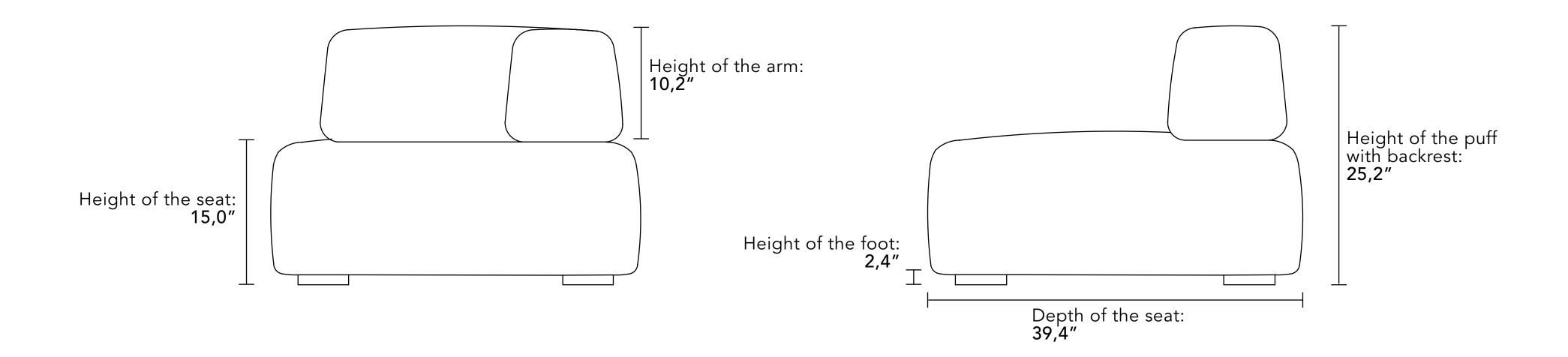
Lençóis Maranhenses Outdoor – The outdoor version of the Lençóis Maranhenses was specially designed to meet the needs of exterior décor projects. Ideal for outdoor leisure spaces such as balconies, pool decks, and party areas, this piece features optional covers and 100% waterproof upholstery.



SIGNED BY LÉO APTER

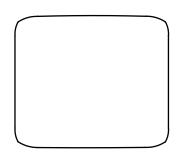
GENERAL MEASUREMENTS

As it is a handcrafted product, variations in the provided measurements may occur. Bell'Arte reserves the right to make modifications to the product without prior notice.



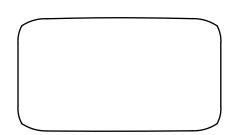
AVAILABLE MODULATIONS

As it is a handcrafted product, variations in the provided measurements may occur. Bell'Arte reserves the right to make modifications to the product without prior notice.



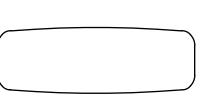
Module - Puff chaise

Width 63,0" × Depth 61,0" × Height 15,0"
Width 66,9" × Depth 61,0" × Height 15,0"
Width 70,9" × Depth 61,0" × Height 15,0"
Width 74,8" × Depth 61,0" × Height 15,0"
Width 78,7" × Depth 61,0" × Height 15,0"
Width 82,7" × Depth 61,0" × Height 15,0"
Width 86,6" × Depth 61,0" × Height 15,0"
Width 90,6" × Depth 61,0" × Height 15,0"
Width 94.5" × Depth 61.0" × Height 15.0"




Module - Puff

Width 63,0" x Depth 39,4" x Height 15,0"	
Width 66,9" x Depth 39,4" x Height 15,0"	
Width 70,9" x Depth 39,4" x Height 15,0"	
Width 74,8" x Depth 39,4" x Height 15,0"	
Width 78,7" x Depth 39,4" x Height 15,0"	
Width 82,7" x Depth 39,4" x Height 15,0"	
Width 86,6" x Depth 39,4" x Height 15,0"	
Width 90,6" x Depth 39,4" x Height 15,0"	
Width 94,5" x Depth 39,4" x Height 15,0"	



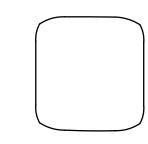
Module - Straight Backrest

Width 27,6" x Depth 10,2" x Height 10,2"
Width 31,5" x Depth 10,2" x Height 10,2"
Width 35,4" x Depth 10,2" x Height 10,2"
Width 39,4" x Depth 10,2" x Height 10,2"
Width 43,3" x Depth 10,2" x Height 10,2"
Width 47,2" x Depth 10,2" x Height 10,2"



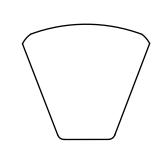
Module - L-shaped Backrest

·	
Width 27,6" x Depth 31,5" x Height 10,2"	
Width 31,5" x Depth 31,5" x Height 10,2"	
Width 35,4" x Depth 31,5" x Height 10,2"	
Width 39,4" x Depth 31,5" x Height 10,2"	
Width 43,3" x Depth 31,5" x Height 10,2"	
Width 47,2" x Depth 31,5" x Height 10,2"	



Module - 90° Corner Puff

Width 39,4" x Depth 39,4" x Height 15,0"



Module - 45° Corner Puff

Width 40,9" x Depth 37,0" x Height 15,0"

AVAILABLE MODULATIONS

As it is a handcrafted product, variations in the provided measurements may occur. Bell'Arte reserves the right to make modifications to the product without prior notice.

Module - Pillow

19,7" x 19,7"

23,6" x 23,6"

Modules with front view

TECHNICAL INFORMATION

Structure

Structure in aluminum and naval wood.

Structure Assembly Welded aluminum structure, reinforced throughout its length, providing sturdiness and lightness.

Foams certified according to ISO 9001 standards, produced without CFC.

Comfort System
Foam, elastic webbing with steel springs with high carbon content.

Seats
Fixed - foam [density 28 kg/m³] and Soft foam [density 35 kg/m³] covered with polyester fiber.

Backrests Removable - Soft foam [density 20 kg/m³] and Soft foam [density 28 kg/m³] covered with polyester fiber.

Feet Cured polymer

Removable Parts
Backrest and cover.







LUME SOFA



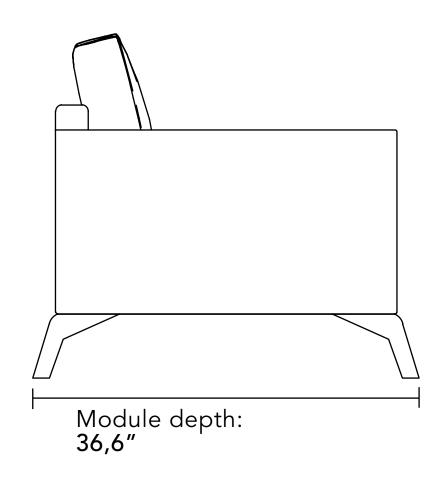
The Lume sofa is one of those rare pieces that are born classic. Its differentials start with the 45° angled chaise, which allows for a bolder layout in the living room, stepping away from the traditional rectangular chaise. Its backrests are loose, and the fixed seats have a greater sense of firmness and are slightly higher than other sofa models, making it easier to sit and stand up.

SIGNED BY EVERTON SOUZA


LUME SOFA

GENERAL MEASUREMENTS

As it is a handcrafted product, variations in the provided measurements may occur. Bell'Arte reserves the right to make modifications to the product without prior notice.



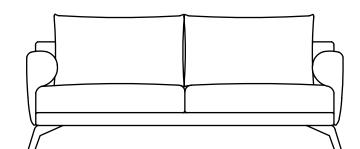
Chaise module depth	62,9"
Puff module depth	23,6"
Arm height from the floor	24,4"
Foot height	5,9"
Arm width	7,9"



LUME SOFA

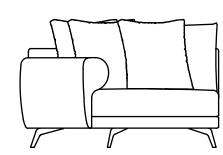
AVAILABLE MODULATIONS

As it is a handcrafted product, variations in the provided measurements may occur. Bell'Arte reserves the right to make modifications to the product without prior notice.




Module - 2 Arms - 2 Seats

2 Seats of $35,4" + 2$ Arms of $2,4" = 75,6"$
2 Seats of 39,4" + 2 Arms of 2,4" = 83,5"
2 Seats of 43,3" + 2 Arms of 2,4" = 91,3"
2 Seats of $47,2" + 2$ Arms of $2,4" = 99,2"$



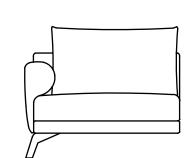
Module - Angled Chaise

Width 59,1" x Depth 55,9" x Height 26,4



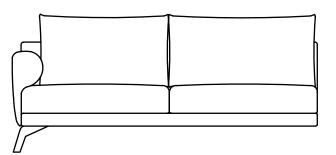
Module - 1 Arm - 1 Seat

1 Seat of 35,4" + 1 Arm of 2,4" = 37,8"
1 Seat of 39,4" + 1 Arm of 2,4" = 41,7"
1 Seat of 43,3" + 1 Arm of 2,4" = 45,7"
1 Seat of 47,2" + 1 Arm of 2,4" = 49,6"
1 Seat of 51,2" + 1 Arm of 2,4" = 53,5"
1 Seat of 55,1" + 1 Arm of 2,4" = 57,5"



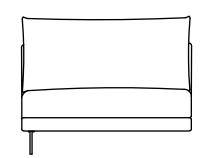
Module - Chaise

1 Seat of 39,4" + 1 Arm of 2,4" = 41,7"
1 Seat of 47,2" + 1 Arm of 2,4" = 49,6"
1 Seat of 55 1" + 1 Arm of 2 4" = 57.5"



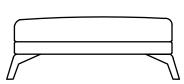
Module - 1 Arm - 2 Seats

2 Seats of $35,4" + 1$ Arm of $2,4" = 74,0"$
2 Seats of $39,4" + 1$ Arm of $2,4" = 81,9"$
2 Seats of 43,3" + 1 Arm of 2,4" = 89,8"
2 Seats of 47 2" + 1 Arm of 2 4" = 97 2"



Module - No Arm - 1 Seat

1 Seat of 35,4"	
1 Seat of 39,4"	
1 Seat of 43,3"	
1 Seat of 47,2"	
1 Seat of 51,2"	
1 Seat of 55,1"	



Module - Puff

THOUGHT THE
Width 35,4" x Depth 23,6" x Height 16,9"
Width 39,4" x Depth 23,6" x Height 16,9"
Width 43,3" x Depth 23,6" x Height 16,9"
Width 47,2" x Depth 23,6" x Height 16,9"
Width 51,2" x Depth 23,6" x Height 16,9"
Width 55,1" x Depth 23,6" x Height 16,9"

Attention: The wide armrest extends over the seat and may affect the final measurements. If you have any questions, please contact your representative or consultant.

LUME SOFA

TECHNICAL INFORMATION

Structure Certified reforestation wood (Eucalyptus Grandis and OSB boards) dried in a kiln with controlled humidity.

Structure Assembly
Galvanized clamps and special glue are used at the wood joints to maintain the structure firm and resistant.

Foam

Foams certified according to ISO 9001, produced without CFC.

Comfort System
Braided elastic webbing.

Seats

Fixed - Soft foam [density 35 kg/m³] and Hiper Flex foam [density 30 kg/m³] covered with polyester fiber batting.

Backrests

Fixed - foam [density 28 kg/m³] covered with polyester fiber batting.

Loose - decorative cushion with siliconized fiber.

Feet

Carbon steel - [0,15 m] in height.

Removable Parts

Feet.










For the bold, the organic and undefined shape of the Morphos sofa is undeniably attractive and allows for the creation of unique and sophisticated spaces. With a curved design, the piece features seats with varying depths throughout its entire length. Composed of an extremely soft and cozy comfort system, the sofa also has feet made from waterproof MDF wood, enhancing its durability. Available in both full and split versions.

SIGNED BY EVERTON SOUZA

GENERAL MEASUREMENTS

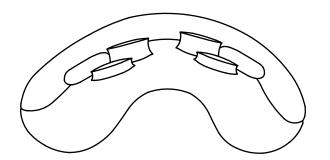
As it is a handcrafted product, variations in the provided measurements may occur. Bell'Arte reserves the right to make modifications to the product without prior notice.



Leg height 2,0"

AVAILABLE MODULATIONS

As it is a handcrafted product, variations in the provided measurements may occur. Bell'Arte reserves the right to make modifications to the product without prior notice.

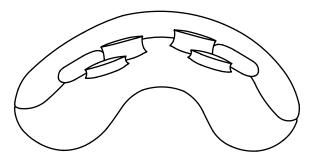


Sofa Module (Full or Split)

Width 104,3" x Depth 59,1" x Height 30,7"
1 Oval cushion + 1 Square cushion 21,7" x 21,7"
+ 1 Rectangular cushion 9,8" x 19,7"

Width 120,1" x Depth 61,0" x Height 30,7" 1 Oval cushion + 1 Square cushion 21,7" x 21,7" + 1 Rectangular cushion 9,8" x 19,7"


Width 135,8" x Depth 62,9" x Height 30,7" 1 Oval cushion + 1 Square cushion 21,7" x 21,7" + 1 Rectangular cushion 9,8" x 19,7"



Sofa Module (Tripartite)

Width 157,5" x Depth 78,0" x Height 30,7" 2 Oval cushions + 2 Square cushions 21,7" x 21,7" + 1 Rectangular cushion 9,8" x 19,7"

Width 181,1" x Depth 78,0" x Height 30,7" 2 Oval cushions + 2 Square cushions 21,7" x 21,7" + 1 Rectangular cushion 9,8" x 19,7"



Module - Puff

Width 39,8" x Depth 19,3" x Height 18,9"

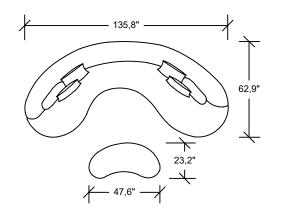
Width 40,2" x Depth 22,0" x Height 18,9"

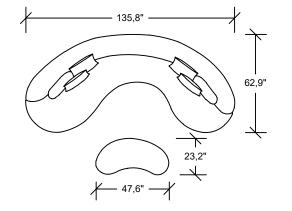
Width 47,6" x Depth 23,2" x Height 18,9"

Modules with top view

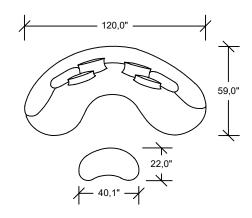
QUOTAS

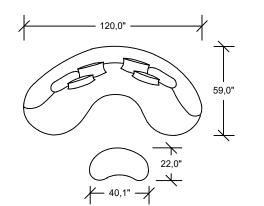
As it is a handcrafted product, variations in the provided measurements may occur. Bell'Arte reserves the right to make modifications to the product without prior notice.



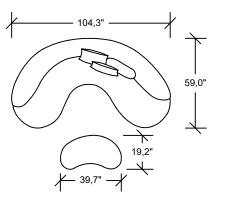


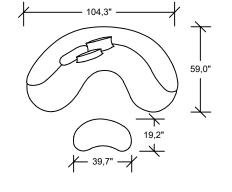
Module - Width 135,8" x Depth 62,9" x Height 32,3"





Module - Width 120,1" x Depth 59,1" x Height 32,3"





Module - Width 104,3" x Depth 59,1" x Height 32,3"

Right Module



TECHNICAL INFORMATION

Structure

Certified reforestation wood (Eucalyptus Grandis laminated boards) dried in a controlled humidity kiln.

Structure Assembly Wood joints are fastened with galvanized nails and special glue to keep the structure firm and durable.

Foam

Foams certified according to ISO 9001 standards, produced without CFCs.

Comfort System
Elastic springs with high carbon content helical coils.

Seats

Fixed – Hiper Flex foam (density 30 kg/m³) and Soft foam (density 35 kg/m³) covered with polyester fiber.

Backrests


Fixed – Hiper Flex foam (density 30 kg/m³) and Soft foam (density 35 kg/m³) covered with polyester fiber.

Base MDF Hydro base.

Removable Parts

Non-removable.







NAUMAI SOFA



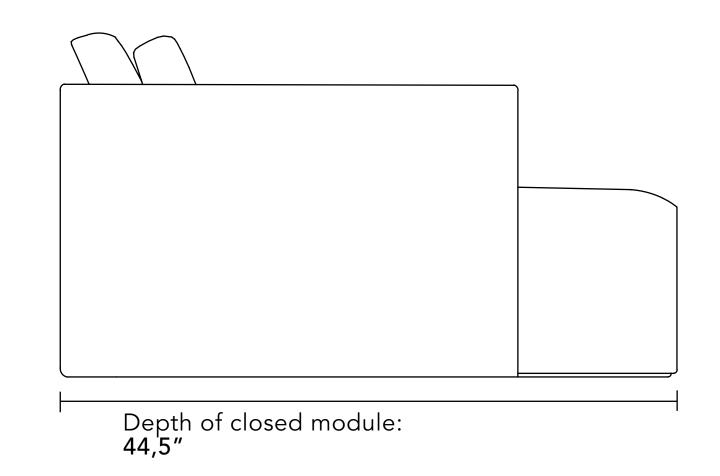
The Naumai sofa was designed following the home living concept, providing in a single piece the elegance of a living room sofa and all the functionality and comfort of a home theater sofa. With a modern and sophisticated design, this sofa will revolutionize your space. Experience the utmost in comfort with the unique combination of lumbar and head support. Retractable seats and Hiper Flex foam back cushions, an exclusive feature of Bell'Arte, guarantee an incredible sense of coziness and relaxation.

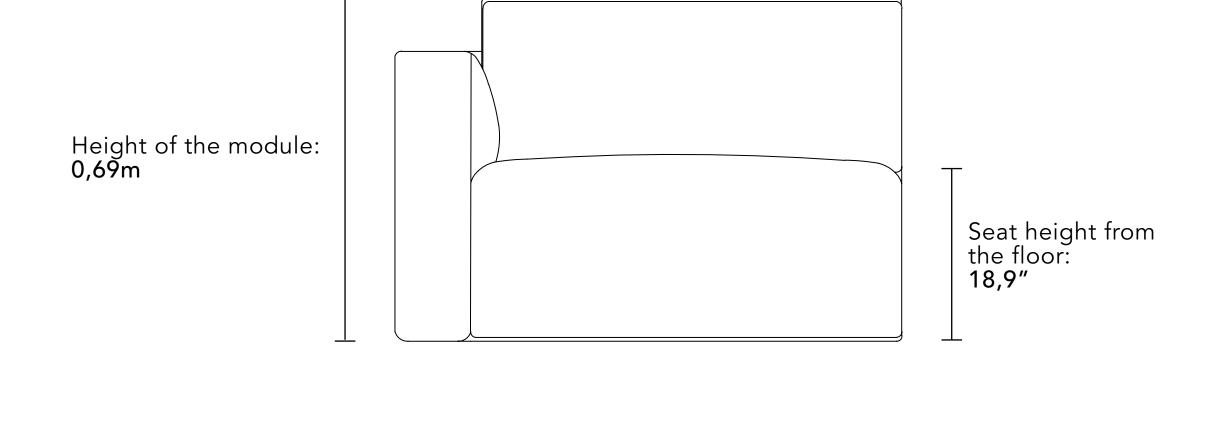
SIGNED BY RICARDO BARDDAL

NAUMAI SOFA

GENERAL MEASUREMENTS

As it is a handcrafted product, variations in the provided measurements may occur. Bell'Arte reserves the right to make modifications to the product without prior notice.





Depth of open module	60,2"
Depth of closed chaise module	60,2"
Depth of open chaise module	75,8"
Arm height from the floor	78,0"
Arm height from the floor	27,2"
Arm width	9,4"
Leg height	1,2"



USB





Options:

Sound System

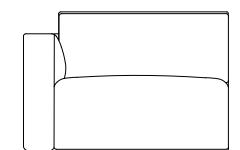


Voice Command

NAUMAI SOFA

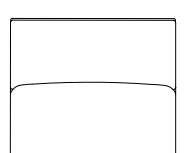
AVAILABLE MODULATIONS

As it is a handcrafted product, variations in the provided measurements may occur. Bell'Arte reserves the right to make modifications to the product without prior notice.



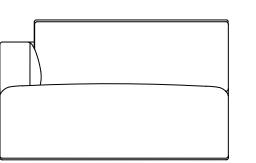
Module - 1 Arm

Widdle 17 Will
1 Seat of 31,5" + 1 Arm of 9,4" = 40,9"
1 Seat of 35,4" + 1 Arm of 9,4" = 44,9"
1 Seat of 39,4" + 1 Arm of 9,4" = 48,8"
1 Seat of 43,3" + 1 Arm of 9,4" = 52,8"
1 Seat of 47,2" + 1 Arm of 9,4" = 56,7"
1 Seat of 51,2" + 1 Arm of 9,4" = 60,6"
1 Seat of 55,1" + 1 Arm of 9,4" = 64,6"



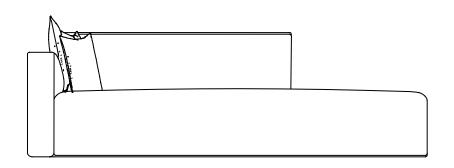
Module - No Arm

Widdle 1407 Will
1 Seat of 31,5"
1 Seat of 35,4"
1 Seat of 39,4"
1 Seat of 43,3"
1 Seat of 47,2"
1 Seat of 51,2"
1 Seat of 51,2"



Module - Chaise

Tribudiano origina
1 Seat of 39,4" + 1 Arm of 9,4" = 48,8"
1 Seat of 43,3" + 1 Arm of 9,4" = 52,8"
1 Seat of 47,2" + 1 Arm of 9,4" = 56,7"
1 Seat of 51,2" + 1 Arm of 9,4" = 60,6"
1 Seat of 55,1" + 1 Arm of 9,4" = 64,6"



Module - Corner - 1 Arm - Puff

- 1 Seat of 68,9" + 1 Arm of 9,4" + Puff of 23,6" = 104,3" 2 Decorative cushions 21,7" x 21,7" + 1 Cushion of 27,6" + 27,6"
- 1 Seat of 80,7" + 1 Arm of 9,4" + Puff of 23,6" = 116,1" 2 Decorative cushions 21,7" x 21,7" + 1 Cushion of 27,6" + 27,6"

NAUMAI

SOFA

TECHNICAL INFORMATION

Structure

Certified reforestation wood (Eucalyptus Grandis and laminated boards) dried in a controlled humidity kiln.

Structure Assembly Wood joints are fastened with galvanized nails and special glue to keep the structure firm and durable.

Foam

Foams certified according to ISO 9001 standards, produced without CFCs.

Comfort System
Encapsulated springs on elastic belts, twisted with high-carbon steel helical springs.

Seats

Fixed – foam (density 28 kg/m³) covered with polyester fiber.

Backrests

Loose – Hiper Flex foam (density 30 kg/m³) and Soft foam (density 20 kg/m³) covered with polyester fiber.

Fixed – foam (density 28 kg/m³) and Soft foam (density 35 kg/m³) covered with polyester fiber.

Legs Wooden legs with a height of 1,2" (0,03m).

Removable Parts

Legs.







PALOS SOFA



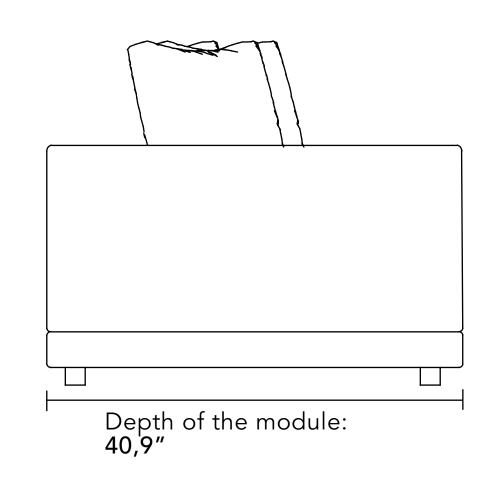
The design that surprises with its versatility is the central element of the Palos upholstered piece, a model inspired by the homonymous butterfly of unique beauty and considered the rarest in the world. Available with an island module, the sofa features the exclusive "one side" backrest movement system, which moves from the center to the edge of the seat and can be activated via touch or voice command. Other modules with fixed backrests can be combined to create an original decoration that adapts to what the moment requires.

SIGNED BY EVERTON SOUZA

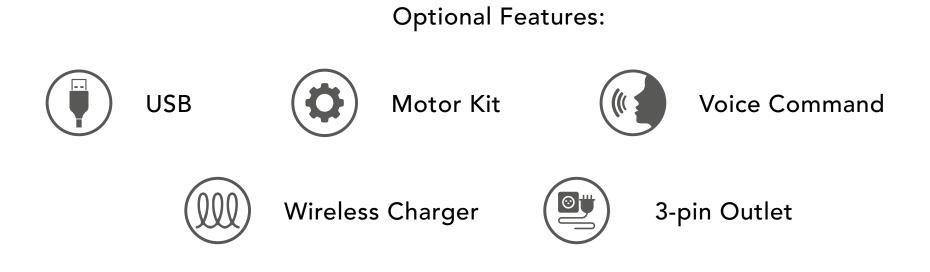
PALOS SOFA

GENERAL MEASUREMENTS

As it is a handcrafted product, variations in the provided measurements may occur. Bell'Arte reserves the right to make modifications to the product without prior notice.



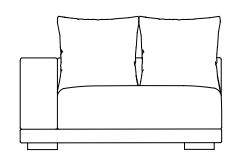
Depth of island module	70,9"
Depth of Chaise module	63,8"
Depth of Chaise Sbr + Furniture module	51,2"
Arm height from the floor	27,6"
Leg height	2,8"
Arm width	9,8"



PALOS SOFA

AVAILABLE MODULATIONS

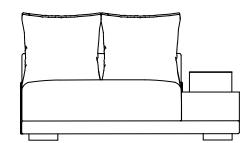
As it is a handcrafted product, variations in the provided measurements may occur. Bell'Arte reserves the right to make modifications to the product without prior notice.



Module - 1 Arm

1 Seat of 39,4"	+ 1 Arm of 9.8" = 49.2"
2 Decorative	cushions 19,7" x 19,7"

1 Seat of 55,1" + 1 Arm of 9,8" = 64,9"3 Decorative cushions $19,7" \times 19,7"$

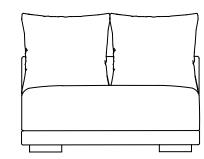


Module - Chaise - Armless + Furniture

1 Seat of 39,4" + 1 Furniture of 15,7" = 55,1" 4 Decorative cushions 19,7" x 19,7"

1 Seat of 47,2" + 1 Furniture of 15,7" = 63,0" 4 Decorative cushions 19,7" x 19,7"

1 Seat of 55,1" + 1 Furniture of 15,7" = 55,1" 4 Decorative cushions 19,7" x 19,7"



Module - Armless

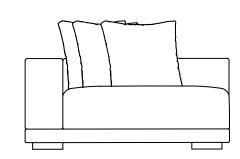
1 Seat of 39,4"
2 Decorative cushions 19,7" x 19,7"

1 Seat of 43,3" 2 Decorative cushions 19,7" x 19,7"

1 Seat of 47,2" 3 Decorative cushions 19,7" x 19,7"

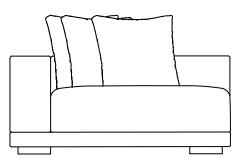
1 Seat of 51,2"
3 Decorative cushions 19,7" x 19,7"

1 Seat of 55,1"
3 Decorative cushions 19,7" x 19,7"



Module - Extended Corner for Chaise - Armless

Width 51,2" x Depth 40,9" x Height 27,6" 3 Decorative cushions 19,7" x 19,7"

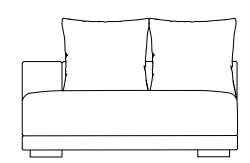


Module - Extended Corner

1 Seat of 39,4" + 1 Arm of 9,8" = 49,2" 3 Decorative cushions 19,7" x 19,7"

1 Seat of 43,3" + 1 Arm of 9,8" = 53,1" 3 Decorative cushions 19,7" x 19,7"

1 Seat of 47,2" + 1 Arm of 9,8" = 57,1" 3 Decorative cushions 19,7" x 19,7"

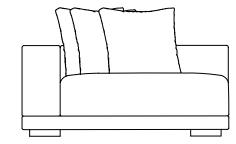


Module - Chaise - 1 Arm

1 Seat of 39,4" + 1 Arm of 9,8" = 49,2" 2 Decorative cushions 19,7" x 19,7"

1 Seat of 43,3" + 1 Arm of 9,8" = 53,1" 2 Decorative cushions 19,7" x 19,7"

1 Seat of 47,2" + 1 Arm of 9,8" = 57,1" 3 Decorative cushions 19,7" x 19,7"

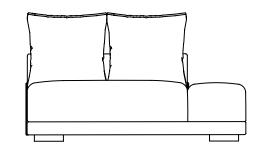


Module - Island - 1 Arm

1 Seat of 39,4" + 1 Arm of 9,8" = 49,2" 4 Decorative cushions 19,7" x 19,7"

1 Seat of 43,3" + 1 Arm of 9,8" = 53,1" 4 Decorative cushions 19,7" x 19,7"

1 Seat of 47,2" + 1 Arm of 9,8" = 57,1" 4 Decorative cushions 19,7" x 19,7"



Module - Island - Armless

1 Seat of 39,4" 4 Decorative cushions 19,7" x 19,7"

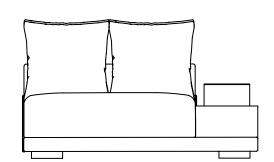
1 Seat of 43,3" 4 Decorative cushions 19,7" x 19,7"

1 Seat of 47,2" 4 Decorative cushions 19,7" x 19,7"

PALOS SOFA

AVAILABLE MODULATIONS

As it is a handcrafted product, variations in the provided measurements may occur. Bell'Arte reserves the right to make modifications to the product without prior notice.



Module - Armless + Furniture

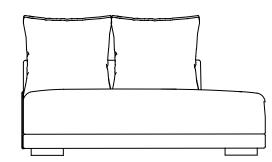
1 Seat of 39,4" + 1 Furniture of 15,7" = 55,1"
2 Decorative cushions 19,7" x 19,7"

1 Seat of 43,3" + 1 Furniture of 15,7" = 59,1" 2 Decorative cushions 19,7" x 19,7"

1 Seat of 47,2" + 1 Furniture of 15,7" = 63,0" 3 Decorative cushions 19,7" x 19,7"

1 Seat of 51,2" + 1 Furniture of 15,7" = 66,9" 3 Decorative cushions 19,7" x 19,7"

1 Seat of 55,1" + 1 Furniture of 15,7" = 70,9" 3 Decorative cushions 19,7" x 19,7"



Module - Armless - Puff

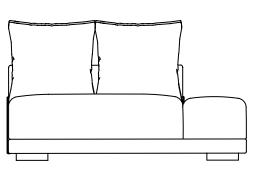


1 Seat of 43,3" + Puff of 15,7" = 59,1" 2 Decorative cushions 19,7" x 19,7"

1 Seat of 47,2" + Puff of 15,7" = 63,0" 3 Decorative cushions 19,7" x 19,7"

1 Seat of 51,2" + Puff of 15,7" = 66,9" 3 Decorative cushions 19,7" x 19,7"

1 Seat of 55,1" + Puff of 15,7" = 70,9" 3 Decorative cushions 19,7" x 19,7"

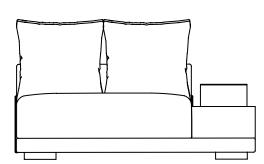


Module - Island - Armless + Puff

1 Seat of 39,4" + 1 Furniture of 15,7" = 55,1" 4 Decorative cushions 19,7" x 19,7"

1 Seat of 43,3" + 1 Furniture of 15,7" = 59,1" 4 Decorative cushions 19,7" x 19,7"

1 Seat of 47,2" + 1 Furniture of 15,7" = 63,0" 4 Decorative cushions 19,7" x 19,7"

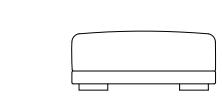


Module - Island - Armless + Furniture

1 Seat of 39,4" + 1 Furniture of 15,7" = 55,1" 4 Decorative cushions 19,7" x 19,7"


1 Seat of 43,3" + 1 Furniture of 15,7" = 59,1" 4 Decorative cushions 19,7" x 19,7"

1 Seat of 47,2" + 1 Furniture of 15,7" = 63,0" 4 Decorative cushions 19,7" x 19,7"




Module - Puff

Width 39,4" x Depth 40,9" x Height 17,3"



Module - Square Corner

Width 40,9" x Depth 40,9" x Height 17,3" 2 Decorative cushions 19,7" x 19,7"



PALOS SOFA

TECHNICAL INFORMATION

Structure

Certified reforestation wood (Eucalyptus Grandis and OSB boards) dried in a kiln with controlled humidity.

Structure Assembly Wood joints are fastened with galvanized nails and special glue to keep the structure firm and durable.

Foam

Foams certified according to ISO 9001 standards, produced without CFCs.

Comfort System
Springs with high-carbon steel helical coils.

Seats

Fixos - espuma [densidade 35 kg/m³] e espuma espuma Hiper Flex [densidade 30 kg/m³] revestida com manta de fibra de poliéster.

Encostos

Fixed – foam (density 35 kg/m³) and Hiper Flex foam (density 30 kg/m³) covered with polyester fiber.

Loose - Silicone fiber decorative cushion.

Legs Wood.

Removable Parts

Feet and backrest cushions.







PUPA ARMCHAIR



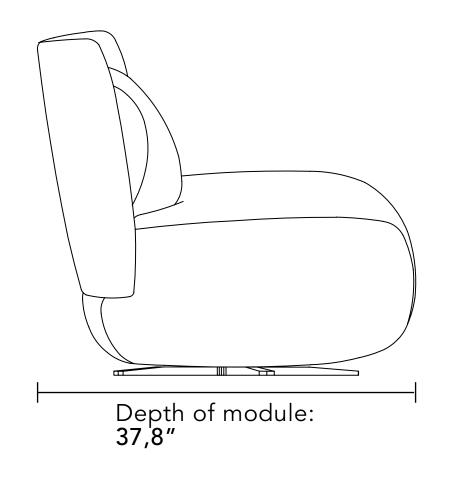
Pupa, by Crystian Freiberger – Like a cocoon that protects and embraces, the Pupa armchair presents an original concept for individual seating. With organic lines, its design aims to serve living and home spaces, including more intimate areas like bedrooms. The fiberglass backrest adds both lightness and durability to the piece, which features another innovation: it is swivel. Reinforcing the comfort look, the armchair is made with foam layers in the seat, while the backrest features a hypersoft foam cushion for a high level of softness.

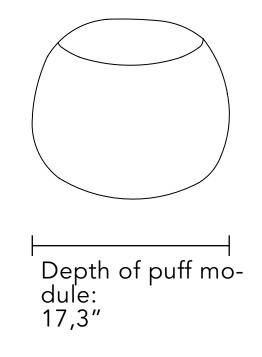
SIGNED BY CRYSTIAN FREIBERGER

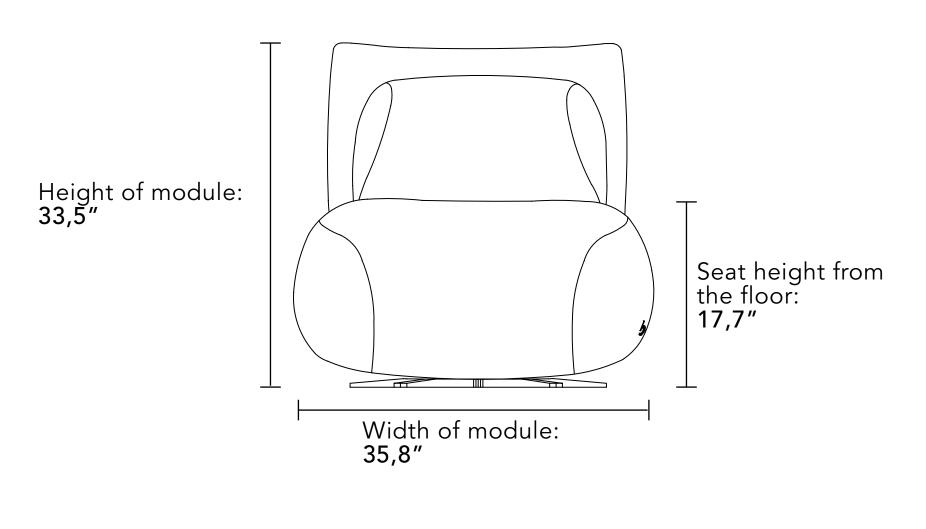
PUPA ARMCHAIR

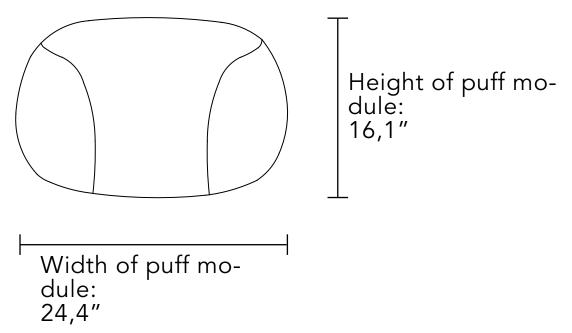
GENERAL MEASUREMENTS

As it is a handcrafted product, variations in the provided measurements may occur. Bell'Arte reserves the right to make modifications to the product without prior notice.









PUPA

ARMCHAIR

TECHNICAL INFORMATION

Structure

Reforestation woods (Eucalyptus and multilayered boards), environmentally correct process with controlled humidity, swivel base in aluminum, and backrest in fiberglass.

Structure Assembly
Galvanized staples and special glue are used in the joints of the woods to keep the structure firm and resistant.

Foam

Foams certified according to ISO 9001 standards, produced without CFC.

Comfort System
Woven elastic straps and foams.

Seats

Fixed – Hiper Flex foam [density 30 kg/m³] and Soft foam [density 35 kg/m³] covered with polyester fiber.

Backrest


Fixed – Hiper Flex foam [density 30 kg/m³] and Soft foam [density 35 kg/m³] covered with polyester fiber.

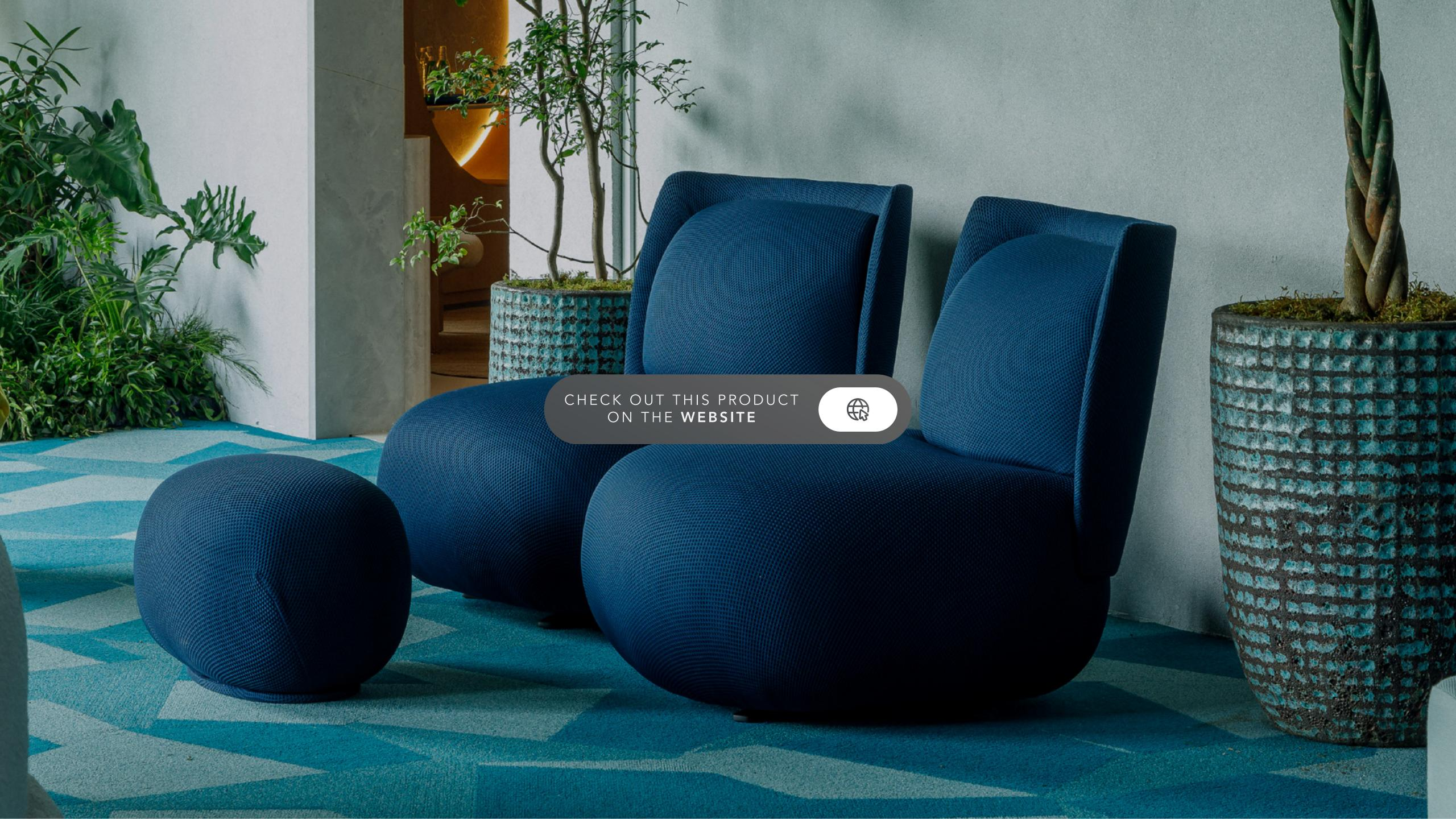
Base

Swivel base in aluminum.

Detachable Parts

Non-detachable.







SHIRE SOFA



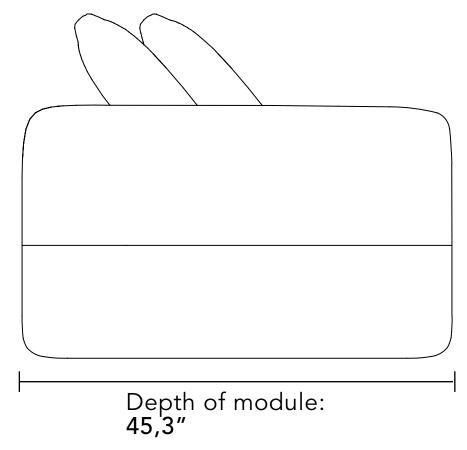
Shire, by Ricardo Barddal – Designed to complement casual, youthful, and relaxed environments, where comfort and relaxation are indispensable. The fabric composition detail in the seats and the square, rectangular, and roll cushions complete the modern look of the Shire sofa. There are several available modular options, allowing for a wide range of different configurations, easily adapting to any project.

SIGNED BY RICARDO BARDDAL

SHIRE SOFA


GENERAL MEASUREMENTS

As it is a handcrafted product, variations in the provided measurements may occur. Bell'Arte reserves the right to make modifications to the product without prior notice.



Danath of mandalan	
Depth of module: 45,3"	

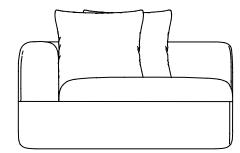
Seat depth	32,3"
Arm height from the seat	9,1"
Arm height from the floor	26,8"
Leg height	0,8"
Arm width	11,8"



SHIRE SOFA

AVAILABLE MODULATIONS

As it is a handcrafted product, variations in the provided measurements may occur. Bell'Arte reserves the right to make modifications to the product without prior notice.



Module - 1 Arm

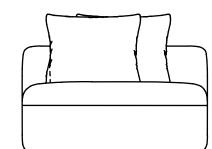
1 Seat of 39,4" + 1 Arm of 11,8" = 51,2" 1 Cushion 23,6"x23,6" with roll

1 Seat of 47,2" + 1 Piece of 15,7" = 59,1" 1 Cushion 23,6"x23,6" with roll + 1 Cushion 23,6"x23,6"

1 Seat of 55,1" + 1 Piece of 15,7" = 66,9" 1 Cushion 23,6"x23,6" with roll + 1 Cushion 27,6"x27,6"

1 Seat of 63,0" + 1 Piece of 15,7" = 74,8" 1 Cushion 23,6"x23,6" with roll + 1 Cushion 27,6"x27,6"

1 Seat of 70,9" + 1 Piece of 15,7" = 82,7" 1 Cushion 23,6"x23,6" with roll + 1 Cushion 27,6"x27,6"



Module - Without Arm

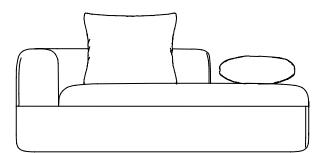
1 Seat of 39,4" 1 Cushion 23,6"x23,6" with roll

1 Seat of 47,2" 1 Cushion 23,6"x23,6" with roll + 1 Cushion 23,6"x23,6"

1 Seat of 55,1" 1 Cushion 23,6"x23,6" with roll + 1 Cushion 27,6"x27,6"

1 Seat of 63,0" 1 Cushion 23,6"x23,6" with roll + 1 Cushion 27,6"x27,6"

1 Seat of 70,9" 1 Cushion 23,6"x23,6" with roll + 1 Cushion 27,6"x27,6"



Corner Module - 1 Arm + Puff

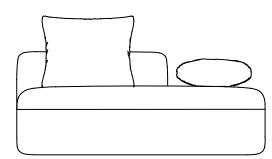
1 Seat of 39,4" + Arm of 11,8" + Puff of 25,6" = 76,8" 1 Cushion 23,6"x23,6" with roll + 1 Arm cushion 31,5"x15,7"

1 Seat of 47,2" + Arm of 11,8" + Puff of 25,6" = 84,6" 1 Cushion 23,6"x23,6" with roll + 1 Cushion 23,6"x23,6" + 1 Arm cushion 31.5"x15.7"

1 Seat of 55,1" + Arm of 11,8" + Puff of 25,6" = 92,5" 1 Cushion 23,6"x23,6" with roll + 1 Cushion 23,6"x23,6" + 1 Arm cushion 31,5"x15,7"

1 Seat of 63,0" + Arm of 11,8" + Puff of 25,6" = 100,4" 1 Cushion 23,6"x23,6" with roll + 1 Cushion 23,6"x23,6" + 1 Arm cushion 31,5"x15,7"

1 Seat of 70,9" + Arm of 11,8" + Puff of 25,6" = 108,3" 1 Cushion 23,6"x23,6" with roll + 1 Cushion 23,6"x23,6" + 1 Arm cushion 31,5"x15,7"



Module - Without Arm + Puff

1 Seat of 39.4" + Puff of 25.6" = 76.8" 1 Cushion 23.6" x23.6" with roll + 1 Arm cushion 31.5" x15.7"

1 Seat of 47,2"+ Puff of 25,6" = 84,6" 1 Cushion 23,6"x23,6" with roll + 1 Cushion 23,6"x23,6" + 1 Arm cushion 31,5"x15,7"

1 Seat of 55,1" + Puff of 25,6" = 92,5" 1 Cushion 23,6"x23,6" with roll + 1 Cushion 23,6"x23,6" + 1 Arm cushion 31,5"x15,7"


1 Seat of 63,0" + Puff of 25,6" = 100,4" 1 Cushion 23,6"x23,6" with roll + 1 Cushion 23,6"x23,6" + 1 Arm cushion 31,5"x15,7"

1 Seat of 70,9" + Puff of 25,6" = 108,3" 1 Cushion 23,6"x23,6" with roll + 1 Cushion 23,6"x23,6" + 1 Arm cushion 31,5"x15,7"

SHIRE SOFA

AVAILABLE MODULATIONS

As it is a handcrafted product, variations in the provided measurements may occur. Bell'Arte reserves the right to make modifications to the product without prior notice.




Chaise Module - 1 Arm

1 Seat of 47.2" + Arm of 11.8" = 59.1" 1 Cushion 23.6" x23.6" with roll + 1 Arm cushion 23.6" x23.6"

1 Seat of 55,1" + Arm of 11,8" = 66,9" 1 Cushion 23,6"x23,6" with roll + 1 Arm cushion 23,6"x23,6"


This chaise module has a seam in the center of the module. Kindly verify with the consultant/representative.



Center Puff Module

Width 43,3" x Depth 43,3" x Height 17,7"

Width 43,3" x Depth 25,6" x Height 17,7"



Side Puff Module

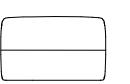
Width 61,0" x Depth 35,8" x Height 17,7"

Width 68,9" x Depth 35,8" x Height 17,7"

Width 76,8" x Depth 35,8" x Height 17,7"

Width 84,6" x Depth 35,8" x Height 17,7"

Width 92,5" x Depth 35,8" x Height 17,7"



Bench Module

Width 39,4" x Depth 23,6" x Height 20,5"

Width 45,3" x Depth 23,6" x Height 20,5"

Width 47,2" x Depth 23,6" x Height 20,5"

Width 55,1" x Depth 23,6" x Height 20,5"

Width 51,2" x Depth 23,6" x Height 20,5"

Width 59,1" x Depth 23,6" x Height 20,5"

Width 63,0" x Depth 23,6" x Height 20,5"

Width 66,9" x Depth 23,6" x Height 20,5"

Width 70,9" x Depth 23,6" x Height 20,5"

Width 74,8" x Depth 23,6" x Height 20,5"

Width 78,7" x Depth 23,6" x Height 20,5"

Width 82,7" x Depth 23,6" x Height 20,5"

SHIRE

SOFA

TECHNICAL INFORMATION

Structure Wood

Reforestation woods (Eucalyptus and multilayered boards) dried in a kiln with controlled humidity.

Structure Assembly
Galvanized staples and special glue are used in the joints of the wood to keep the structure firm and resistant.

Foam

Foams certified according to ISO 9001 standards, produced without CFC.

Comfort System
Woven elastic straps with Bonnell springs.

Seats

Fixed – foam [D-35 / Hiperflex D-26] covered with polyester fiber.

Backrest

Fixed – foam [Hiperflex D-26 / D-35] covered with polyester fiber.

Loose – silicone fiber cushions.

Arms

Fixed – foam [Hiperflex D-26 / D-35] covered with polyester fiber.

Legs Wood – [0,8"] height.

Detachable Parts

Legs.







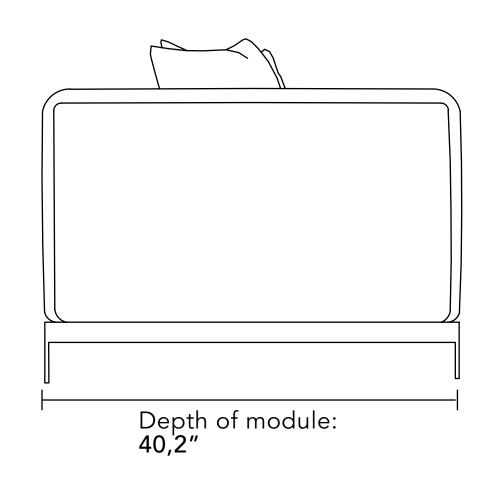



Torus is the universal flow of energy, present in everything that exists. It is the way life sustains and evolves naturally. The simple and fluid beauty of the Torus sofa, with its slightly wrinkled appearance, is an intrinsic characteristic of the product. The model combines the best materials to provide great comfort without compromising elegance. The new puff module is now available.

SIGNED BY **STUDIO INTERACTIVE DESIGN**

GENERAL MEASUREMENTS

As it is a handcrafted product, variations in the provided measurements may occur. Bell'Arte reserves the right to make modifications to the product without prior notice.





Chaise module depth	63,8"
Arm height from the floor	28,7"
Base height	5,9"
Arm width	9,8"

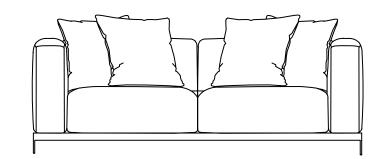
Optional:



USB

AVAILABLE MODULATIONS

As it is a handcrafted product, variations in the provided measurements may occur. Bell'Arte reserves the right to make modifications to the product without prior notice.



Module - 2 Arms

2 Seats of $35,4" + 2$ Arms of $9,8" = 90,6"$
4 Decorative cushions 23,6"x23,6"

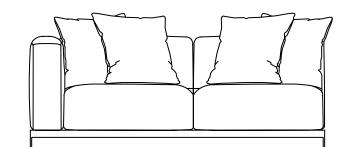
2 Seats of 39,4" + 2 Arms of 9,8" = 98,4" 4 Decorative cushions 23,6"x23,6"

2 Seats of 43,3" + 2 Arms of 9,8" = 106,3" 4 Decorative cushions 23,6"x23,6"

2 Seats of 47,2" + 2 Arms of 9,8" = 114,2" 4 Decorative cushions 23,6"x23,6"

2 Seats of 51,2" + 2 Arms of 9,8" = 122,0" 4 Decorative cushions 23,6"x23,6"

2 Seats of 55,1" + 2 Arms of 9,8" = 129,9" 4 Decorative cushions 23,6"x23,6"



Module - 1 Arm

2 Seats of 35,4" + 1 Arm of 9,8" = 80,7" 4 Decorative cushions 23,6"x23,6"

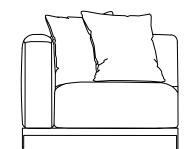
2 Seats of 39,4" + 1 Arm of 9,8" = 88,6" 4 Decorative cushions 23,6"x23,6"

2 Seats of 43,3" + 1 Arm of 9,8" = 96,5" 4 Decorative cushions 23,6"x23,6"

2 Seats of 47,2" + 1 Arm of 9,8" = 104,3" 4 Decorative cushions 23,6"x23,6"

2 Seats of 51,2" + 1 Arm of 9,8" = 112,2" 4 Decorative cushions 23,6"x23,6"

2 Seats of 55,1" + 1 Arm of 9,8" = 120,1" 4 Decorative cushions 23,6"x23,6"



Module - 1 Arm

1 Seat of 35,4" + 1 Arm of 9,8" = 45,3" 2 Decorative cushions 23,6"x23,6"

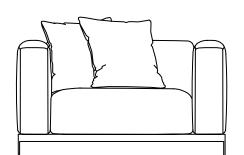
1 Seat of 39,4" + 1 Arm of 9,8" = 49,2" 2 Decorative cushions 23,6"x23,6"

1 Seat of 43,3" + 1 Arm of 9,8" = 53,1" 2 Decorative cushions 23,6"x23,6"

1 Seat of 47,2" + 1 Arm of 9,8" = 57,1" 2 Decorative cushions 23,6"x23,6"

1 Seat of 51,2" + 1 Arm of 9,8" = 61,0" 2 Decorative cushions 23,6"x23,6"

1 Seat of 55,1" + 1 Arm of 9,8" = 65,0" 2 Decorative cushions 23,6"x23,6"

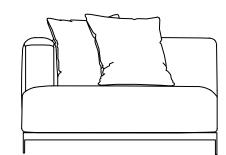


Module - 2 Arms

1 Seat of 39,4" + 2 Arms of 9,8" = 59,1" 1 Decorative cushion 23,6"x23,6"

AVAILABLE MODULATIONS

As it is a handcrafted product, variations in the provided measurements may occur. Bell'Arte reserves the right to make modifications to the product without prior notice.

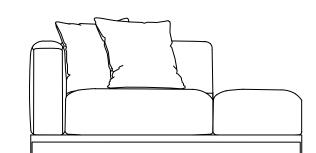


Chaise Module - 1 Arm

1 Seat of 35,4" + 1 Arm of 9,8" = 45,3" 2 Decorative cushion 23,6"x23,6"

1 Seat of 43,3" + 1 Arm of 9,8" = 53,1" 2 Decorative cushion 23,6"x23,6"

1 Seat of 51,2" + 1 Arm of 9,8" = 61,0" 2 Decorative cushion 23,6"x23,6"



Extended Corner Module - 1 Arm + Puff

1 Seat of 35,4" + 1 Arm of 9,8" + Puff of 23,6" = 68,9" 2 Decorative cushions 23,6"x23,6"

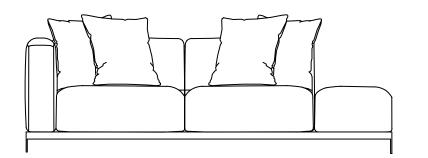
1 Seat of 39,4" + 1 Arm of 9,8" + Puff of 23,6" = 72,8" 2 Decorative cushions 23,6"x23,6"

1 Seat of 43,3" + 1 Arm of 9,8" + Puff of 23,6" = 76,8" 2 Decorative cushions 23,6"x23,6"

1 Seat of 47,2" + 1 Arm of 9,8" + Puff of 23,6" = 80,7" 2 Decorative cushions 23,6"x23,6"

1 Seat of 51,2" + 1 Arm of 9,8" + Puff of 23,6" = 84,6" 2 Decorative cushions 23,6"x23,6"

1 Seat of 55,1" + 1 Arm of 9,8" + Puff of 23,6" = 88,6" 2 Decorative cushions 23,6"x23,6"



Extended Corner Module - 1 Arm + Puff

2 Seats of 35,4" + 1 Arm of 9,8" + Puff of 23,6" = 104,3" 4 Decorative cushions 23,6"x23,6"

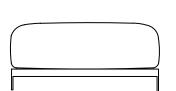
2 Seats of 39,4" + 1 Arm of 9,8" + Puff of 23,6" = 112,2" 4 Decorative cushions 23,6"x23,6"

2 Seats of 43,3" + 1 Arm of 9,8" + Puff of 23,6" = 120,1" 4 Decorative cushions 23,6"x23,6"

2 Seats of 47,2" + 1 Arm of 9,8" + Puff of 23,6" = 127,6" 4 Decorative cushions 23,6"x23,6"

2 Seats of 51,2" + 1 Arm of 9,8" + Puff of 23,6" = 135,8" 4 Decorative cushions 23,6"x23,6"

2 Seats of 55,1" + 1 Arm of 9,8" + Puff of 23,6" = 143,7" 4 Decorative cushions 23,6"x23,6"



Puff Module

Width 35,4" x Depth 23,6" x Height 18,1"

Width 39,4" x Depth 23,6" x Height 18,1"

Width 43,3" x Depth 23,6" x Height 18,1"

Width 47,2" x Depth 23,6" x Height 18,1"

Width 51,2" x Depth 23,6" x Height 18,1"

Width 55,1" x Depth 23,6" x Height 18,1"

TECHNICAL INFORMATION

Structural Composition Certified reforestation wood (Eucalyptus Grandis and multilayered boards), dried in a kiln with controlled humidity.

Structure Assembly
Galvanized staples and special glue are used in the joints of the wood to keep the structure firm and resistant.

Foam

Foams certified according to ISO 9001 standards, produced without CFC.

Comfort System
Woven elastic straps with high-carbon content helical springs.

Seats

Fixed – Hiper Flex foam [density 30 kg/m³] and Soft foam [density 35 kg/m³] covered with polyester fiber.

Backrests

Fixed – Hiper Flex foam [density 30 kg/m³] and Soft foam [density 35 kg/m³] covered with polyester fiber.

Loose – silicone fiber decorative cushion.

Base

Carbon steel – [0,6"] height.

Detachable Parts

Base.







YAK SOFA-BED



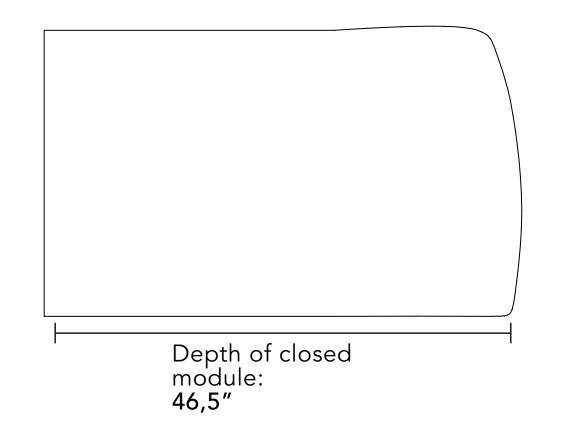
Yak, by Ricardo Barddal – The Yak sofa, originally named Eskimó, is a piece inspired by the shapes of igloos, the traditional dwelling of the Inupyak people, who inhabit the Arctic region, the coldest place on Earth. The rounded and organic lines are a strong trend in décor, as the absence of right angles contributes to the creation of more fluid environments. In addition, the piece offers different modular options, including an extensive, welcoming, and comfortable round chaise, as well as curved and straight modules in various sizes. A new version in the bed format is available in the Metamoforse Collection.

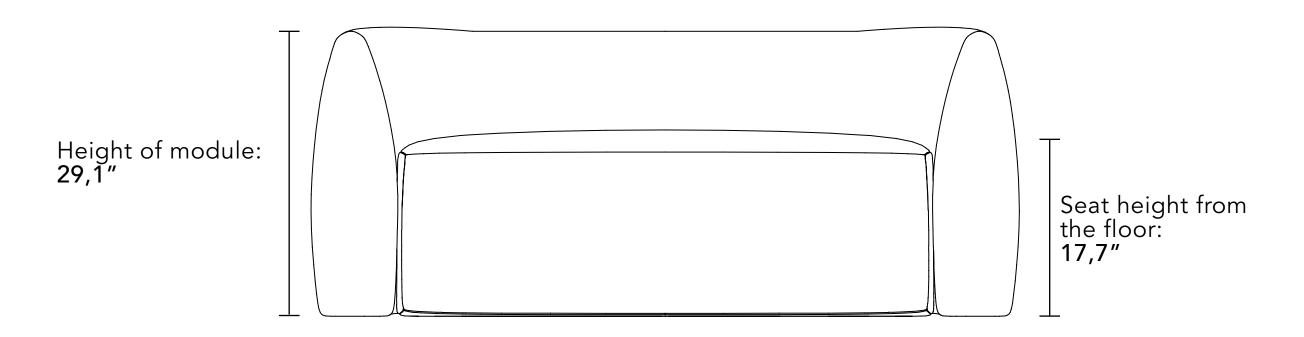
SIGNED BY RICARDO BARDDAL

YAK SOFA-BED

GENERAL MEASUREMENTS

As it is a handcrafted product, variations in the provided measurements may occur. Bell'Arte reserves the right to make modifications to the product without prior notice.





Depth of open bed module	85,4"
Arm width	8,3"
Leg height	1,2"

Optional:

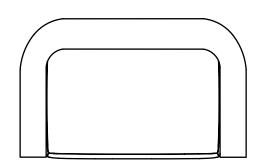


USB

YAK SOFA-BED

AVAILABLE MODULATIONS

As it is a handcrafted product, variations in the provided measurements may occur. Bell'Arte reserves the right to make modifications to the product without prior notice.

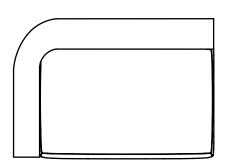


Module - 2 Arms

1 Seat of 54,3" + 2 Arms of 8,7" = 71,7"

1 Seat of 62,2" + 2 Arms of 8,7" = 79,5"

1 Seat of 76,0" + 2 Arms of 8,7" = 93,3"

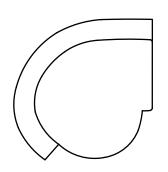


Module - 1 Arm

1 Seats of 54,3" + 1 Arm of 8,7" = 63,4"

1 Seats of 62,2" + 1 Arm of 8,7" = 71,3"

1 Seats of 76,0" + 1 Arm of 8,7" = 85,0"



Puff Module

Width 70,2" x Depth 70,9" x Height 29,1"

Modules with top view

YAK SOFA-BED

TECHNICAL INFORMATION

Structure

Certified reforestation wood (Eucalyptus Grandis and multilayered boards) dried in a kiln with controlled humidity.

Structure Assembly
Galvanized staples and special glue are used in the joints of the wood to keep the structure firm and resistant.

Foam

Foams certified according to ISO 9001 standards, produced without CFC.

Comfort System / Chaise Woven elastic straps with high-carbon content helical springs.

Seat / Chaise

Fixed – foam [density 28 kg/m³] and Soft foam [density 35 kg/m³] covered with polyester fiber.

Backrest / Chaise

Fixed – foam [density 28 kg/m³] and Soft foam [density 35 kg/m³] covered with polyester fiber.

Seat / Sofa-Bed

Fixed – foam [density 33 kg/m³] covered with polyester fiber. Foam mattress [density 28 kg/m³] and Soft foam [density 35 kg/m³] covered with polyester fiber.

Backrest / Sofa-Bed

Fixed – foam [density 28 kg/m³] and Soft foam [density 35 kg/m³] covered with polyester fiber.

Detachable Parts

Non-detachable.





coleção Transformar



GANESHA SOFA



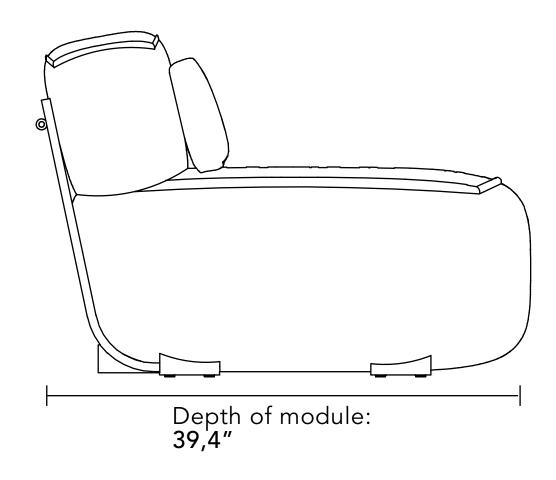
Ganesha is a hand gesture that helps to strengthen and energize the heart, encouraging trust, courage, and compassion. With generous proportions, great comfort, and a design that stands out from the ordinary, the Ganesha sofa fits perfectly in a home theater or a casual living room. Its personality is evident in the backrest, highlighted by the curved panel covered in natural or synthetic leather, with a steel detail simulating the cushion's fixation. For this reason, it offers a complete experience in spacious environments where it can be appreciated from all angles.

SIGNED BY LARISSA DIEGOLI

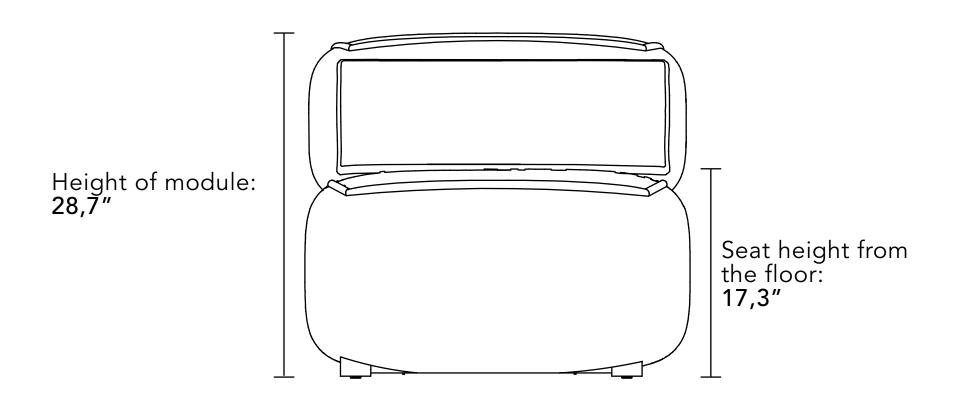
GANESHA SOFA

GENERAL MEASUREMENTS

As it is a handcrafted product, variations in the provided measurements may occur. Bell'Arte reserves the right to make modifications to the product without prior notice.



Seat depth (to fixed backrest)	27,6"
Seat depth (to fixed backrest)	63,0"
Chaise seat depth (to fixed backrest)	51,2"
Leg height	1,2"



Optional:

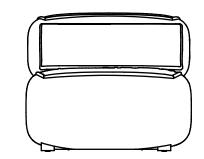
USB



GANESHA SOFA

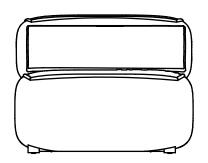
AVAILABLE MODULATIONS

As it is a handcrafted product, variations in the provided measurements may occur. Bell'Arte reserves the right to make modifications to the product without prior notice.



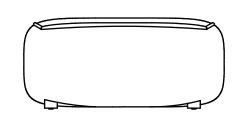
Module - Armchair - Without Arms

1	Seat of 31,5"
1	Seat of 39,4"
1	Seat of 47.2"



Module - Chaise - Without Arm

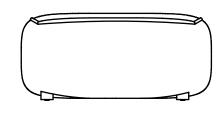
1 Seats of 31,5"	
1 Seats of 39,4"	
1 Seats of 47 2"	



Puff Module

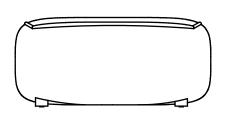
Width 31,5" x Depth 24,0"	
Width 39,4" x Depth 24,0"	
Width 47,2" x Depth 24,0"	

Width 78,7" x Depth 24,0"



Puff union Module

Width 31,5" x Depth 36,6"
Width 39,4" x Depth 36,6"
Width 47,2" x Depth 36,6"
Width 78,7" x Depth 36,6"



Corner Puff Module

Width 39,4" x Depth 39,4"

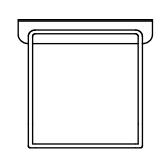


Table Module

Width 16,9" x Depth 16,9" x Height 16,9"

GANESHA SOFA

TECHNICAL INFORMATION

Structure

Certified reforestation wood (Eucalyptus Grandis and OSB boards) dried in a kiln with controlled humidity.

Structure Assembly
Galvanized staples and special glue are used in the joints of the wood to keep the structure firm and resistant.

Foam

Foams certified according to ISO 9001 standards, produced without CFC.

Comfort System

Woven elastic straps with high-carbon content helical springs.

Seats

Fixed – Hiper Flex foam [density 26 kg/m³] and Soft foam [density 35 kg/m³] covered with polyester fiber.

Backrests

Fixed – Hiper Flex foam [density 26 kg/m³], Soft foam [density 35 kg/m³], and Soft foam [density 20 kg/m³] covered with polyester fiber.

Loose – Hiper Flex foam [density 26 kg/m³] covered with polyester fiber.

Legs Carbon steel – [0,04"] in height. Wood – [0,12"] in height.

Detachable Parts

Legs.







NIDRA RECAMIER

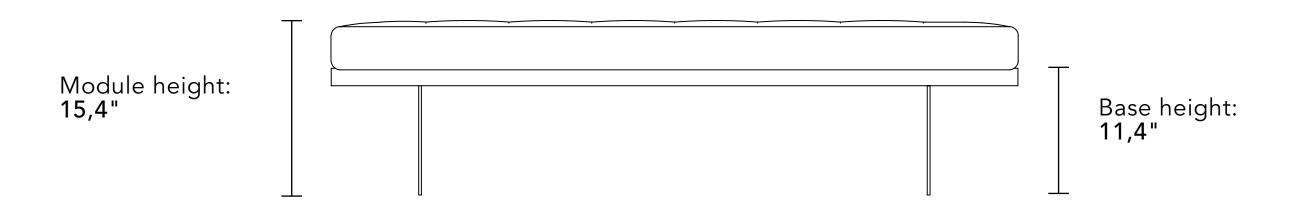


It's a restrained yet refined piece, with perfectly aligned topstitching, ideal for both simple and highly complex compositions. Its extensive modular options for upholstered elements and complementary tables allow for seamless connections in a variety of settings. Perfect for living and home theater spaces that call for a neutral aesthetic without sacrificing comfort.

SIGNED BY EVERTON SOUZA

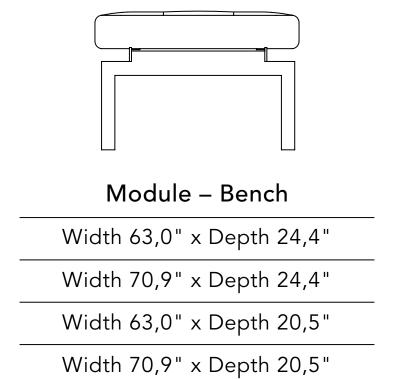
NIDRA RECAMIER

GENERAL MEASUREMENTS



NIDRA RECAMIER

AVAILABLE MODULATIONS



NIDRA RECAMIER

TECHNICAL INFORMATION

Structure Certified reforested wood (Eucalyptus Grandis and OSB panels), kiln-dried with controlled humidity.

Structure assembly
Galvanized staples and special adhesive are used at the wood joints to keep the structure firm and sturdy.

Foam Foams certified to ISO 9001, produced without CFC.

Comfort system Foam.

Seats
Fixed – foam [density 28 kg/m³] upholstered with polyester fiber padding.

Base Carbon steel – [11,4"] height.







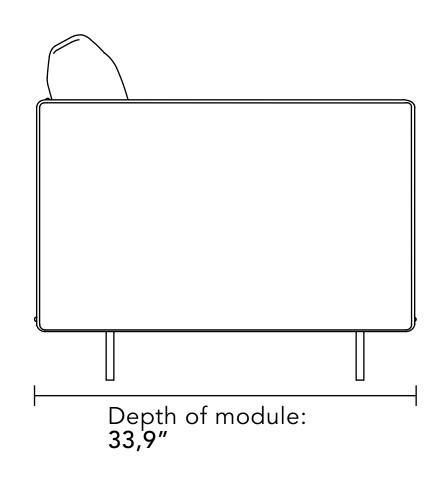
SHEN SOFA



Shen is a word that refers to the divine. The Shen sofa is an elegant, slender, and sophisticated model that combines comfort and lightness with the finest in technology and top-quality materials, without losing the artisanal touch that only handcrafted work can provide.

SHEN SOFA

GENERAL MEASUREMENTS



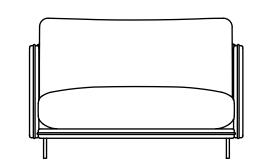
Height of module: 24,8"	Seat height from floor: 16,9 "
-------------------------	---

Seat depth	20,9"
Arm height from seat	8,3"
Arm height from floor	24,8"
Leg height	5,9"
Arm width	2,4"

SHEN SOFA

AVAILABLE MODULATIONS

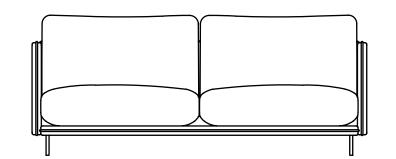
As it is a handcrafted product, variations in the provided measurements may occur. Bell'Arte reserves the right to make modifications to the product without prior notice.



Module – 2 Arms

1 Seat of 43.3'' + 2 Arms of 2.4'' = 48.0''

1 Seat of 55,1" + 2 Arms of 2,4" = 59,8"



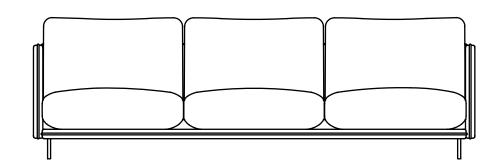
Module – 2 Arms

2 Seats of 35,4" + 2 Arms of 2,4" = 75,6"

2 Seats of 39,4" + 2 Arms of 2,4" = 83,5"

2 Seats of 43.3'' + 2 Arms of 2.4'' = 91.3''

2 Seats of 47,2" + 2 Arms of 2,4" = 99,2"



Module – 2 Arms

3 Seats of 31.5'' + 2 Arms of 2.4'' = 99.2''

3 Seats of 35,4" + 2 Arms of 2,4" = 111,0"

3 Seats of 31.5" + 2 Arms of 2.4" = 122.8"

SHEN SOFA

TECHNICAL INFORMATION

Structure Certified reforested wood (Eucalyptus Grandis and OSB panels) kiln-dried with controlled humidity.

Structure assembly
Galvanized staples and special adhesive are used at the wood joints to keep the structure firm and resilient.

Foam

Foams certified according to ISO 9001, produced without CFC.

Comfort system Foam.

Seats
Fixed – foam [density 28 kg/m³] upholstered with polyester fiber padding.

Base Carbon steel – [11,4"] height.





COLEÇÃO CCCCIOCOS



BAY ARMCHAIR

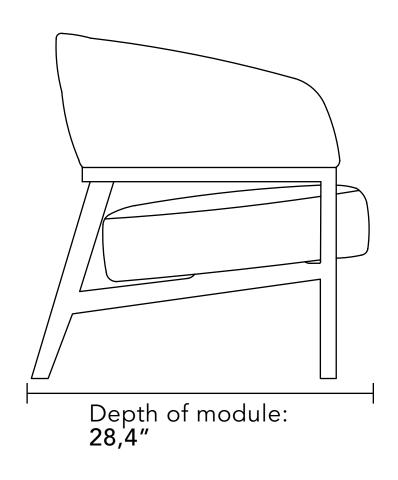


Bay by Ricardo Barddal – The BAY armchair was developed to meet the growing demand for furniture and décor pieces that fit into smaller spaces, without sacrificing comfort. Independent seat and back modules, mounted on a wooden base, the piece brings together comfort and beauty, combined with the quality of a Bell'Arte product.


SIGNED BY RICARDO BARDDAL

BAY ARMCHAI

GENERAL MEASUREMENTS



Armchair width	30,3"	
Seat depth	24,0"	
Seat height from floor	17,3"	
Arm height from seat	9,8"	
Base height	10,6"	
Arm width	3,9"	



BAY

ARMCHAI

TECHNICAL INFORMATION

Structure

Certified reforested wood (Eucalyptus Grandis and OSB panels) kiln-dried with controlled humidity.

Structure assembly
Galvanized staples and special adhesive are used at the wood joints to keep the structure firm and resilient.

Foam

Foams certified according to ISO 9001, produced without CFC.

Comfort system

Foam.

Seats

Fixed – Soft foam [density 35 kg/m³] upholstered with siliconized polyester fiber padding.

Backrests

Fixed – foam [density 20 kg/m³] upholstered with siliconized polyester fiber padding.

Base

Jequitibá wood – [10,2"] height.

Removable parts
Backrest, seat, and base.







MAKO SOFA

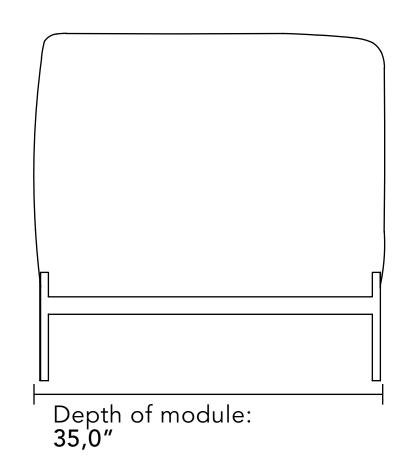


Mako by Ricardo Barddal – was specially developed to complement contemporary living spaces that demand a sofa with simple, well-defined lines, yet without sacrificing comfort and excellent ergonomics. Seats and backrests made with exclusive D-35 and HiperFlex foams guarantee this comfort and ergonomics. Multiple size and configuration options – including an armchair version – make this sofa an excellent choice for both residential and corporate environments.

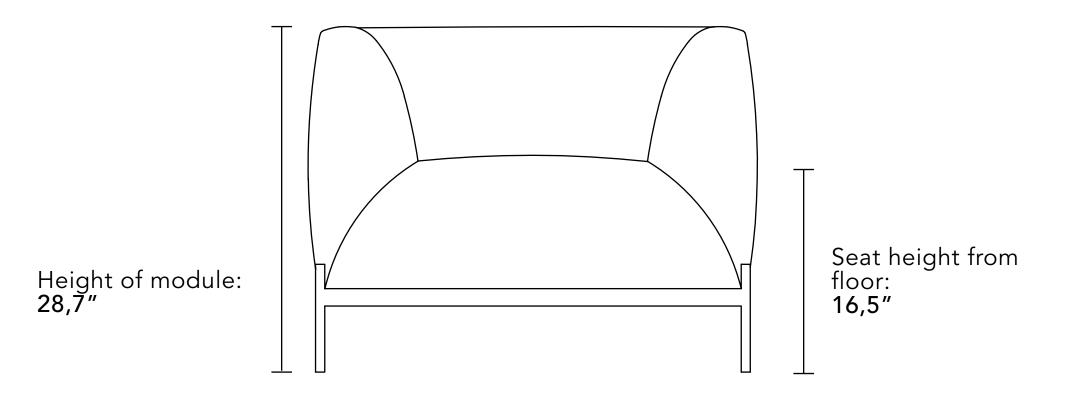
SIGNED BY RICARDO BARDDAL

MAKO SOFA

GENERAL MEASUREMENTS



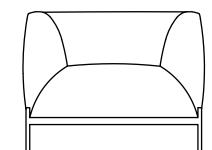
Seat depth	24,0"
Chaise depth	19,7"
Chaise height	16,5"
Arm height from seat	11,8"
Arm height from floor	7,5"
Base height	7,5"
Arm width	9,4"



MAKO SOFA

AVAILABLE MODULATIONS

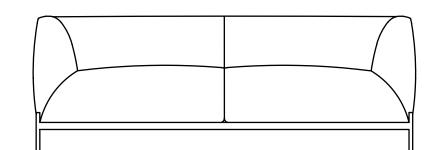
As it is a handcrafted product, variations in the provided measurements may occur. Bell'Arte reserves the right to make modifications to the product without prior notice.



Module – 2 Arms

1 Seat of 29,5" + 2 Arms of 9,4" = 48,4"

1 Seat of 37.4" + 2 Arms of 9.4" = 56.3"

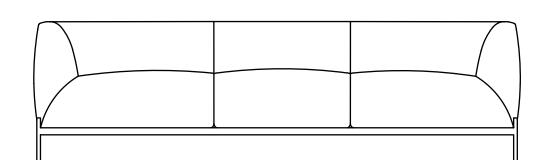


Module – Puff

2 Seats of 37,4" + 2 Arms of 9,4" = 93,6"

2 Seats of 41,3" + 2 Arms of 9,4" = 101,4"

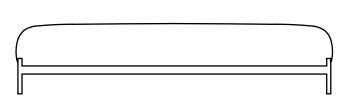
2 Seats of 45,3" + 2 Arms of 9,4" = 109,4"



Module – Puff chaise

3 Seats of 33,5" + 2 Arms of 9,4" = 119,3"

3 Seats of 37,4" + 2 Arms of 9,4" = 131,1"



Module – Corner

Width 63,0" x Depth 19,7"

Width 70,9" x Depth 19,7"

Width 78,7" x Depth 19,7"

MAKO SOFA

TECHNICAL INFORMATION

Structure
Certified reforested wood (Eucalyptus Grandis and OSB panels)
kiln-dried with controlled humidity.

Structure assembly
Galvanized staples and special adhesive are used at the wood joints to keep the structure firm and resilient.

Foam

Foams certified according to ISO 9001, produced without CFC.

Comfort system
Braided elastic straps.

Seats

Fixed – Soft foam [density 35 kg/m³] upholstered with polyester fiber padding.

Backrests
Fixed – Soft foam [density 26 kg/m³] upholstered with polyester fiber padding.

Fixed – Soft foam [density 26 kg/m³] upholstered with polyester fiber padding.

Base

Steel – [7,5"] height.

Removable parts
Backrest, seat, and base.







NEMO SOFA



Nemo by Ricardo Barddal – conceived within the Home Living concept, which blends the look of a living-room sofa with all the comfort and functionality of the finest home theater sofas, the NEMO sofa delivers a stunning combination of beauty and practicality. Its slim frame and arms lend lightness to the arrangement of retractable seats and movable back cushions, offering the very best in comfort-technology available on the market. With clean, sophisticated lines and multiple configurations, the NEMO sofa integrates effortlessly into any contemporary design.

SIGNED BY RICARDO BARDDAL

NEMO SOFA

GENERAL MEASUREMENTS

As it is a handcrafted product, variations in the provided measurements may occur. Bell'Arte reserves the right to make modifications to the product without prior notice.

Height of module (open)	
Depth of module (open)	60,6"
Seat depth (closed)	46,9"
Depth of module (open)	60,6"
Seat depth (closed)	16,9"
Seat depth (open)	30,7"
Chaise module depth (closed)	60,6"
Chaise module depth (open)	74,4"
Chaise seat depth (closed)	30,7"
Chaise seat depth (open)	44,5"
Arm height from seat	8,7"
Leg height	1,2"
Arm width	1,6"

Optional features:



Sound System



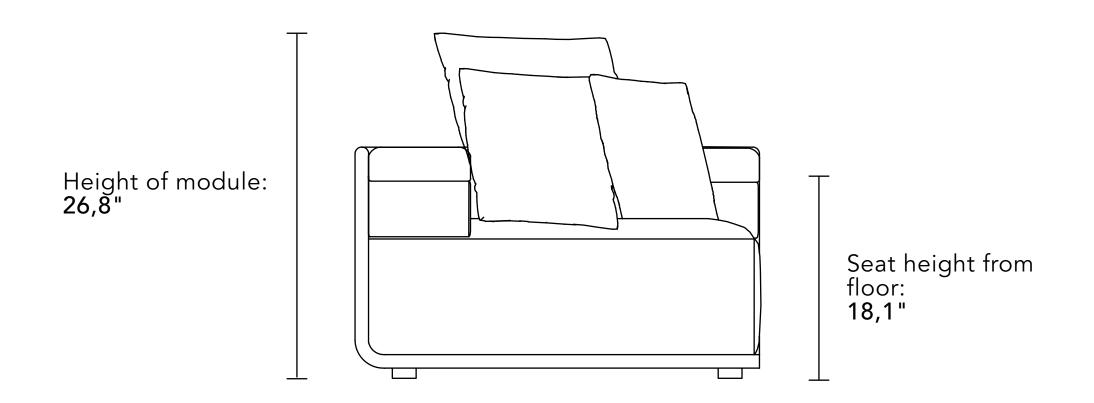
Voice Command

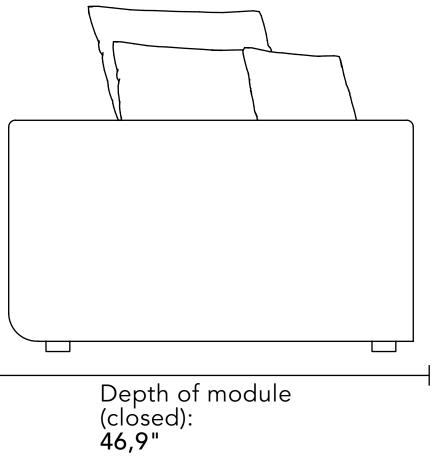


02B



Motor Kit

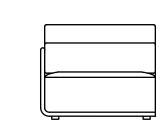




NEMO SOFA

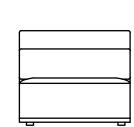
AVAILABLE MODULATIONS

As it is a handcrafted product, variations in the provided measurements may occur. Bell'Arte reserves the right to make modifications to the product without prior notice.



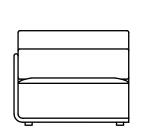
Module – 1 Arm

1 Seat of 39,4" + 1 Arm of 1,6" = 40,9"
1 Seat of 43,3" + 1 Arm of 1,6" = 44,9"
1 Seat of 47,2" + 1 Arm of 1,6" = 48,8"
1 Seat of 51,2" + 1 Arm of 1,6" = 52,8"
1 Seat of 55,1" + 1 Arm of 1,6" = 56,7"




Module – Armless

1 :	Seat of	39,4"
1 :	Seat of	43,3"
1 :	Seat of	47,2"
1 :	Seat of	51,2"
1 :	Seat of	55,1"




Module – Chaise – 1 Arm

1 Seat of 39,4" + 1 Arm of 1,6" = 40,9"
1 Seat of 43,3" + 1 Arm of 1,6" = 44,9"
1 Seat of 47,2" + 1 Arm of 1,6" = 48,8"
1 Seat of 51,2" + 1 Arm of 1,6" = 52,8"
1 Seat of 55,1" + 1 Arm of 1,6" = 56,7"



Module – Corner

Width 48,0" x Depth 48,0" 2 cushions 21,7"×21,7" + 1 cushion 25,6"×25,6"



Module – Puff

Width.	39 4"	v	Depth	28	ן א
vviatii	J/,4	^	Debin	20,	J

Width 47,2" x Depth 28,3"

Width 51,2" x Depth 28,3"

Width 55,1" x Depth 28,3"

NEMO SOFA

TECHNICAL INFORMATION

Structure Certified reforested wood (Eucalyptus Grandis and OSB panels) kiln-dried with controlled humidity.

Structure assembly
Galvanized staples and special adhesive are used at the wood joints to keep the structure firm and sturdy.

Foam

Foams certified according to ISO 9001, produced without CFC.

Comfort system
Pocket springs on braided elastic straps with high-carbon helicoidal springs.

Seats

Retractable – foam [density 28 kg/m³] upholstered with polyester fiber padding.

Backrests

Loose – goose-feather cushions.

Legs Wood – [1,2"] height.

Removable parts Seats, backrests, and legs.







PACIFIC SOFA




Pacific by Ricardo Barddal – The PACIFIC sofa was born from the "Double Side" concept, a strong trend in décor where a single sofa simultaneously serves two different environments. Yet always one step ahead in innovation, Bell'Arte developed a "Side-to-Side" backrest system, in which—through a touch-activated electric mechanism—the backrests move from one side to the other, allowing each user to precisely adjust the seat depth that best suits the moment, on either side of the sofa.

SIGNED BY RICARDO BARDDAL

PACIFIC SOFA

GENERAL MEASUREMENTS

As it is a handcrafted product, variations in the provided measurements may occur. Bell'Arte reserves the right to make modifications to the product without prior notice.



Depth of larger module: 76,0"

Depth of smaller module	63,0"
Maximum depth of larger seat	63,0"
Maximum depth of smaller seat	50,0"
Arm height from seat	5,9"
Arm height from floor	24,0"
Leg height	0,8"
Arm width	9,8"

USB

Motor Kit

Optional features:

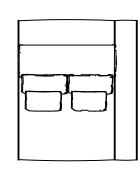


Voice Command

PACIFIC SOFA

AVAILABLE MODULATIONS

As it is a handcrafted product, variations in the provided measurements may occur. Bell'Arte reserves the right to make modifications to the product without prior notice.

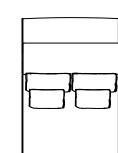


Module – 1 Arm

1 Seat of 43,3" + 1 Arm of 9.8" = 53.9" 2 cushions 21.7" × 19.7" + 2 cushions 19.7" × 19.7"

1 Seat of 47.2" + 1 Arm of 9.8" = 57.9"2 cushions $21.7" \times 19.7" + 2$ cushions $19.7" \times 19.7"$

1 Seat of 51,2" + 1 Arm of 9,8" = 61,8" 2 cushions 21,7" × 19,7" + 2 cushions 19,7" × 19,7" Depth: 63,0" or 76,0"




Module – Armless

1 Seat of 44,1" = 44,1" 2 cushions 21,7"×19,7" + 2 cushions 19,7"×19,7"

1 Seat of 48.0" = 48.0" 2 cushions 21.7" × 19.7" + 2 cushions 19.7" × 19.7"

1 Seat of 52,0" = 52,0" 2 cushions 21,7"×19,7" + 2 cushions 19,7"×19,7" Depth: 63,0" or 76,0"



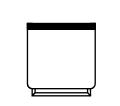
Module – Pouf

Width 19,7" x Depth 63,0"

Width 31,5" x Depth 63,0"

Width 19,7" x Depth 76,0"

Width 31,5" x Depth 76,0"



Module – Table

Height 15,7" x Width 15,4" x Depth 18,9"

Modules with top view

PACIFIC

SOFA

TECHNICAL INFORMATION

Structure

Certified reforested wood (Eucalyptus Grandis and OSB panels) kiln-dried with controlled humidity.

Structure assembly
Galvanized staples and special adhesive are used at the wood joints to keep the structure firm and sturdy.

Foam

Foams certified according to ISO 9001, produced without CFC.

Comfort system
Braided elastic straps with high-carbon helicoidal springs.

Seats

Fixed – Soft foam [density 35 kg/m³] upholstered with polyester fiber padding.

Backrests

Fixed – Soft foam [density 26 kg/m³] upholstered with polyester fiber padding.

Legs Wood – [1,2"] height.

Removable parts

Backrest, seat, and legs.







ROCKY SOFA



Rocky by Ricardo Barddal – Revolutionary. That's the word that best defines the ROCKY sofa bed. Unlike conventional sofa beds, which simply switch between sofa and double-bed modes, the Rocky sofa is a true 5-in-1 marvel of versatility! An exclusive mechanism—developed in-house by Bell'Arte—allows a sofa with clean lines and slim arms to transform into two armchairs, one armchair and one chaise, two chaises, two single beds, or one double bed. In its open configuration, the model even offers a convenient coffee table equipped with a USB port.

Depth of module (closed): 43,7"

ROCKY SOFA

GENERAL MEASUREMENTS

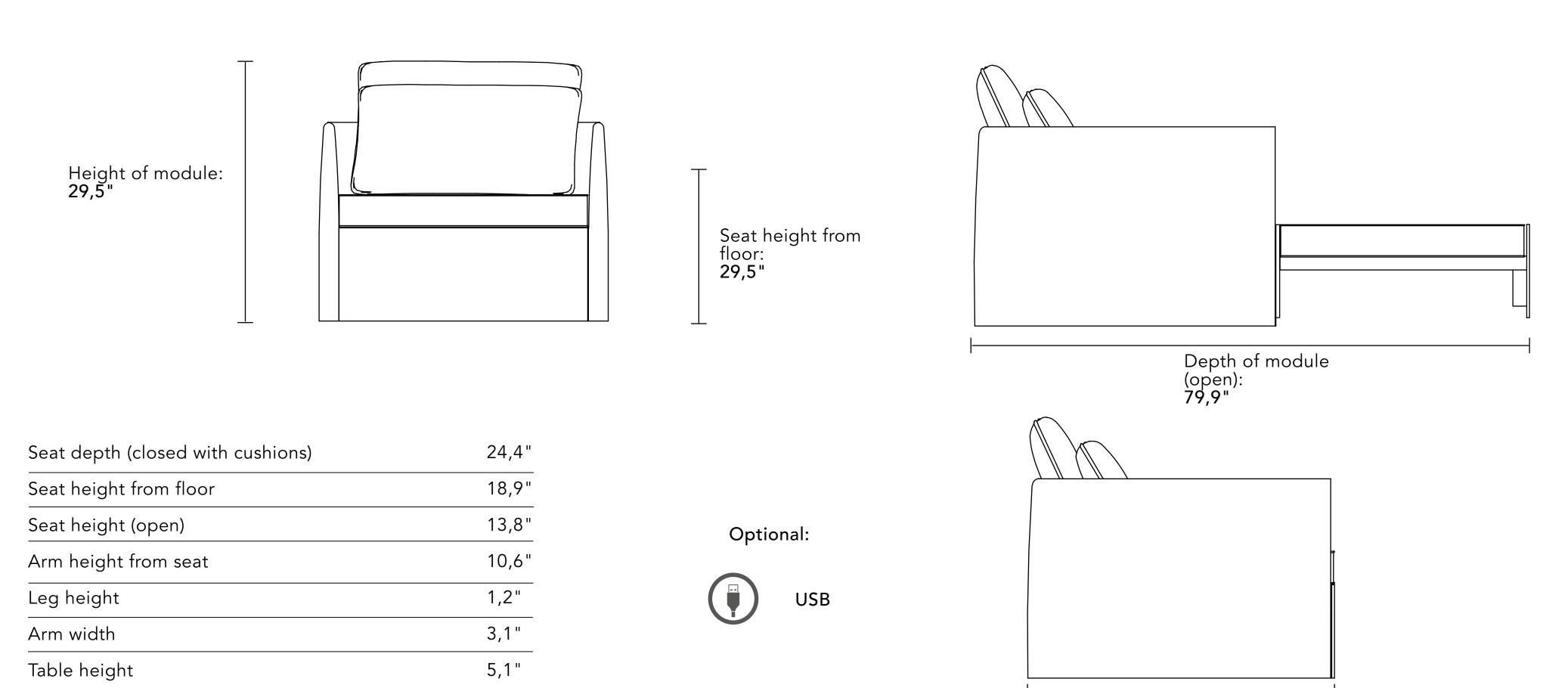
Total internal opening width

Internal opening depth

As it is a handcrafted product, variations in the provided measurements may occur. Bell'Arte reserves the right to make modifications to the product without prior notice.

22,8"

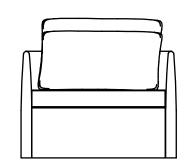
32,7"



ROCKY SOFA

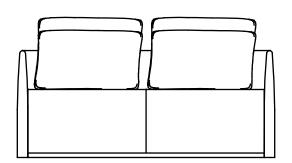
AVAILABLE MODULATIONS

As it is a handcrafted product, variations in the provided measurements may occur. Bell'Arte reserves the right to make modifications to the product without prior notice.



Module – 2 Arms

1 Seat of 35,4" + 2 Arms of 3,1" = 41,3"



Module – 2 Arms (closed)

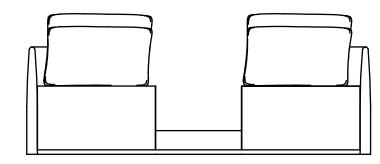
2 Seats of 31,5	" + 2 Arms of 3,1"	= 69,7"

2 Seats of 35,4" + 2 Arms of 3,1" = 77,6"

2 Seats of 39,4" + 2 Arms of 3,1" = 85,4"

2 Seats of 43,3" + 2 Arms of 3,1" = 93,3"

2 Seats of 43,3" + 2 Arms of 3,1" = 101,2"



Module – 2 Arms open + Table

2	Saate	of 31,5"	 2	۸ rm c	of 2 1"	_ 02 5	. 11
_	Seats	0131,3	T Z	AIIIIS	013,1	- $72,3$)

2 Seats of
$$39,4" + 2$$
 Arms of $3,1" = 108,2"$

2 Seats of
$$47,2" + 2$$
 Arms of $3,1" = 124"$

Table: 22,8" x 32,6"

ROCKY SOFA

TECHNICAL INFORMATION

Structure

Certified reforested wood (Eucalyptus Grandis and OSB panels) kiln-dried with controlled humidity.

Structure assembly
Galvanized staples and special adhesive are used at the wood joints to keep the structure firm and sturdy.

Foam

Foams certified according to ISO 9001, produced without CFC.

Comfort system Foam.

Seats

Fixed – Soft foam [density 35 kg/m³] upholstered with polyester fiber padding.

Loose – Soft foam [density 35 kg/m³] upholstered with polyester fiber padding.

Backrests

Fixed – Soft foam [density 26 kg/m³] upholstered with polyester fiber padding.

Loose – Hiper Flex foam [density 26 kg/m³] and Soft foam [density 20 kg/m³] upholstered with polyester fiber padding.

Arms

Fixed – Soft foam [density 26 kg/m³] upholstered with polyester fiber padding.

Legs Wood – [1,2"] height.

Removable parts
Backrest, seats, table and legs.







MALI PUFF



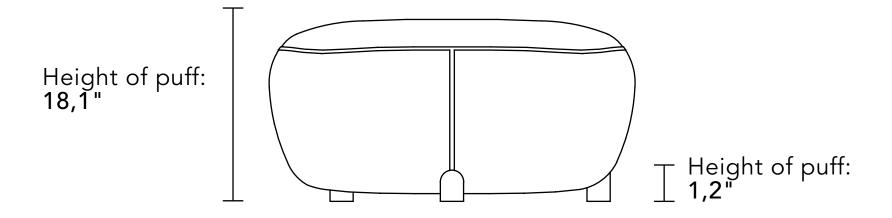
Mali by Ricardo Barddal – Available in two diameters – 27,6" and 39,4", the puff immediately evokes the idea of comfort and convenience, serving as a "wildcard" in décor. Its round design, with curved sides and turned wooden legs, gains extra charm with the exclusive flounce stitching, all hand-sewn.

MALI PUFF

GENERAL MEASUREMENTS

As it is a handcrafted product, variations in the provided measurements may occur. Bell'Arte reserves the right to make modifications to the product without prior notice.





MALI PUFF

TECHNICAL INFORMATION

Structure Certified reforested wood (Eucalyptus Grandis and OSB panels) kiln-dried with controlled humidity.

Structure assembly
Galvanized staples and special adhesive are used at the wood joints to keep the structure firm and sturdy.

Foam Foams certified according to ISO 9001, produced without CFC.

Comfort system
Braided elastic straps with high-carbon helicoidal springs.

Seats
Fixed – foam [density 28 kg/m³] and Soft foam [density 26 kg/m³] upholstered with polyester fiber padding.

Legs Wood – [1,2"] height.

Removable parts

Legs.










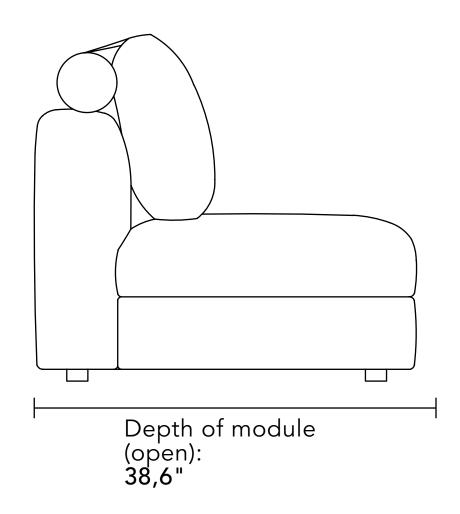
Olden by Ricardo Barddal – Its lower, super-comfortable seats and bolster cushions evoke a relaxed yet elegant look. A wide variety of modular options also allows for numerous different configurations, enabling the Olden sofa to integrate and harmonize perfectly with any environment.

GENERAL MEASUREMENTS

As it is a handcrafted product, variations in the provided measurements may occur. Bell'Arte reserves the right to make modifications to the product without prior notice.



Seat depth	29,9"
Chaise module depth	63,0"
Chaise seat depth	54,3"
Arm height from seat	4,3"
Arm height from floor	20,9"
Leg height	1,2"
Arm width	8,7" or 13,0"
Backrest width	8,7"



Optional:




Sound System



USB

AVAILABLE MODULATIONS

As it is a handcrafted product, variations in the provided measurements may occur. Bell'Arte reserves the right to make modifications to the product without prior notice.



Module – 1 Arm


1 Seat of 39,4" + 1 Arm of 13,0" = 52,4 1 cushion 31,5"×23,6" with bolster

1 Seat of 43,3" + 1 Arm of 13,0" = 56,3" 1 cushion 31,5"×23,6" with bolster

1 Seat of 47,2" + 1 Arm of 13,0" = 60,2" 1 cushion 31,5"×23,6" with bolster + cushion 23,6"×23,6"

1 Seat of 51,2" + 1 Arm of 13,0" = 64,2" 1 cushion 31,5" × 23,6" with bolster + cushion 23,6" × 23,6"

1 Seat of 55,1" + 1 Arm of 13,0" = 68,1" 1 cushion 31,5" × 23,6" with bolster + 2 cushions 23,6" × 23,6"

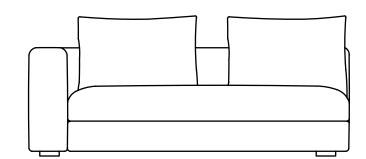


Module – Chaise

1 Seat of 47,2" + 1 Arm of 13,0" = 60,2" 2 cushions 31,5"×23,6" with bolster + 1 cushion 23,6"×23,6"

1 Seat of 51,2" + 1 Arm of 13,0" = 64,2" 2 cushions 31,5"×23,6" with bolster + 1 cushion 23,6"×23,6"

1 Seat of 55,1" + 1 Arm of 13,0" = 68,1" 2 cushions 31,5"×23,6" with bolster + 1 cushion 23,6"×23,6"



Module – 1 Arm


2 Seats of 39,4" + 1 Arm of 13,0" = 91,8" 2 cushions 31,5" × 23,6" with bolster

2 Seats of 43,3" + 1 Arm of 13,0" = 99,6" 2 cushions 31,5"×23,6" with bolster

2 Seats of 47.2" + 1 Arm of 13.0" = 107.4"2 cushions $31.5" \times 23.6"$ with bolster + cushion $23.6" \times 23.6"$


2 Seats of 51,2" + 1 Arm of 13,0" = 115,4" 2 cushions 31,5" × 23,6" with bolster + 2 cushions 23,6" × 23,6"

2 Seats of 55,1" + 1 Arm of 13,0" = 123,2" 2 cushions 31,5" ×23,6" with bolster + 4 cushions 23,6" ×23,6"



Module - Corner

1 Seat of 28,7" + Backrest of 9,8" = 38,6" 1 cushion 31,5"×23,6" with bolster



Module - Armless

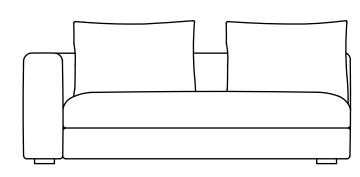
1 Seat of 39,4" 1 cushion 31,5"×23,6" with bolster

1 Seat of 43,3" 1 cushion 31,5" × 23,6" with bolster

1 Seat of 47,2" 1 cushion 31,5"×23,6" with bolster

1 Seat of 51,2" 1 cushion 31,5" × 23,6" with bolster

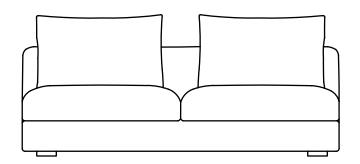
1 Seat of 55,1" 1 cushion 31,5"×23,6" with bolster



Module - Extended Corner

2 Seats of 35,4" + Backrest of 9,8" = 80,7" 2 cushions 31,5"×23,6" with bolster

2 Seats of 39,4" + Backrest of 9,8" = 88,6" 2 cushions 31,5"×23,6" with bolster



Module – Armless

2 Seats of 39,4" = 78,7" 2 cushions 31,5"×23,6" with bolster

2 Seats of 43.3" = 86.6"2 cushions $31.5" \times 23.6"$ with bolster

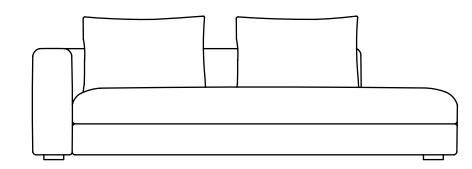
2 Seats of 47.2" = 94.5"2 cushions $31.5" \times 23.6"$ with bolster + 2 cushions $23.6" \times 23.6"$

2 Seats of 51,2" = 102,4"

2 cushions 31,5" \times 23,6" with bolster + 2 cushions 23,6" \times 23,6"

2 Seats of 55,1" = 145,7"

2 cushions 31,5"×23,6" with bolster + 4 cushions 23,6"×23,6"



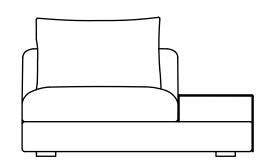
Module – Extended Corner + Puff

2 Seats of 35,4" + Backrest of 9,8" with puff of 23,6" = 104,3" 2 cushions 31,5"×23,6" with bolster

2 Seats of 39,4" + Backrest of 9,8" with puff of 23,6" = 112,2" 2 cushions 31,5"×23,6" with bolster

AVAILABLE MODULATIONS

As it is a handcrafted product, variations in the provided measurements may occur. Bell'Arte reserves the right to make modifications to the product without prior notice.



Module – Armless + Side Table

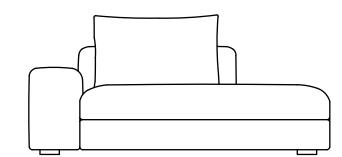
1 Seat of 39,4" + side table 18,9" = 58,3"				
1 cushion 31,5"×23,6" with bolster				

1 Seat of 43,3" + side table 18,9" = 62,2" 1 cushion 31,5"×23,6" with bolster

1 Seat of 47,2" + side table 18,9" = 66,1" 1 cushion 31,5"×23,6" with bolster

1 Seat of 51,2" + side table 18,9" = 70,1" 1 cushion 31,5"×23,6" with bolster

1 Seat of 55,1" + side table 18,9" = 74,0" 1 cushion 31,5"×23,6" with bolster



Module – 1 Arm + Puff

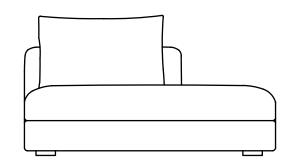
1 Seat of 39,4" with puff of 25,6" + 1 Arm of 13,0" = 78,0" 1 cushion 31,5"×23,6" with bolster

1 Seat of 43,3" with puff of 25,6" + 1 Arm of 13,0" = 81,9" 1 cushion 31,5"×23,6" with bolster

1 Seat of 47,2" with puff of 25,6" + 1 Arm of 13,0" = 85,8" 1 cushion 31,5"×23,6" with bolster

1 Seat of 51,2" with puff of 25,6" + 1 Arm of 13,0" = 89,8" 1 cushion 31,5"×23,6" with bolster + 1 cushion 23,6"×23,6

1 Seat of 55,1" with puff of 25,6" + 1 Arm of 13,0" = 93,7" 1 cushion 31,5"×23,6" with bolster + 2 cushions 23,6"×23,6"



Module - Armless + Puff

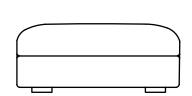
1 Seat of 39,4" with puff of 25,6" = 65,0" 1 cushion 31,5"×23,6" with bolster

1 Seat of 43,3" with puff of 25,6" = 68,9" 1 cushion 31,5"×23,6" with bolster

1 Seat of 47,2" with puff of 25,6" = 72,8" 1 cushion 31,5"×23,6" with bolster

1 Seat of 51,2" with puff of 25,6" = 76,8" 1 cushion 31,5"×23,6" with bolster

1 Seat of 39,4" with puff of 25,6" = 80,7" 1 cushion 31,5"×23,6" with bolster



Module - Side Puff

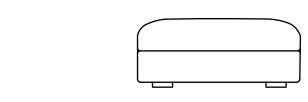
Width 39,4" x Depth 39,4" x Height 16,5"

Width 43,3" x Depth 39,4" x Height 16,5"

Width 47,2" x Depth 39,4" x Height 16,5"

Width 51,2" x Depth 39,4" x Height 16,5"

Width 55,1" x Depth 39,4" x Height 16,5"



Module – Side Puff

Width 37,4" x Depth 37,4" x Height 16,5"

TECHNICAL INFORMATION

Structure

Certified reforested wood (Eucalyptus Grandis and OSB panels) kiln-dried with controlled humidity.

Structure assembly
Galvanized staples and special adhesive are used at the wood joints to keep the structure firm and resilient.

Foam

Foams certified according to ISO 9001, produced without CFC.

Comfort system
Braided elastic straps with high-carbon helicoidal springs.

Seats

Loose – Hiper Flex foam [density 26 kg/m³] and Soft foam [density 35 kg/m³] upholstered with polyester fiber padding.

Backrests

Fixed – foam [density 20 kg/m³] upholstered with polyester fiber padding.

Loose – polyester fiber cushions.

Side table

Galvanized steel.

Legs Wood – [1,2"] height.

Removable parts
Seats, arms/backrest, and legs.







PIZZANE SOFA



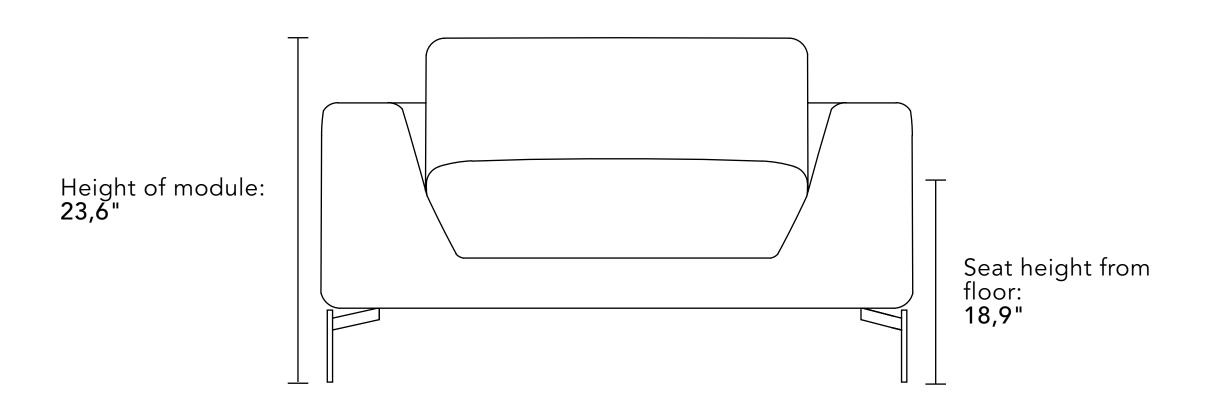
Pizzane by Ricardo Barddal – With simple, well-defined lines that don't compromise on comfort or outstanding ergonomics, it's the ideal model for contemporary living spaces. Multiple size and configuration options, including an armchair version, make this sofa an excellent choice for both residential and corporate environments.

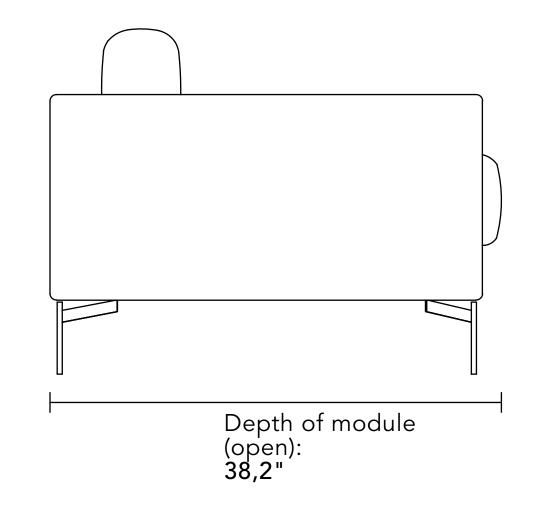
PIZZANE

SOFA

GENERAL MEASUREMENTS

As it is a handcrafted product, variations in the provided measurements may occur. Bell'Arte reserves the right to make modifications to the product without prior notice.





Seat depth	24,0"
Arm height from seat	4,7"
Arm height from floor	23,6"
Leg height	6,3"
Arm width	10,2"

Optional:



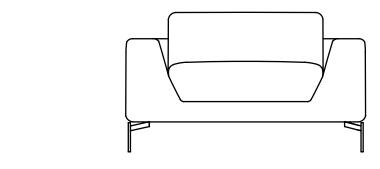
USB

PIZZANE

SOFA

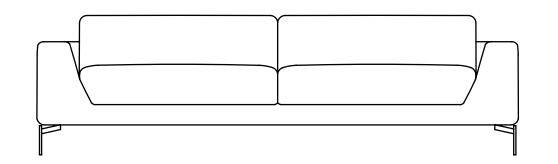
AVAILABLE MODULATIONS

As it is a handcrafted product, variations in the provided measurements may occur. Bell'Arte reserves the right to make modifications to the product without prior notice.



Module – 2 Arms

1 Seat of 29,5" + 2 Arms of 10,2" = 49,9"



Module – 2 Arms

2 Seats of 33.5" + 2 Arms of 10.2" = 87.4"

2 Seats of 37.4" + 2 Arms of 10.2" = 95.3"

2 Seats of 41,3" + 2 Arms of 10,2" = 103,1"

2 Seats of 45,3" + 2 Arms of 10,2" = 111,0"

PIZZANE

SOFA

TECHNICAL INFORMATION

Structure

Certified reforested wood (Eucalyptus Grandis and OSB panels) kiln-dried with controlled humidity.

Structure assembly
Galvanized staples and special adhesive are used at the wood joints to keep the structure firm and sturdy.

Foam

Foams certified according to ISO 9001, produced without CFC.

Comfort system
Braided elastic straps.

Seats

Loose – Soft foam [density 35 kg/m³] and Hiper Flex foam [density 26 kg/m³] upholstered with polyester fiber padding.

Backrests

Fixed – Soft foam [density 26 kg/m³] upholstered with polyester fiber padding.

Loose – Hiper Flex foam [density 26 kg/m³] and Soft foam [density 26 kg/m³] upholstered with polyester fiber padding.

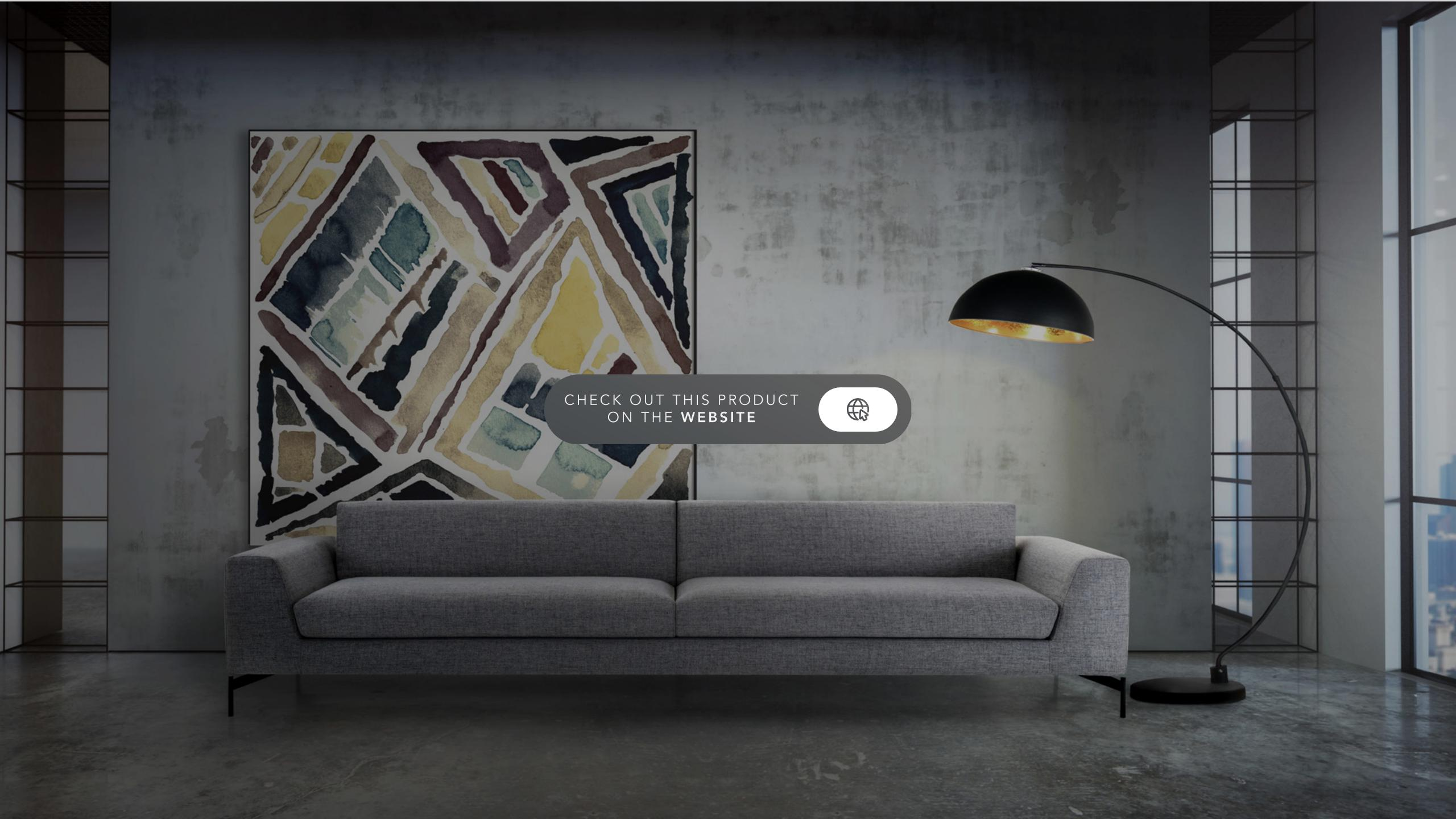
Arms

Fixed – Soft foam [density 26 kg/m³] upholstered with polyester fiber padding.

Legs Galvanized steel – [6,3"] height.

Removable parts Legs.





coleção E X P R E S S Õ E S



BERK SOFA

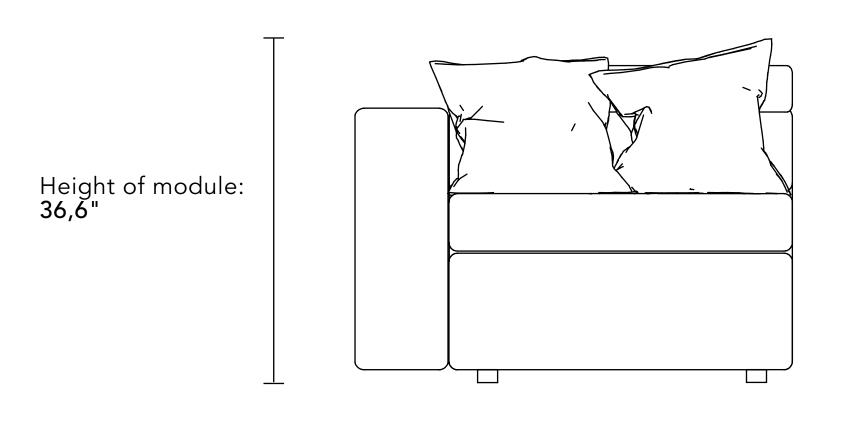


Berk by Ricardo Barddal – The BERK sofa takes its name from the revered eagle trainers of the Kazakh people, who inhabit the cold, unforgiving landscapes of Mongolia. With contemporary, clean—yet sharply defined—lines, the BERK exudes comfort thanks to a thoughtfully engineered ergonomic design and Bell'Arte's exclusive comfort system, which combines retractable seats, backrest mechanisms with adjustable lumbar supports, and siliconized fiber cushions.

BERK SOFA

GENERAL MEASUREMENTS

As it is a handcrafted product, variations in the provided measurements may occur. Bell'Arte reserves the right to make modifications to the product without prior notice.



Seat height from floor: 17,3"

	Į	
l	Depth of module (closed): 46,8"	I

Module height with cushion over bolster	44,9"
Depth of module (open)	68,5"
Seat depth (closed)	16,9"
Seat depth (open)	38,6"
Chaise module depth (closed)	68,5"
Chaise module depth (open)	90,2"
Chaise seat depth (closed)	38,6"
Chaise seat depth (open)	60,2"
Arm height from seat	7,9"
Arm height from floor	25,2"
Leg height	1,2"
Arm width	8,7"

Options:



Sound System



Massage Kit



Voice Command



USB

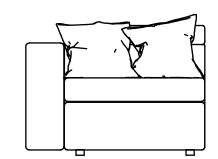


Motor Kit

BERK SOFA

AVAILABLE MODULATIONS

As it is a handcrafted product, variations in the provided measurements may occur. Bell'Arte reserves the right to make modifications to the product without prior notice.



Module – 1 Arm

1 Seat of 31,5" + 1 Arm of 8,7" = 40,2" 1 cushion 19,7" × 19,7" + 1 cushion 23,6" × 23,6"

1 Seat of 35,4" + 1 Arm of 8,7" = 44,1" 1 cushion 19,7" × 19,7" + 1 cushion 23,6" × 23,6"

1 Seat of 39,4" + 1 Arm of 8,7" = 48,0"1 cushion $19,7" \times 19,7" + 1$ cushion $23,6" \times 23,6"$

1 Seat of 43,3" + 1 Arm of 8,7" = 52,0" 1 cushion 19,7" × 19,7" + 2 cushions 23,6" × 23,6"

1 Seat of 47,2" + 1 Arm of 8,7" = 55,9" 1 cushion 19,7" × 19,7" + 2 cushions 23,6" × 23,6"



Module – Armless

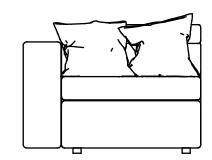
1 Seat of 31,5" 1 cushions 19,7"×19,7" + 1 cushion 23,6"×23,6"

1 Seat of 35,4" 1 cushions 19,7"×19,7" + 1 cushion 23,6"×23,6"

1 Seat of 39,4" 1 cushions 19,7"×19,7" + 1 cushion 23,6"×23,6"

1 Seat of 43,3" 1 cushions 19,7"×19,7" + 2 cushions 23,6"×23,6"

1 Seat of 47,2" 1 cushions 19,7"×19,7" + 2 cushions 23,6"×23,6"



Module – Chaise – 1 Arm

1 Seat of 31,5" + 1 Arm of 8,7" = 40,2" 1 cushion 19,7"×19,7" + 1 cushion 23,6"×23,6"

1 Seat of 35,4" + 1 Arm of 8,7" = 44,1" 1 cushion 19,7"×19,7" + 1 cushion 23,6"×23,6"

1 Seat of 39,4" + 1 Arm of 8,7" = 48,0" 1 cushion 19,7"×19,7" + 1 cushion 23,6"×23,6"

1 Seat of 43,3" + 1 Arm of 8,7" = 52,0" 1 cushion 19,7" × 19,7" + 2 cushions 23,6" × 23,6"

1 Seat of 47,2" + 1 Arm of 8,7" = 55,9"1 cushion $19,7" \times 19,7" + 2$ cushions $23,6" \times 23,6"$

This chaise module has a seam joint at the center of the module. Please confirm with your consultant/representative.

BERK SOFA

TECHNICAL INFORMATION

Structure

Certified reforested wood (Eucalyptus Grandis and OSB panels) kiln-dried with controlled humidity.

Structure assembly
Galvanized staples and special adhesive are used at the wood joints to keep the structure firm and resilient.

Foam

Foams certified according to ISO 9001, produced without CFC.

Comfort system
Braided elastic straps with high-carbon helicoidal springs.

Seats

Fixed – foam [density 28 kg/m³], Soft foam [density 35 kg/m³], and 120g polyester fiber.

Backrests

Fixed – foam [density 28 kg/m³] and 120g polyester fiber.

Arms

Foam [density 28 kg/m³] upholstered with polyester fiber padding.

Legs Wood – [1,2"] height.

Removable parts Arms, seats, backrests, and legs.







MAORI SOFA

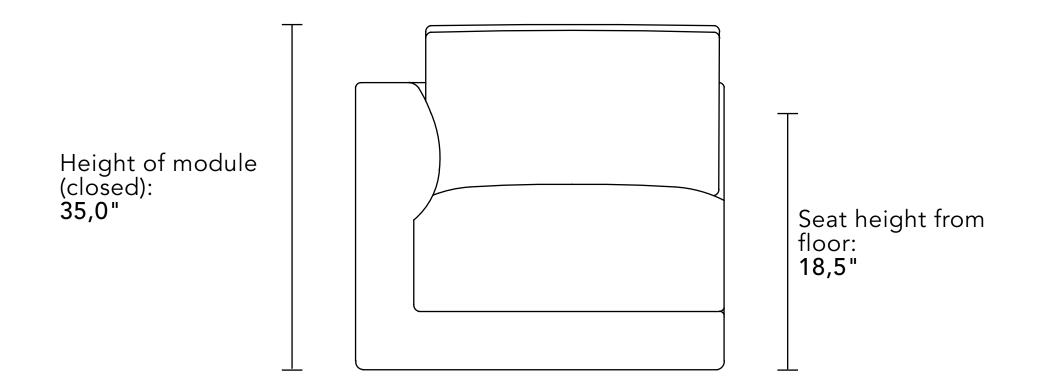


Maori by Ricardo Barddal – Inspired by the hospitality of the Maori people of New Zealand, this sofa embraces the home-living concept, combining the clean look of a living-room sofa with all the comfort and functionality of a home theater sofa. With its modern, sophisticated aesthetic, the model offers both lumbar and head support, which—together with retractable seats and Hiper Flex foam back cushions, exclusive to Bell'Arte—delivers an incredible sense of enveloping comfort.

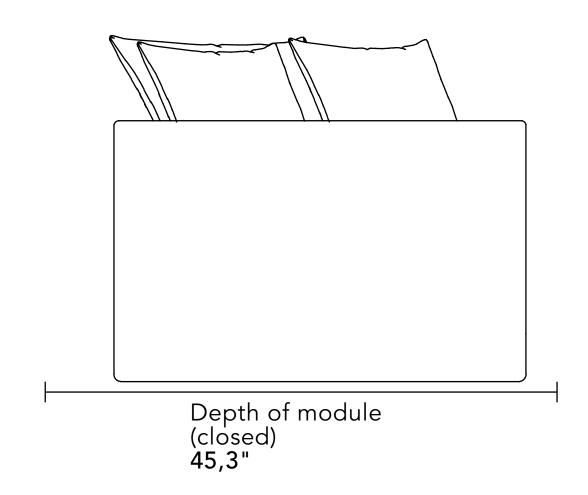
MAORI SOFA

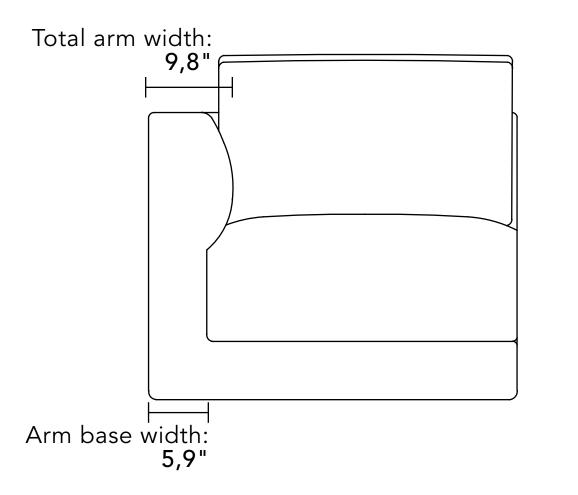
GENERAL MEASUREMENTS

As it is a handcrafted product, variations in the provided measurements may occur. Bell'Arte reserves the right to make modifications to the product without prior notice.



Module height with cushion over bolster	39,4"
Depth of module (open)	61,0"
Seat depth (closed)	26,0"
Seat depth (open)	41,7"
Arm height from seat	10,6"
Arm height from floor	29,1"
Leg height	1,2"
Arm width	9,8"

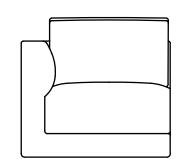




MAORI SOFA

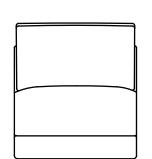
AVAILABLE MODULATIONS

As it is a handcrafted product, variations in the provided measurements may occur. Bell'Arte reserves the right to make modifications to the product without prior notice.



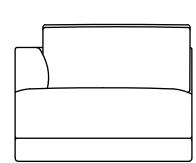
Module – 1 Arm

1 Seat of 31,5" + 1 Arm of 5,9" = 37,4"
1 Seat of 35,4" + 1 Arm of 5,9" = 41,3"
1 Seat of 39,4" + 1 Arm of 5,9" = 45,3"
1 Seat of 43,3" + 1 Arm of 5,9" = 49,2"
1 Seat of 47,2" + 1 Arm of 5,9" = 53,1"
1 Seat of 51,2" + 1 Arm of 5,9" = 57,1"
1 Seat of 55,1" + 1 Arm of 5,9" = 61,0"



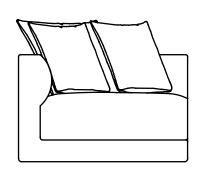
Module – Armless

Modale	7 (1111033
1 Seat	of 31,5"
1 Seat	of 35,4"
1 Seat	of 39,4"
1 Seat	of 43,3"
1 Seat	of 47,2"
1 Seat	of 51,2"
1 Seat	of 55,1"



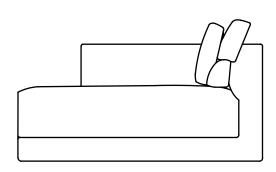
Module – 1 Arm

1 Seat of 39,4" + 1 Arm of 9,8" = 45,3"	ı
1 Seat of 43,3" + 1 Arm of 9,8" = 49,2'	ı
1 Seat of 47,2" + 1 Arm of 9,8" = 53,1	ı
1 Seat of 51,2" + 1 Arm of 9,8" = 57,1'	ı
1 Seat of 55,1" + 1 Arm of 9,8" = 61,0'	



Module – Corner

1 Seat of 39,4" + Backrest of 6,7" = 46,1" 2 cushions 21,7" × 21,7" + 1 cushion 27,6" × 27,6"



Module – Corner + Puff

1 Seat of 68,9" + Puff of 23,6" + Arm of 9,8" = 102,3" 2 cushions 21,7"×21,7" + 1 cushion 27,6"×27,6"

1 Seat of 80,7" + Puff of 23,6" + Arm of 9,8" = 114,1" 2 cushions 19,7"×19,7" + 1 cushion 23,6"×23,6"

Attention: The wide arm extends over the seat, which may affect the final measurements. If you have any questions, please contact your representative or consultant.

Optional features:











MAORI

SOFA

TECHNICAL INFORMATION

Structure

Certified reforested wood (Eucalyptus Grandis and OSB panels) kiln-dried with controlled humidity.

Structure assembly
Galvanized staples and special adhesive are used at the wood joints to keep the structure firm and sturdy.

Foam

Foams certified according to ISO 9001, produced without CFC.

Comfort system
Pocket springs on braided elastic straps with high-carbon helicoidal springs.

Seats

Foam [density 28 kg/m³] upholstered with polyester fiber padding.

Fixed – Soft foam [density 26 kg/m³] upholstered with polyester fiber padding.

Loose – Hiper Flex foam [density 26 kg/m³] and foam [density 20 kg/m³] upholstered with polyester fiber padding.

Arms

Fixed – Soft foam [density 26 kg/m³] upholstered with polyester fiber padding.

Legs Wood – [1,2"] height.

Removable parts Seats and legs.









Yak by Ricardo Barddal – The Yak sofa, named after the Eskimo term, draws its inspiration from the form of igloos, the traditional dwellings of the Inupyak people who inhabit the Arctic's frigid expanse. Its rounded, organic lines are a strong trend in contemporary décor, as the absence of right angles helps create more fluid environments. On top of that, the piece offers a variety of configurations, including an expansive, cozy, and comfortable circular chaise, as well as curved and straight modules in different dimensions. A new bed-style version is also available in the Metamorphosis Collection.

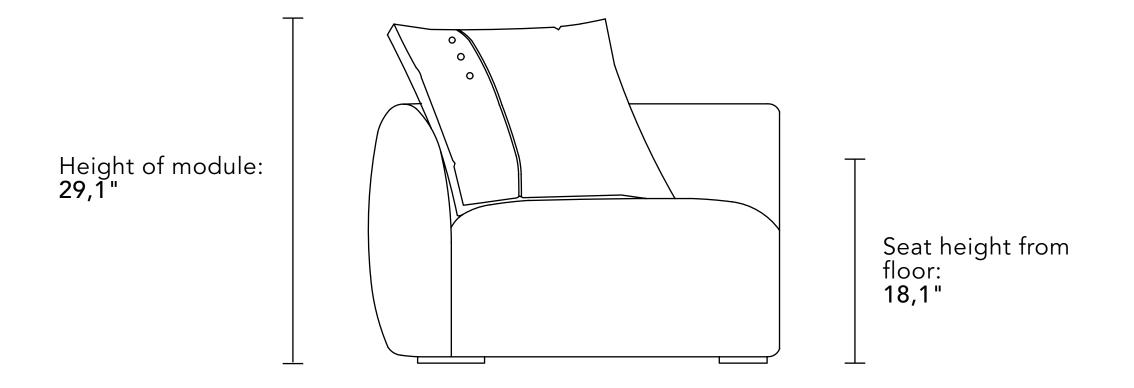
SIGNED BY RICARDO BARDDAL

GENERAL MEASUREMENTS

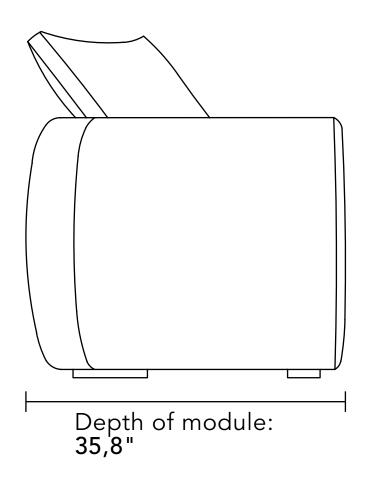
Arm width

As it is a handcrafted product, variations in the provided measurements may occur. Bell'Arte reserves the right to make modifications to the product without prior notice.

10,6"

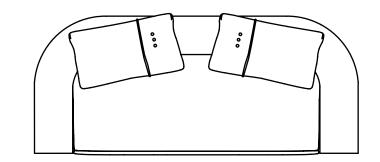


Seat depth	25,2"
Chaise module depth	67,7"
Chaise seat depth	56,7"
Arm height from seat	11,0"
Arm height from floor	29,1"
Leg height	1,2"



AVAILABLE MODULATIONS

As it is a handcrafted product, variations in the provided measurements may occur. Bell'Arte reserves the right to make modifications to the product without prior notice.



Module – 2 Arms

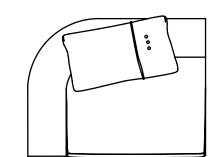
1 Seat of 63,0" + 2 Arms of 10,6" = 84,3" 1 cushion with detail 27,6"×27,6"

1 Seat of 70,9" + 2 Arms of 10,6" = 92,1" 1 cushion with detail 27,6"×27,6"

1 Seat of 78,7" + 2 Arms of 10,6" = 100,0" 2 cushions with detail 27,6" × 27,6" + 2 cushions 23,6" × 23,6"

1 Seat of 86,6" + 2 Arms of 10,6" = 107,9" 2 cushions with detail 27,6" × 27,6" + 2 cushions 23,6" × 23,6"

1 Seat of 94,5" + 2 Arms of 10,6" = 115,7" 2 cushions with detail 27,6" × 27,6" + 2 cushions 23,6" × 23,6"



Module – 1 Arm

1 Seat of 31.5" + 1 Arm of 10.6" = 42.1" 1 cushion with detail 27.6"×27.6"

1 Seat of 35.4" + 1 Arm of 10.6" = 46.1" 1 cushion with detail 27.6" × 27.6"

1 Seat of 39.4" + 1 Arm of 10.6" = 50.0" 1 cushion with detail 27.6" × 27.6" + 1 cushion 23.6" × 23.6"

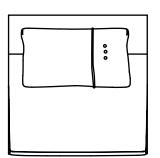
1 Seat of 43.3" + 1 Arm of 10.6" = 54.0" 1 cushion with detail 27.6" × 27.6" + 1 cushion 23.6" × 23.6"

1 Seat of 47.2" + 1 Arm of 10.6" = 58.0" 1 cushion with detail 27.6" × 27.6" + 1 cushion 23.6" × 23.6"

1 Seat of 51.2" + 1 Arm of 10.6" = 62.0" 1 cushion with detail 27.6" × 27.6" + 1 cushion 23.6" × 23.6"

1 Seat of 55.1" + 1 Arm of 10.6" = 66.0" 1 cushion with detail 27.6" $\times 27.6$ " + 1 cushion 23.6" $\times 23.6$ "

1 Seat of 59.1" + 1 Arm of 10.6" = 69.7"
1 cushion with detail 27.6" $\times 27.6$ " + 1 cushion 23.6" $\times 23.6$ "



Module – Armless

1 Seat of 31.5" 1 cushion 23.6"×23.6"

1 Seat of 35.4" 1 cushion 23.6" × 23.6"

1 Seat of 39.4" 2 cushions 23.6" × 23.6"

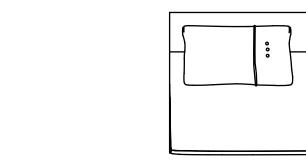
1 Seat of 43.3" 2 cushions 23.6" × 23.6"

1 Seat of 47.2" 2 cushions 23.6" × 23.6"

1 Seat of 51.2" 2 cushions 23.6" × 23.6"

1 Seat of 55.1" 2 cushions 23.6" × 23.6"

1 Seat of 59.1" 2 cushions 23.6" × 23.6"



Module – Armless + Puff

1 Seat of 31.5" + Puff of 23.6" = 55.1" 1 cushion 23.6" × 23.6"

1 Seat of 35.4" + Puff of 23.6" = 59.1" 1 cushion 23.6" × 23.6"

1 Seat of 39.4" + Puff of 23.6" = 63.0" 2 cushions 23.6" × 23.6"

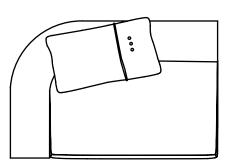
1 Seat of 43.3" + Puff of 23.6" = 67.0" 2 cushions 23.6" × 23.6"

1 Seat of 47.2" + Puff of 23.6" = 70.9" 2 cushions 23.6" × 23.6"

1 Seat of 51.2" + Puff of 23.6" = 74.8" 2 cushions 23.6" × 23.6"

1 Seat of 55.1" + Puff of 23.6" = 78.7" 2 cushions 23.6" × 23.6"

1 Seat of 59.1" + Puff of 23.6" = 82.7" 2 cushions 23.6" × 23.6"



Module – Corner

1 Seat of 39.4" + 1 Backrest of 10.6" = 50.0" 1 cushion with detail 27.6" × 27.6" + 1 cushion 23.6" × 23.6"

1 Seat of 43.3" + 1 Backrest of 10.6" = 53.9" 1 cushion with detail 27.6" × 27.6" + 1 cushion 23.6" × 23.6"

1 Seat of 47.2" + 1 Backrest of 10.6" = 57.9" 1 cushion with detail 27.6" × 27.6" + 1 cushion 23.6" × 23.6"

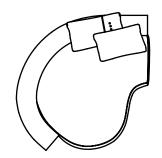
1 Seat of 51.2" + 1 Backrest of 10.6" = 61.8" 1 cushion with detail 27.6" × 27.6" + 1 cushion 23.6" × 23.6"

1 Seat of 55.1" + 1 Backrest of 10.6" = 65.8" 1 cushion with detail 27.6" × 27.6" + 1 cushion 23.6" × 23.6"

1 Seat of 59.1" + 1 Backrest of 10.6" = 69.7" 1 cushion with detail 27.6" × 27.6" + 1 cushion 23.6" × 23.6"

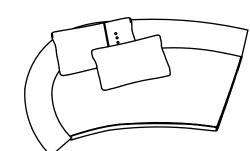
AVAILABLE MODULATIONS

As it is a handcrafted product, variations in the provided measurements may occur. Bell'Arte reserves the right to make modifications to the product without prior notice.



Module – Round Chaise

Width 66.9" x Depth 67.7" x Height 29.1" cushions with detail 27.6" × 27.6" + 1 cushion 23.6" × 23.6"

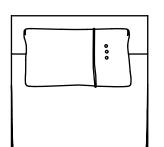


Module - Curved - 1 Arm

1 Seat of 33.5" 1 cushion with detail 27.6" × 27.6" + 1 cushion 23.6" × 23.6"

1 Seat of 41.3" 1 cushion with detail 27.6" × 27.6" + 1 cushion 23.6" × 23.6"

1 Seat of 49.2" 1 cushion with detail 27.6" × 27.6" + 1 cushion 23.6" × 23.6"



Module – Armless

1 Seat of 31.5" 1 cushion 23.6"×23.6"

> 1 Seat of 35.4" 1 cushion 23.6"×23.6"

1 Seat of 39.4" 2 cushions 23.6" × 23.6"

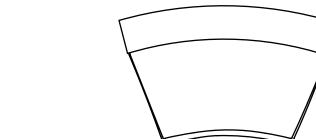
1 Seat of 43.3" 2 cushions 23.6" × 23.6"

1 Seat of 47.2" 2 cushions 23.6" × 23.6"

1 Seat of 51.2" 2 cushions 23.6" × 23.6"

1 Seat of 55.1" 2 cushions 23.6" × 23.6"

1 Seat of 59.1" 2 cushions 23.6" × 23.6"

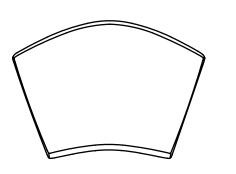


Module – Curved – Armless

1 Seat of 33,5" 2 cushions 23,6"×23,6"


1 Seat of 41,3" 2 cushions 23,6"×23,6"

1 Seat of 49,2" 2 cushions 23,6"×23,6"



Module - Curved Puff

Width 47,6" × Depth 34,3" × Height 18,1"



Module – Straight Puff

Width 39,4" × Depth 34,3" × Height 18,1"

Modules with top view

TECHNICAL INFORMATION

Structure

Certified reforested wood (Eucalyptus Grandis and OSB panels) kiln-dried with controlled humidity.

Structure assembly
Galvanized staples and special adhesive are used at the wood joints to keep the structure firm and sturdy.

Foam

Foams certified according to ISO 9001, produced without CFC.

Comfort system
Braided elastic straps with high-carbon helicoidal springs.

Seats

Foam [density 28 kg/m³] and Soft foam [density 26 kg/m³] upholstered with polyester fiber padding.

Backrests

Fixed – Soft foam [density 26 kg/m³] upholstered with polyester fiber padding.

Loose – decorative silicone-fiber cushions.

Arms

Fixed – foam [density 26 kg/m³] upholstered with polyester fiber padding.

Legs Wood – [1.2"] height.

Removable parts Seats and legs.





bellarte[®]



EVANS SOFA BED

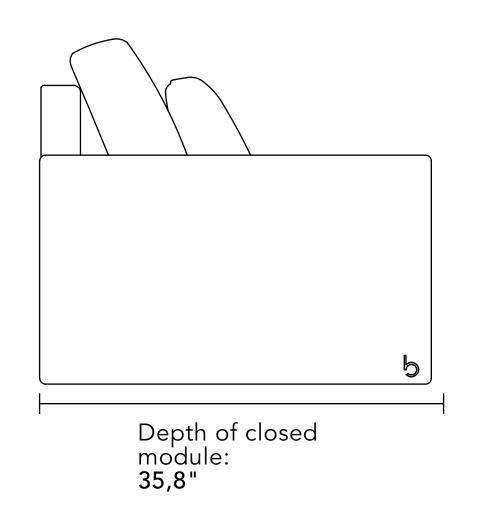


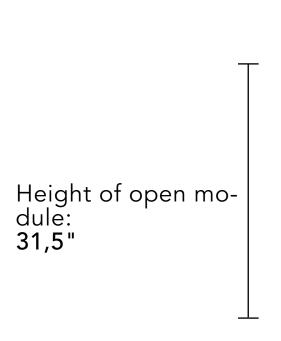
Evans by Studio Bell'Arte – The Evans features a unique mechanism that transforms the seat into a comfortable bed. When opened, the seat's inner surface becomes a D-33 foam mattress topped with beautifully embroidered jacquard, and the backrest—complete with decorative stitching—turns into a stylish headboard. The kidney-shaped cushions with detailed topstitching and the piped edges on the arms add an extra touch of charm to this design.

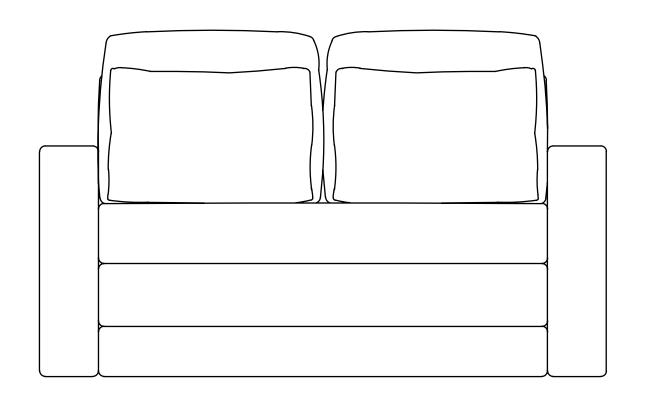
EVANS SOFA BED

GENERAL MEASUREMENTS

As it is a handcrafted product, variations in the provided measurements may occur. Bell'Arte reserves the right to make modifications to the product without prior notice.







Seat height from floor: 18,1"

Closed module height	35,8"
Closed module depth	41,3"
Open module depth	78,7"
Closed seat depth	18,1"
Open seat depth	74,4"
Arm height from seat	5,9"
Arm height from floor	24,0"
Leg height	1,2"
Arm width	6,3"

Optional features:



USE

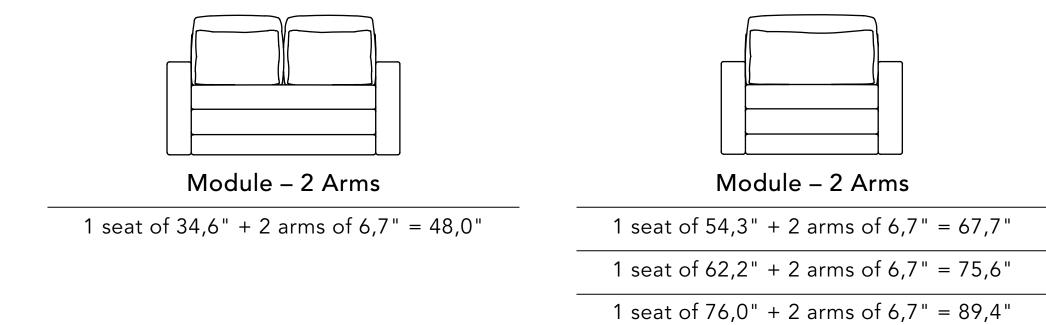


Sound System

EVANS SOFA BED

AVAILABLE MODULATIONS

As it is a handcrafted product, variations in the provided measurements may occur. Bell'Arte reserves the right to make modifications to the product without prior notice.



EVANS SOFA BED

TECHNICAL INFORMATION

Structure Certified reforested wood (Eucalyptus Grandis and OSB panels), kiln-dried with controlled humidity.

Structure assembly
Galvanized staples and special adhesive are used at the wood joints to keep the structure firm and durable.

Foam

Foams certified to ISO 9001, produced without CFC.

Comfort system Foam.

Seats
Soft foam [density 26 kg/m³], foam [density 28 kg/m³], and foam
[density 33 kg/m³], upholstered with polyester fiber padding.

Backrests

Loose – decorative silicone-fiber cushions.


Arms

Foam [density 28 kg/m³], upholstered with polyester fiber padding.

Legs Wood – [1,2"] height.

Removable parts Arms and legs.







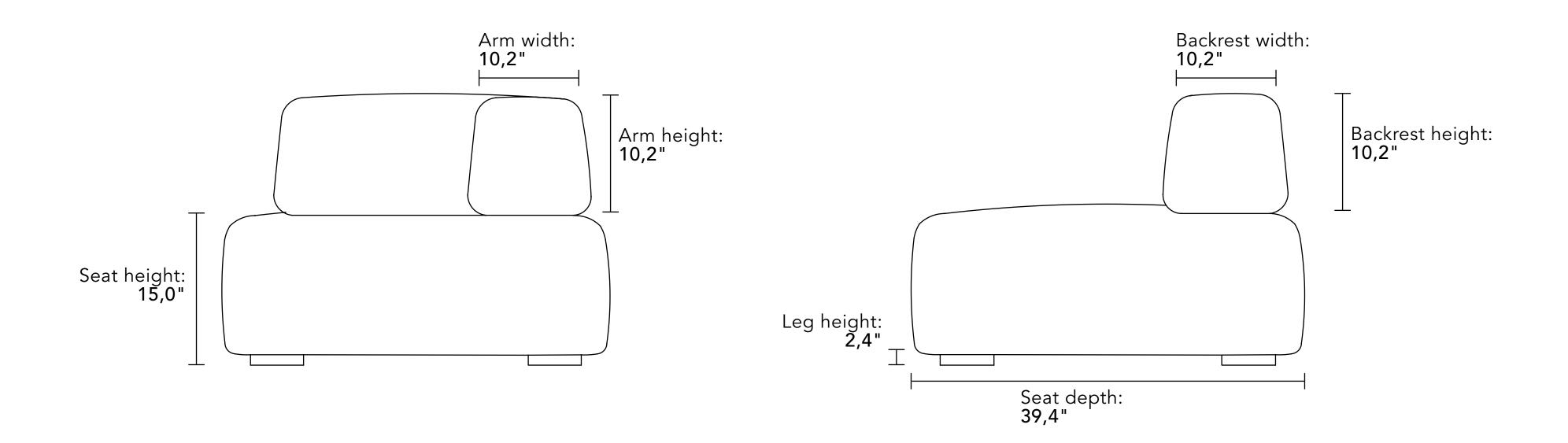


Lençóis Maranhenses by Léo Apter – In the world's only desert dotted with thousands of freshwater lagoons, the Lençóis Maranhenses are simply breathtaking. The lagoon waters are sweet and crystalline, and the dunes shift with the wind in a magical dance. Inspired by the movement of these dunes, designer Léo Apter created the Lençóis Maranhenses sofa. Its block-style seats and adjustable backrests let you assemble thousands of different compositions from just a few pieces. The sofa features elegant embroidery on the seats, decorative stitching on the backrests, and matching embroidered cushions, and is available both slip-covered and fully upholstered.

SIGNED BY LÉO APTER


GENERAL MEASUREMENTS

As it is a handcrafted product, variations in the provided measurements may occur. Bell'Arte reserves the right to make modifications to the product without prior notice.




AVAILABLE MODULATIONS

As it is a handcrafted product, variations in the provided measurements may occur. Bell'Arte reserves the right to make modifications to the product without prior notice.




Module – Puff

Width 63.0" x Depth 39.4" x Height 15.0"
Width 66.9" x Depth 39.4" x Height 15.0"
Width 70.9" x Depth 39.4" x Height 15.0"
Width 74.8" x Depth 39.4" x Height 15.0"
Width 78.7" x Depth 39.4" x Height 15.0"
Width 82.7" x Depth 39.4" x Height 15.0"
Width 86.6" x Depth 39.4" x Height 15.0"
Width 90.6" x Depth 39.4" x Height 15.0"
Width 94.5" x Depth 39.4" x Height 15.0"



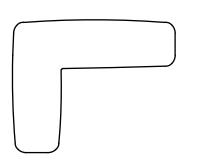
Module – Puff Chaise

Width	63.0"	×	Depth	61.0"	×	Height 15.0"
Width	66.9"	×	Depth	61.0"	×	Height 15.0"
Width	70.9"	×	Depth	61.0"	×	Height 15.0"
Width	74.8"	×	Depth	61.0"	×	Height 15.0"
Width	78.7"	×	Depth	61.0"	×	Height 15.0"
Width	82.7"	×	Depth	61.0"	×	Height 15.0"
Width	86.6"	×	Depth	61.0"	×	Height 15.0"
Width	90.6"	×	Depth	61.0"	×	Height 15.0"
Width	94.5"	×	Depth	61.0"	×	Height 15.0"



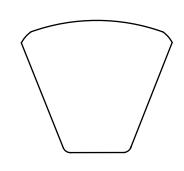
Module – Straight Backrest

Width 27.6" × Depth 10.2" × Height 10.2	<u>'</u> "
Width 31.5" × Depth 10.2" × Height 10.2	2"
Width 35.4" × Depth 10.2" × Height 10.2	<u> </u>
Width 39.4" × Depth 10.2" × Height 10.2	<u> </u>
Width 43.3" × Depth 10.2" × Height 10.2	<u>'</u> "
Width 47.2" × Depth 10.2" × Height 10.2	<u> </u>



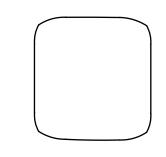
Module – L-Shaped Backrest

Width 27.6" × Depth 31.5" × Height 10.2"
Width 31.5" × Depth 31.5" × Height 10.2"
Width 35.4" × Depth 31.5" × Height 10.2"
Width 39.4" × Depth 31.5" × Height 10.2"
Width 43.3" × Depth 31.5" × Height 10.2"
Width 47.2" × Depth 31.5" × Height 10.2"



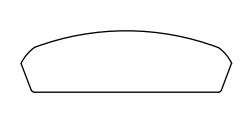
Module – 45° Corner Puff

Width 40.9" × Depth 37.0" × Height 15.0"




Module – 90° Corner Puff

Width 39,4" × Depth 39,4" × Height 15,0"



Module – 45° Corner Backrest

Width 31,5" × Depth 10,2" × Height 10,2"



Module – Cushion

Width 19,7" × Depth 19,7"

Width 23,6" × Depth 23,6"

Modules with top view



AVAILABLE MODULATIONS

As it is a handcrafted product, variations in the provided measurements may occur. Bell'Arte reserves the right to make modifications to the product without prior notice.

Module – Pillow

Width 19.7" × Depth 19.7"

Width 23.6" × Depth 23.6"

Modules with front view

TECHNICAL INFORMATION

Structure

Certified reforested wood (Eucalyptus Grandis and OSB panels), kiln-dried with controlled humidity.

Structure assembly
Galvanized staples and special adhesive are used at wood joints to keep the structure firm and durable.

Foam

Foams certified to ISO 9001, produced without CFC.

Comfort system
Braided elastic straps with high-carbon helicoidal springs.

Seats

Fixed – foam [density 28 kg/m³] and Soft foam [density 35 kg/m³], upholstered with polyester fiber padding.

Backrests Loose – foam [density 28 kg/m³] and Soft foam [density 20 kg/m³], upholstered with polyester fiber padding.

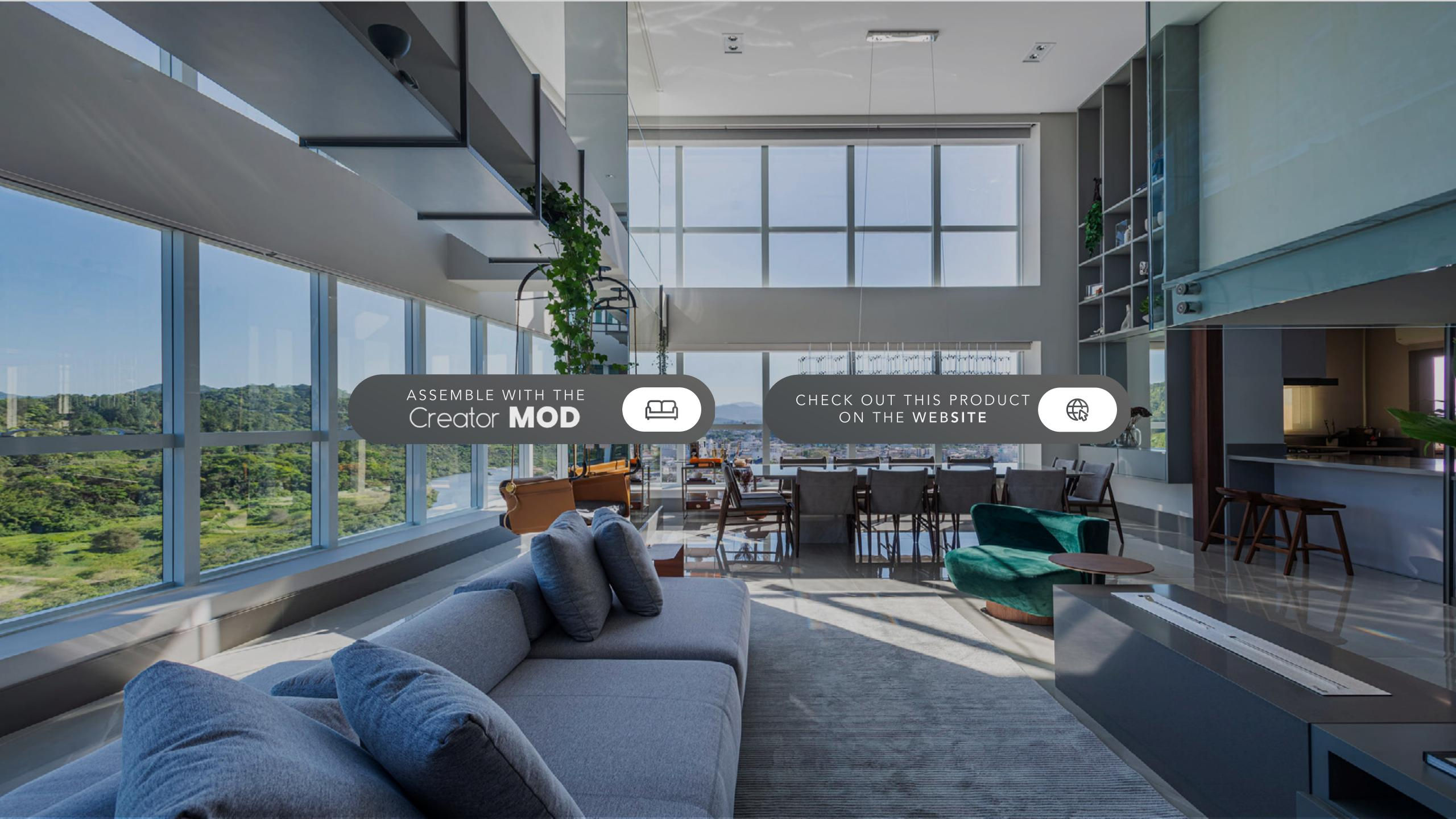
Arms

Loose – foam [density 28 kg/m³] and Soft foam [density 20 kg/m³], upholstered with polyester fiber padding.

Legs Wood – [2.8"] height.

Removable parts Seats, arms/backrest, and base.





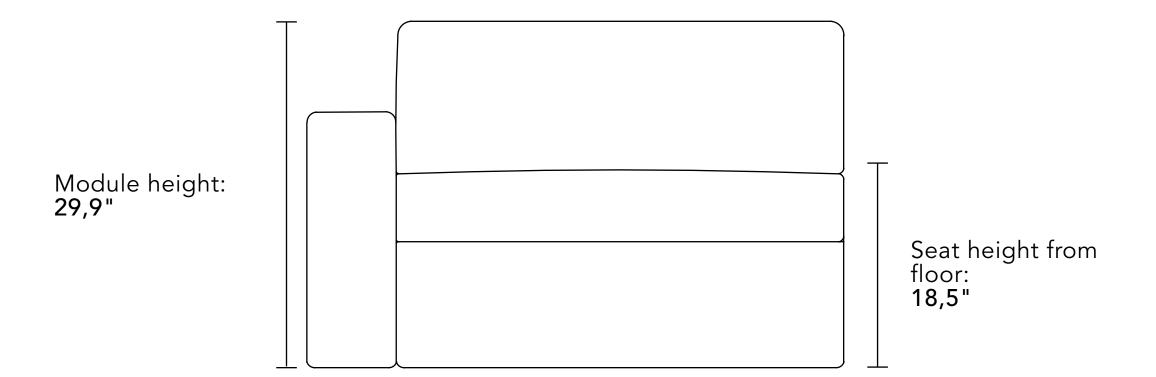




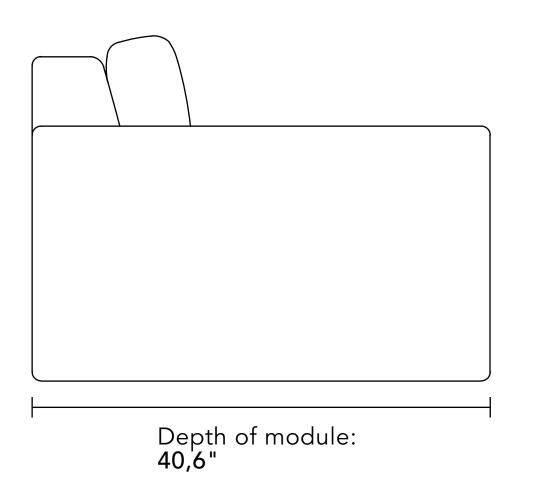
Mir by Studio Bell'Arte – The simplicity of its carefully proportioned geometry allows this model to integrate effortlessly and unobtrusively into any setting. Its one-of-a-kind ergonomics and comfort stem from a meticulous blend of foams, fibers, and multiple comfort systems found only in an authentic Bell'Arte sofa. With a wide range of modular options, Mir lets you create countless configurations for modern and contemporary living spaces.

GENERAL MEASUREMENTS

As it is a handcrafted product, variations in the provided measurements may occur. Bell'Arte reserves the right to make modifications to the product without prior notice.



Seat depth	29,9"
Arm height from seat	5,1"
Arm height from floor	23,6"
Leg height	1,2"
Arm width	7,9"/9,8"



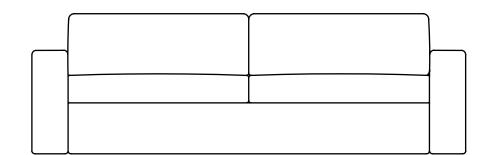
Optional features:

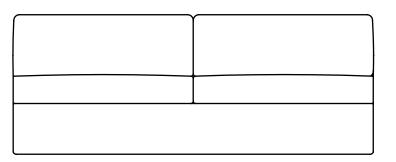




AVAILABLE MODULATIONS

As it is a handcrafted product, variations in the provided measurements may occur. Bell'Arte reserves the right to make modifications to the product without prior notice.

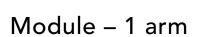






Module – 2 arms

2 seats of 31,5" + 2 arms of 7,9" = 78,7"
2 seats of 35,4" + 2 arms of 7,9" = 86,6"
2 seats of 39,4" + 2 arms of 7,9" = 94,5"
2 seats of $43,3" + 2$ arms of $7,9" = 102,4"$
2 seats of 47,2" + 2 arms of 7,9" = 110,2"



2 seats of 31,5" + 1 arm of $7,9$ " = $70,9$ "
2 seats of 35,4" + 1 arm of 7,9" = 78,7"
2 seats of 39,4" + 1 arm of 7,9" = 86,6"
2 seats of 43,3" + 1 arm of 7,9" = 94,5"
2 seats of 47,2" + 1 arm of 7,9" = 102,4"

Module – Armless with 2 seats

2 seats of 31,5" = 63,0"
2 seats of 35,4" = 70,9"
2 seats of 39,4" = 78,7"
2 seats of 43,3" = 86,6"
2 coats of 47 2" - 94 5"

Module – 1 arm

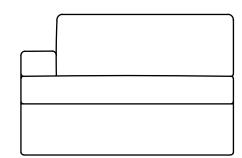
1 seat of 31,5" + 1 arm of 7,9" = 39,4"
1 seat of 35,4" + 1 arm of 7,9" = 43,3"
1 seat of 39,4" + 1 arm of 7,9" = 47,2"
1 seat of 43,3" + 1 arm of 7,9" = 51,2"
1 seat of 47,2" + 1 arm of 7,9" = 55,1"

1	seat of 31,5"
1	seat of 35,4"
1	seat of 39,4"

Module – Armless

			•
1 :	seat	of 4	3,3'

1 seat of 47,2"



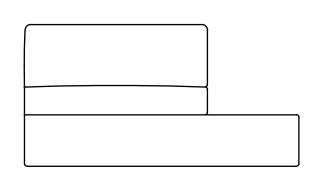
Module – 1 arm

1 seat of 39,4" + 1 arm of 7,9" = 47,2"
1 seat of 43,3" + 1 arm of 7,9" = 51,2"
1 seat of 47,2" + 1 arm of 7,9" = 55,1"



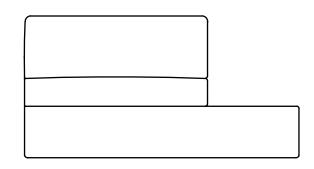
Module – Armless with inset

1 seat of 31,5" with inset $19,7$ " = 51,3	2"
1 seat of 35,4" with inset 19,7" = 55,	1"
1 seat of 39,4" with inset 19,7" = 59,	1"
1 seat of 43,3" with inset 19,7" = 63,0	0"
1 seat of 47,2" with inset 19,7" = 66,9	9"



Module – Armless with inset and puff

1 seat of 31,5" with inset 19,7" and puff of 15,7" = 66,9"
1 seat of 35,4" with inset 19,7" and puff of 15,7" = 70,9"
1 seat of 39,4" with inset 19,7" and puff of 15,7" = 74,8"
1 seat of 43,3" with inset 19,7" and puff of 15,7" = 78,7"
1 seat of 47,2" with inset 19,7" and puff of 15,7" = 82,7"

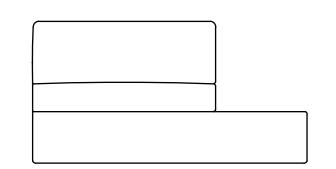


Module - Armless + inset with marble

1 seat of 31,5" with inset 19,7" = 51,2"	
1 seat of 35,4" with inset 19,7" = 55,1"	
1 seat of 39,4" with inset 19,7" = 59,1"	
1 seat of 43,3" with inset 19,7" = 63,0"	
1 seat of 47,2" with inset 19,7" = 66,9"	

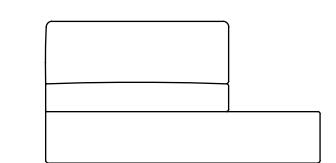
AVAILABLE MODULATIONS

As it is a handcrafted product, variations in the provided measurements may occur. Bell'Arte reserves the right to make modifications to the product without prior notice.



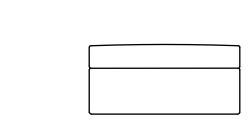
Module – Armless with puff and marble inset

1 se	eat of	31,5"	with	inset	19,7"	and	puff (of 15,7	" =	66,9"
1 se	eat of	35,4"	with	inset	19,7"	and	puff o	of 15,7	·" =	70,9"
1 se	eat of	39,4"	with	inset	19,7"	and	puff (of 15,7	" =	74,8"
1 se	eat of	43,3"	with	inset	19,7"	and	puff (of 15,7	" =	78,7"
1 se	eat of	47,2"	with	inset	19,7"	and	puff o	of 15,7	=	82,7"



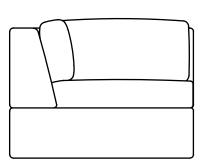
Module – Armless with Puff

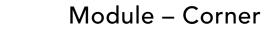
1 seat of 31,5" with puff of 15,7" = 47,2"
1 seat of 35,4" with puff of 15,7" = 51,2"
1 seat of 39,4" with puff of 15,7" = 55,1"
1 seat of 43,3" with puff of 15,7" = 59,1"
1 seat of 47,2" with puff of 15,7" = 63,0"



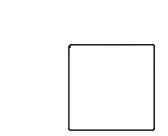
Module – Puff

Width 31,5" × Depth 40,2" × Height 18,5"
Width 35,4" × Depth 40,2" × Height 18,5"
Width 39,4" × Depth 40,2" × Height 18,5"
Width 43,3" × Depth 40,2" × Height 18,5"
Width 47,2" × Depth 40,2" × Height 18,5"









Module – Puff

Width 18,5" × Depth 38,2" × Height 5,9"

TECHNICAL INFORMATION

Structure

Certified reforested wood (Eucalyptus Grandis and OSB panels), kiln-dried with controlled humidity.

Structure assembly
Galvanized staples and special adhesive are used at the wood joints to keep the structure firm and durable.

Foam

Foams certified to ISO 9001, produced without CFC.

Comfort system
Braided elastic straps with high-carbon helicoidal springs.

Seats

Loose – Soft foam [density 26 kg/m³] and Soft foam [density 35 kg/m³] upholstered with polyester fiber batting.

Backrests

Fixed – Soft foam [density 26 kg/m³] upholstered with polyester fiber batting.

Loose – Hiper Flex foam [density 26 kg/m³] and Soft foam [density 20 kg/m³] upholstered with polyester fiber batting.

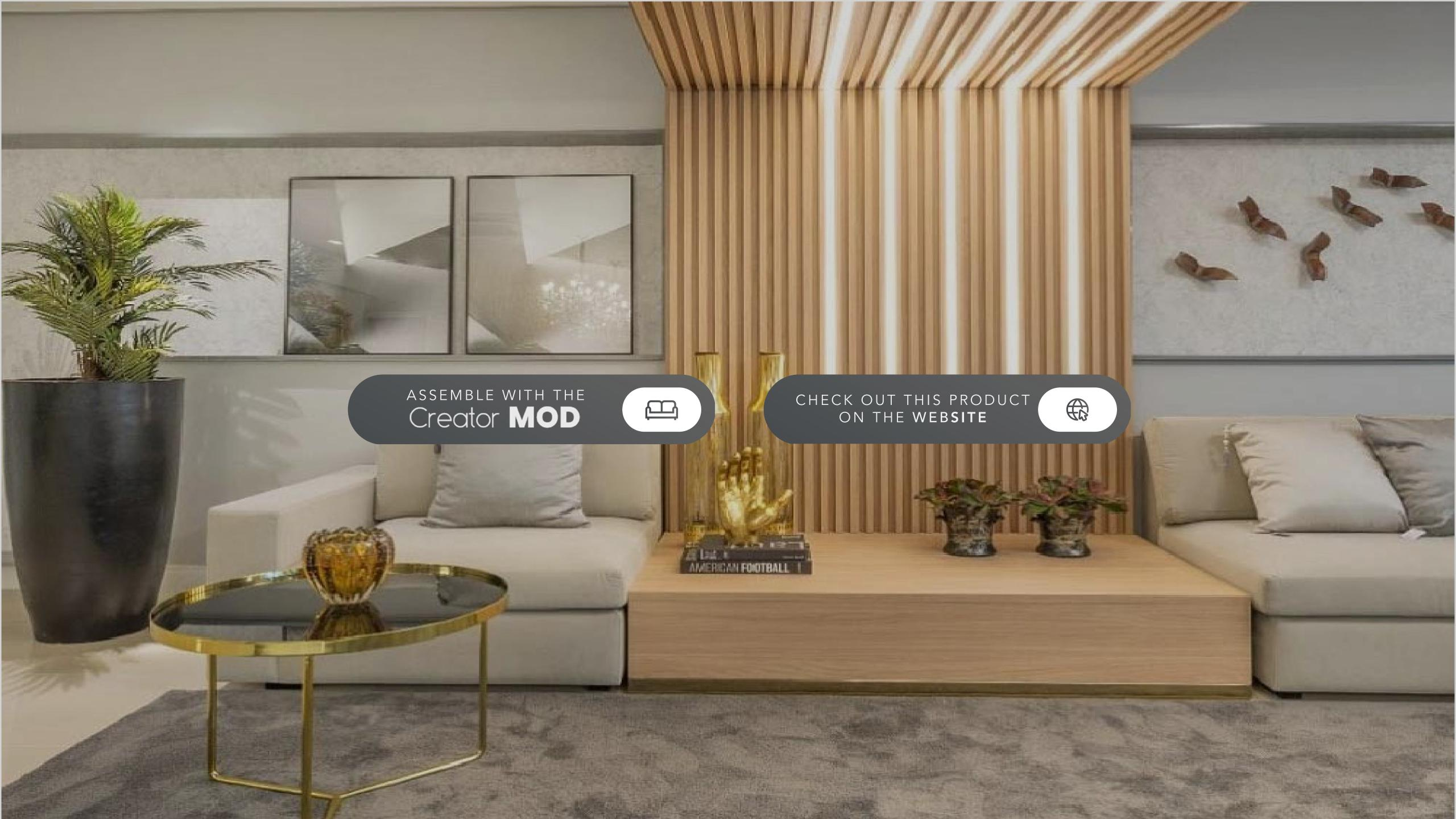
Arms

Fixed – foam [density 28 kg/m³] upholstered with polyester fiber batting.

Legs Wood – [1,2"] height.

Removable parts
Backrests, seats, arms and legs.







MULLINS SOFA

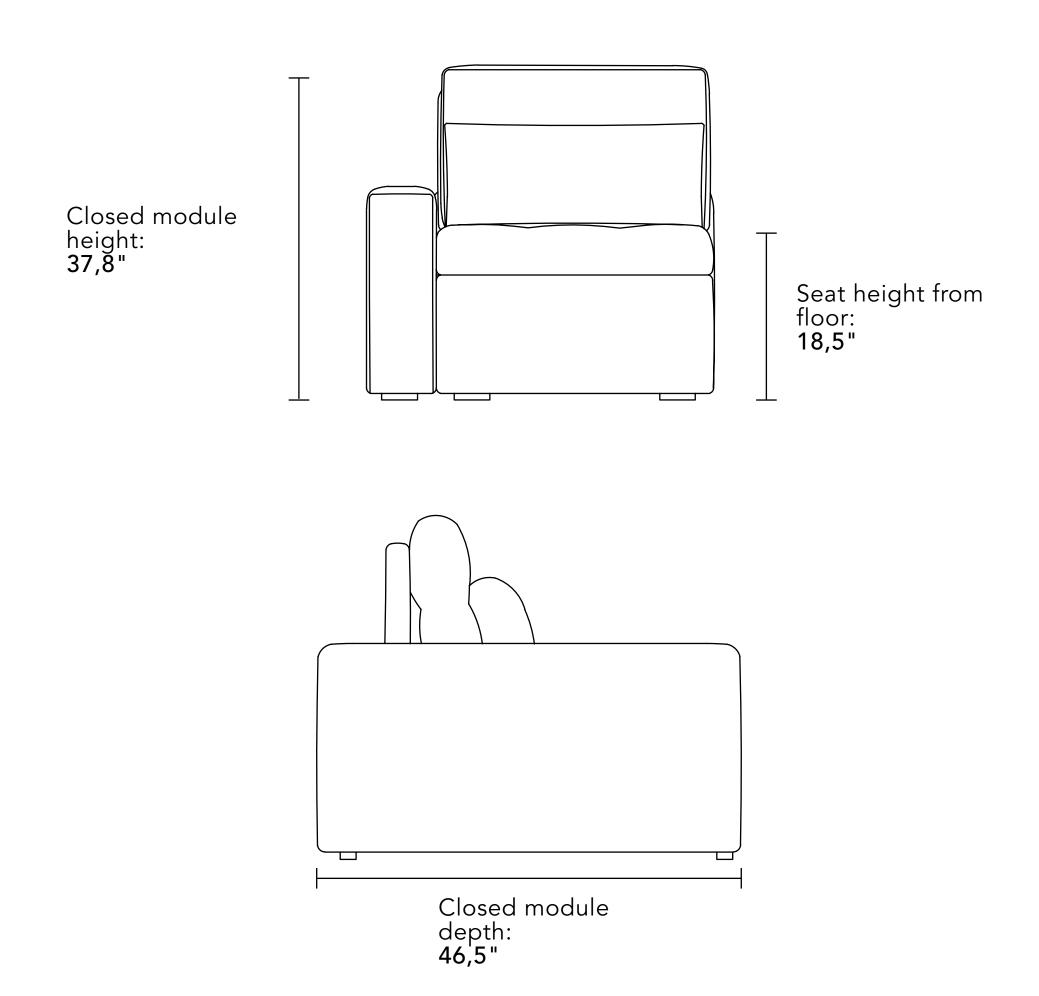


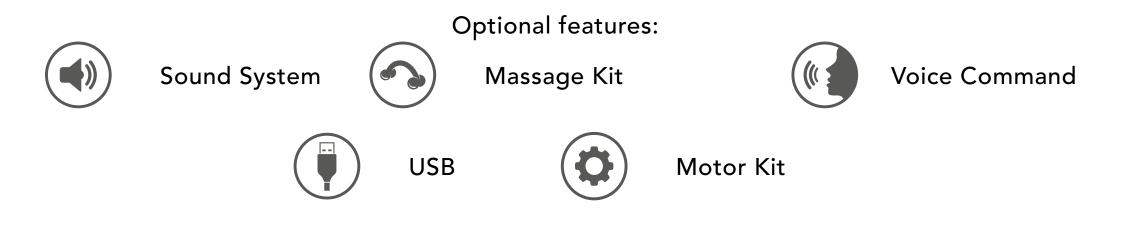
Mullins by Studio Bell'Arte – Mullins Beach in the Caribbean is the true embodiment of a tropical paradise. With its warm waters and white sands, it offers visitors a unique sense of well-being and tranquility. To bring that feeling into everyday life, Bell'Arte created the Mullins sofa. Its comfort system features exclusive HR foam and is designed to integrate a touch-control system for even greater convenience and ease.

MULLINS SOFA

GENERAL MEASUREMENTS

As it is a handcrafted product, variations in the provided measurements may occur. Bell'Arte reserves the right to make modifications to the product without prior notice.





Open module height	32,3"
Open module depth	68,1"
Closed module depth	46,5"
Open seat depth	19,6"
Closed seat depth	34,6"
Open chaise module depth	89,8"
Closed chaise module depth	68,1"
Open chaise seat depth	81,1"
Closed chaise seat depth	59,4"
Arm height from seat	3,1"
Leg height	0,8"
Arm width	7,9" / 9,8"

MULLINS SOFA

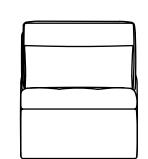
AVAILABLE MODULATIONS

As it is a handcrafted product, variations in the provided measurements may occur. Bell'Arte reserves the right to make modifications to the product without prior notice.



Module – 1 arm

1 seat of 31,5" + 1 arm of 7,9" = 39,4"
1 seat of 35,4" + 1 arm of 7,9" = 43,3"
1 seat of 39,4" + 1 arm of 7,9" = 47,2"
1 seat of 43,3" + 1 arm of 7,9" = 51,2"
1 seat of 47,2" + 1 arm of 7,9" = 55,1"



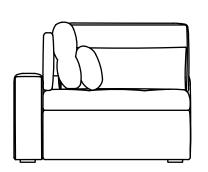
Module – Armless

1 seat of 31,5"
1 seat of 35,4"
1 seat of 39,4"
1 seat of 43,3"
1 seat of 47,2"



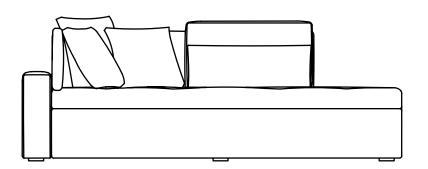
Module – Chaise

THE GIANTS CHANGE
1 seat of 31,5" + 1 arm of 7,9" = 39,4"
1 seat of 35,4" + 1 arm of 7,9" = 43,3"
1 seat of 39,4" + 1 arm of 7,9" = 47,2"
1 seat of 43,3" + 1 arm of 7,9" = 51,2"
1 seat of 47,2" + 1 arm of 7,9" = 55,1"



Module – Corner

Width 48,0" × Depth 48,0" × Height 37,8"



Module – Chaise Puff

1 seat of 68,9" with puff of 23,6" + arm of 9,8" = 102,4" 1 cushion 21,7"×21,7" + 1 cushion 27,6"×27,6"

1 seat of 80,7" with puff of 23,6" + arm of 9,8" = 114,2" 1 cushion 21,7"×21,7" + 1 cushion 27,6"×27,6"

MULLINS SOFA

TECHNICAL INFORMATION

Structure Certified reforested wood (Eucalyptus Grandis and OSB panels), kiln-dried with controlled humidity.

Structure Assembly
Galvanized staples and special adhesive are used at the wood joints to keep the structure firm and durable.

Foam

Foams certified to ISO 9001, produced without CFC.

Comfort System
Braided elastic straps with high-carbon helicoidal springs.

Seats

HR foam [density 45 kg/m³] upholstered with polyester fiber batting.

Backrests Loose – decorative silicone-fiber cushions.

Arms

Foam [density 28 kg/m³] upholstered with polyester fiber batting.

Legs Wood – [0,8"] height.

Removable Parts
Seats, arms/backrests, and legs.







VALENTINO SOFA

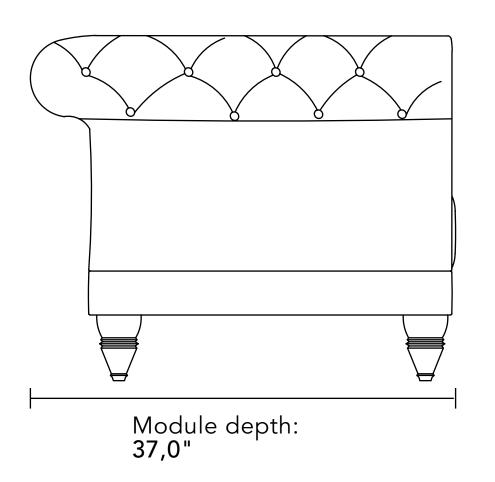


Valentino by Studio Bell'Arte – With an elegant, distinctive look, Bell'Arte revisits the purest essence of classic style in the Valentino sofa. The impeccable charm and craftsmanship of its genuine capitonné backrest demand the savoir-faire of Bell'Arte's skilled artisans.

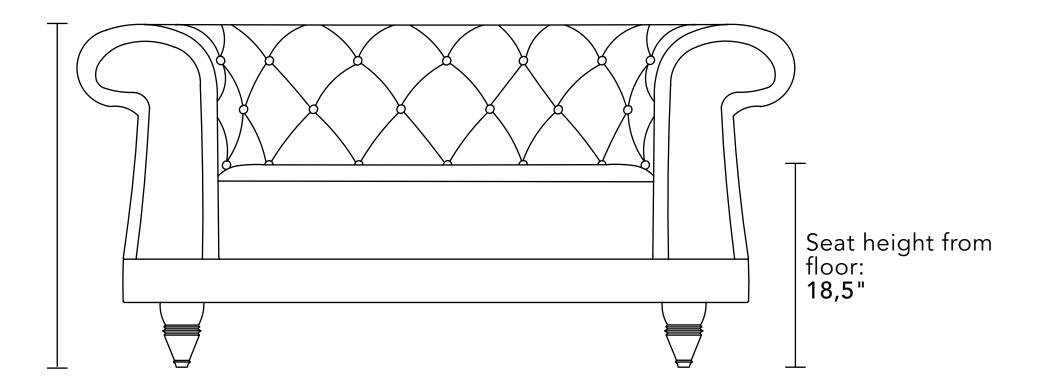
VALENTINO SOFA

GENERAL MEASUREMENTS

As it is a handcrafted product, variations in the provided measurements may occur. Bell'Arte reserves the right to make modifications to the product without prior notice.



Module height: 30,3"

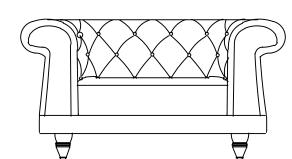


Seat depth	22,8"
Arm height from seat	18,5"
Arm height from seat	11,8"
Arm height from floor	30,3"
Leg height	7,5"
Arm width	14,2"

VALENTINO SOFA

AVAILABLE MODULATIONS

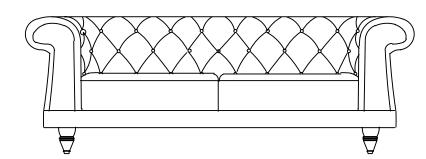
As it is a handcrafted product, variations in the provided measurements may occur. Bell'Arte reserves the right to make modifications to the product without prior notice.



Module – 2 Arms

1 seat of 29.5" + 2 arms of 14.2" = 57.9"

1 seat of 35,4" + 2 arms of 14,2" = 63,8"



Module – 2 Arms

2 seats of 29.5" + 2 arms of 14.2" = 87.4"

2 seats of 35,4" + 2 arms of 14,2" = 99,2"

2 seats of 41,3" + 2 arms of 14,2" = 111,0"

2 seats of 47,2" + 2 arms of 14,2" = 122,8"

VALENTINO SOFA

TECHNICAL INFORMATION

Structure

Certified reforested wood (Eucalyptus Grandis and OSB panels), kiln-dried with controlled humidity.

Structure Assembly
Galvanized staples and special adhesive are used at the wood joints to keep the structure firm and durable.

Foam

Foams certified to ISO 9001, produced without CFC.

Comfort System
Braided elastic straps.

Seats

Espuma [densidade 28 kg/m³] e espuma Soft [densidade 26 kg/m³] revestida com manta de fibra de poliéster.

Backrests Loose – Soft foam [density 20 kg/m³], upholstered with polyester fiber batting.

Foam [density 40 kg/m³], upholstered with polyester fiber bat-

Legs Wood – [7,5"] height.

Removable Parts

Arms, seats, backrests, and legs.





