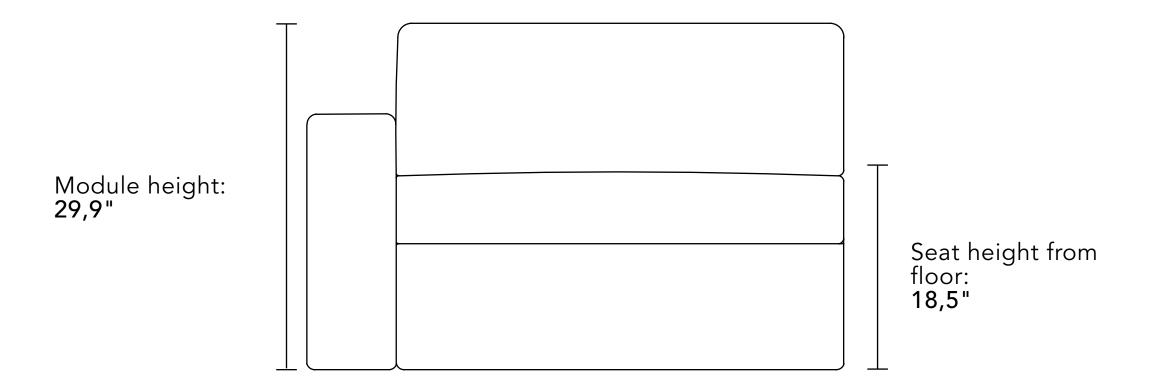




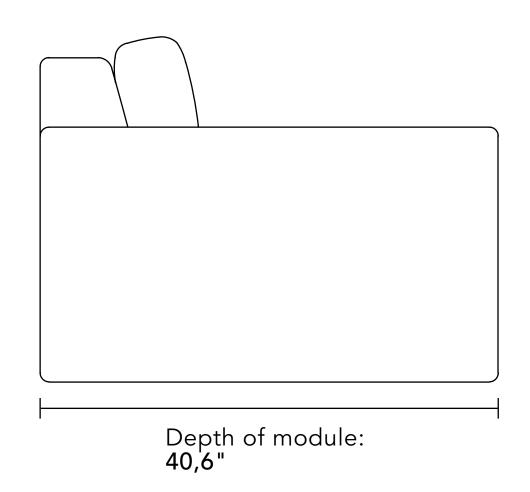
Mir by Studio Bell'Arte – The simplicity of its carefully proportioned geometry allows this model to integrate effortlessly and unobtrusively into any setting. Its one-of-a-kind ergonomics and comfort stem from a meticulous blend of foams, fibers, and multiple comfort systems found only in an authentic Bell'Arte sofa. With a wide range of modular options, Mir lets you create countless configurations for modern and contemporary living spaces.

GENERAL MEASUREMENTS

As it is a handcrafted product, variations in the provided measurements may occur. Bell'Arte reserves the right to make modifications to the product without prior notice.



Seat depth	29,9"
Arm height from seat	5,1"
Arm height from floor	23,6"
Leg height	1,2"
Arm width	7,9"/9,8"



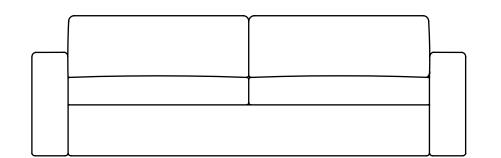
Optional features:

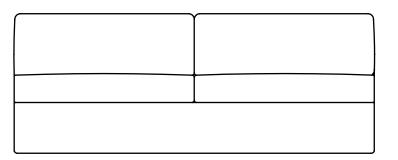




AVAILABLE MODULATIONS

As it is a handcrafted product, variations in the provided measurements may occur. Bell'Arte reserves the right to make modifications to the product without prior notice.







Module	– 2	arms

2 seats of 31,5" + 2 arms of 7,9" = 78,7"
2 seats of 35,4" + 2 arms of 7,9" = 86,6"
2 seats of 39,4" + 2 arms of 7,9" = 94,5"
2 seats of 43,3" + 2 arms of 7,9" = 102,4"
2 seats of 47,2" + 2 arms of 7,9" = 110,2"

		ı
Modu	ıle – 1	arm

2 seats of 31,5" + 1 arm of $7,9$ " = $70,9$ "
2 seats of 35,4" + 1 arm of 7,9" = 78,7"
2 seats of 39,4" + 1 arm of 7,9" = 86,6"
2 seats of 43,3" + 1 arm of 7,9" = 94,5"
2 seats of 47,2" + 1 arm of 7,9" = 102,4"

Module – Armless with 2 seats

2 seats of 31,5" = 63,0"
2 seats of 35,4" = 70,9"
2 seats of 39,4" = 78,7"
2 seats of 43,3" = 86,6"
2 seats of 47.2" = 94.5"

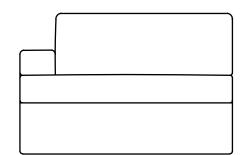
Module – 1 arm

1 seat of 31,5" + 1 arm of 7,9" = 39,4"
1 seat of 35,4" + 1 arm of 7,9" = 43,3"
1 seat of 39,4" + 1 arm of 7,9" = 47,2"
1 seat of 43,3" + 1 arm of 7,9" = 51,2"
1 seat of 47,2" + 1 arm of 7,9" = 55,1"

Module – Armless
1 seat of 31,5"
1 seat of 35,4"
1 seat of 39,4"

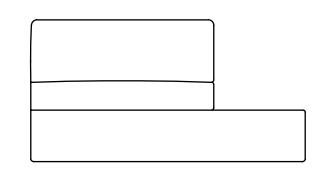
1 seat of 47,2"

1 seat of 43,3"



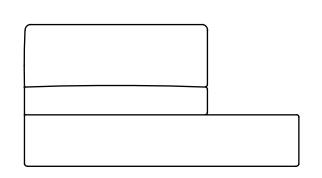
Module – 1 arm

1 seat of 39,4" + 1 arm of 7,9" = 47,2"
1 seat of 43,3" + 1 arm of 7,9" = 51,2"
1 seat of 47,2" + 1 arm of 7,9" = 55,1"



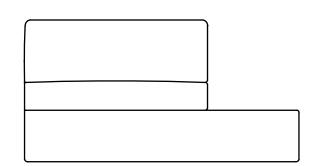
Module – Armless with inset

1 seat of 31,5" with inset 19,/" = 51,2	"
1 seat of 35,4" with inset 19,7" = 55,1	II
1 seat of 39,4" with inset 19,7" = 59,1	11
1 seat of 43,3" with inset 19,7" = 63,0	II
1 seat of 47,2" with inset 19,7" = 66,9	П



Module – Armless with inset and puff

1 seat of 31,5" v	with inset 19,7" and puff of 15,7" = 66,9"
1 seat of 35,4" v	vith inset 19,7" and puff of 15,7" = 70,9"
1 seat of 39,4" v	vith inset 19,7" and puff of 15,7" = 74,8"
1 seat of 43,3" v	vith inset 19,7" and puff of 15,7" = 78,7"
1 seat of 47,2" v	vith inset 19,7" and puff of 15,7" = 82,7"

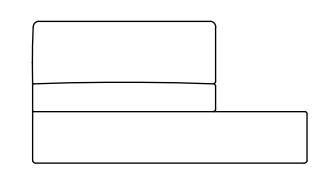


Module - Armless + inset with marble

1 seat of 31,5" with inset 19,7" = 51,2"
1 seat of 35,4" with inset 19,7" = 55,1"
1 seat of 39,4" with inset 19,7" = 59,1"
1 seat of 43,3" with inset 19,7" = 63,0"
1 seat of 47,2" with inset 19,7" = 66,9"

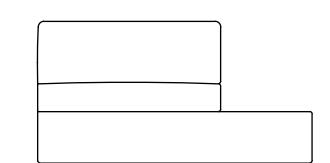
AVAILABLE MODULATIONS

As it is a handcrafted product, variations in the provided measurements may occur. Bell'Arte reserves the right to make modifications to the product without prior notice.



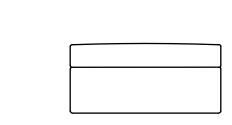
Module – Armless with puff and marble inset

1	seat of	31,5"	with	inset	19,7"	and	puff of	15,7"	=	66,9"
1	seat of	35,4"	with	inset	19,7"	and	puff of	15,7"	=	70,9"
1	seat of	39,4"	with	inset	19,7"	and	puff of	15,7"	=	74,8"
1	seat of	43,3"	with	inset	19,7"	and	puff of	15,7"	=	78,7"
1	seat of	47,2"	with	inset	19,7"	and	puff of	15,7"	=	82,7"



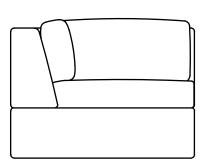
Module – Armless with Puff

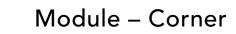
1 seat of 31,5" with puff of 15,7" = 47,2"
1 seat of 35,4" with puff of 15,7" = 51,2"
1 seat of 39,4" with puff of 15,7" = 55,1"
1 seat of 43,3" with puff of 15,7" = 59,1"
1 seat of 47,2" with puff of 15,7" = 63,0"



Module – Puff

Width 31,5" × Depth 40,2" × Height 18,5"
Width 35,4" × Depth 40,2" × Height 18,5"
Width 39,4" × Depth 40,2" × Height 18,5"
Width 43,3" × Depth 40,2" × Height 18,5"
Width 17 2" x Depth 10 2" x Height 18 5"





Width 40,2" × Depth 40,2" × Height 30,3"



Module – Puff

Width 18,5" × Depth 38,2" × Height 5,9"

TECHNICAL INFORMATION

Structure

Certified reforested wood (Eucalyptus Grandis and OSB panels), kiln-dried with controlled humidity.

Structure assembly
Galvanized staples and special adhesive are used at the wood joints to keep the structure firm and durable.

Foam

Foams certified to ISO 9001, produced without CFC.

Comfort system
Braided elastic straps with high-carbon helicoidal springs.

Seats

Loose – Soft foam [density 26 kg/m³] and Soft foam [density 35 kg/m³] upholstered with polyester fiber batting.

Backrests

Fixed – Soft foam [density 26 kg/m³] upholstered with polyester fiber batting.

Loose – Hiper Flex foam [density 26 kg/m³] and Soft foam [density 20 kg/m³] upholstered with polyester fiber batting.

Arms

Fixed – foam [density 28 kg/m³] upholstered with polyester fiber batting.

Legs Wood – [1,2"] height.

Removable parts
Backrests, seats, arms and legs.



