

PEER FUNDRAISERS NONPROFIT & FUNDRAISER EXPERIENCE

- Why is Peer to Peer (P2P) Important?
- Who are my supporters?
- Expand Your Impact! P2P Fundraisers for Supporters
 - Creating a P2P Fundraiser
 - Fundraiser Management
 - Viewing Donations
- Additional Resources

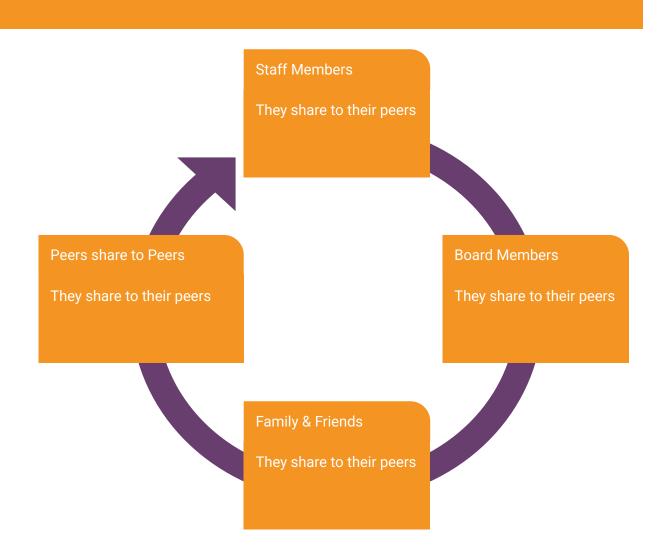
WHY IS PEER FUNDRAISING IMPORTANT?

- P2P Fundraisers enable Nonprofit organizations and Fundraisers, who are their biggest supporters, to collect online donations by sharing their Fundraiser via social media and email.
- P2P Fundraisers can be created, managed, and edited via the Fundraiser/Donor profile right on the same Neon One platform.
 - Head to the Login screen!



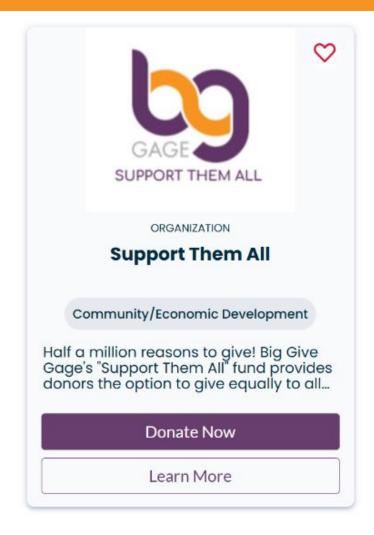
WHO ARE MY SUPPORTERS?

- Your organization
 - Encourage your staff to promote a specific need (new program, capital campaign, etc..)
 - Create a competition between Board Members so they reach out to their networks for support
- Peers, Friends, Family
 - Allow your biggest fans and supporters to raise funds on your behalf




EXPAND YOUR IMPACT | CHOOSE AN ORGANIZATION TO SUPPORT

- Access the public givehastingsday.org website.
 - Search for one of your favorite Nonprofits or browse the entire list of all participating Nonprofits
 - Select an organization to support by clicking the logo or Learn More



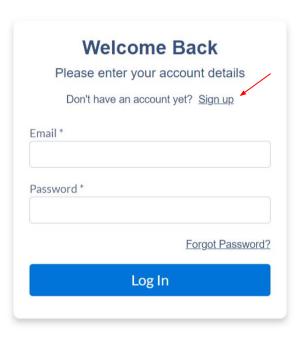
PEER FUNDRAISER EXPERIENCE | CREATE YOUR FUNDRAISER

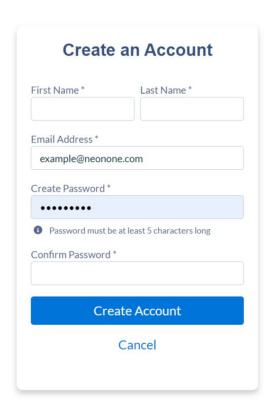
- Click Create a Fundraiser
- You will be redirected to login or create an account before you build & publish your page



CREATE A FUNDRAISER | LOGIN OR CREATE AN ACCOUNT

- Have an account?
 - Login or reset your password.
- Otherwise, Sign Up to publish your fundraiser!

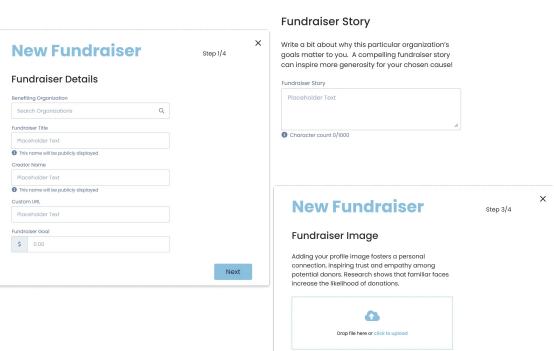




CREATE A FUNDRAISER | FUNDRAISER MANAGEMENT

Create a Fundraiser in 5 steps!

- Complete your Fundraiser details: title, your name, custom URL, and goal.
- 2. Tell us your Fundraiser story! Why does this organization matter to you and why should people give?
- 3. Set a personalized Fundraiser image
- 4. Review and Publish! Preview your profile before you push it live.
 Please note, once published, it can take up to 2 hours to appear live.
- 5. Share!




Back

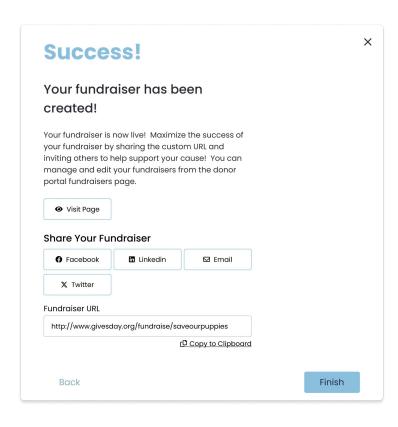
New Fundraiser

Step 2/4

Next



SHAREYOUR FUNDRAISER!

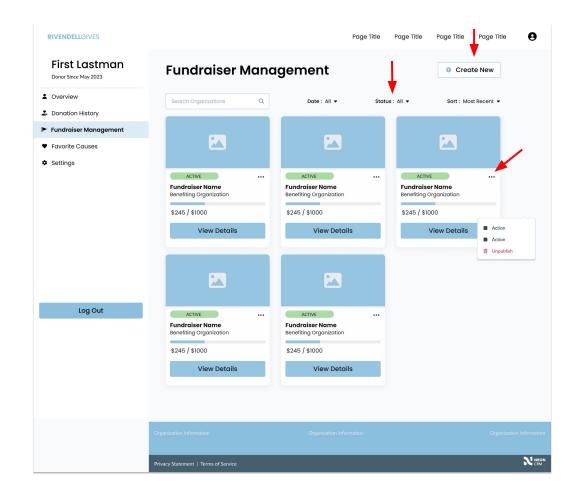


Fundraisers are only successful when they are shared!

Copy and paste your URL into emails and social media posts to encourage friends, family and colleagues to donate!

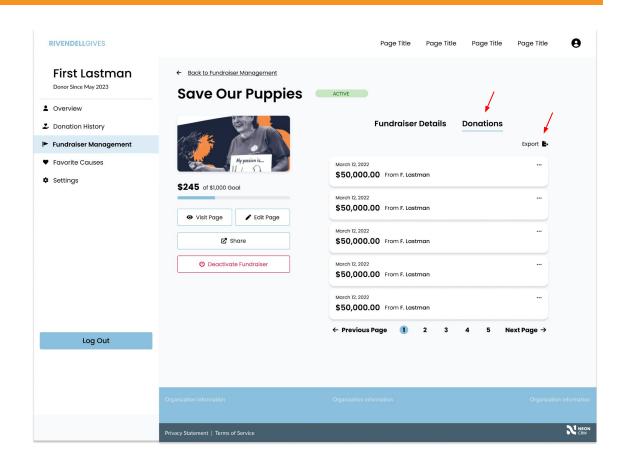
CREATE A FUNDRAISER | FUNDRAISER MANAGEMENT

- Click the Fundraiser Management tab to Create New, filter by organization or status, or even copy and duplicate old expired pages.
- Tell us your Fundraiser story!
- Click 'Save Fundraiser' when you are ready to publish. Please note it can take up to 2 hours to appear live.



FUNDRAISER MANAGEMENT | VIEW DONATIONS

- Clicking on the Donations tab to see the donations made to your Fundraiser.
- You can export this list as an Excel spreadsheet for easy reporting and sharing.



Questions?

Reach out via the blue support button in the bottom right corner of the giving site.